80 & COWBOYS



-FINGERTIP INFORMATION-

OFFICE ADDRESS — 6116 North Central Expressway • Dallas, Texas 75206
OFFICE TELEPHONE — 214/369-8000
HOME FIELD — Texas Stadium (Capacity: 65,101)
COLORS — Royal Blue, Metallic Blue and White

TICKET INFORMATION

Reserved Seats - \$12.00 and \$8.00

COWBOYS TICKET OUTLETS

DALLAS — COWBOYS TICKET OFFICE, 6116 N. Central Expressway. FORT WORTH — CENTRAL TICKET AGENCY.

INDEX

IINL)EX
Attendance Records 113 Big Days/Playoffs 124 Big Days/Regular Season 114 Cheerleaders 138 Coaches 4-12 Cowboys Band 139 Directory 2 Draft List (1961-80) 76-79 Halftime Activities 139 Highlight Film 118 Historical Highlights 131-135 Honors 75 How Cowboys Were Built 80	Post Season, 1980 144 Schedule, 1980 Back Cover Standings, 1979 144 Opponents, 1980 82-89 Players Biographies, Rookies 66-69 Biographies, Veterans 14-65 Roster, All-Time 70-71 Roster, All-Time College 76 Roster, 1980 Centerspread Pre-Season Results, All-Time 129 Radio 140 Records/Playoff 120-124
How Cowboys Were Built 80 Last Time 115 Largest Margin of Defeat/Victory 118 Longest Plays/Playoffs 124 Longest Plays/Regular Season 116 Management 3	Records/Playoff 120-124 Records/Regular Season 107-113 Results, All-Time 126-130 Results (1979 Game by Game) 90-96 Road Itinerary 141
Miscellaneous Records, Playoffs 120 Miscellaneous Records, Season 117 NFC Playoff 98 NFL Data Post Season, 1933-1979 136	Schedule, 1980 102 Season Records, Individual 102 Statistical Leaders, All-Time 100-101 Statistical Leaders, by Years 103-106 Statistics, 1979 97

TELEPHONE NUMBERS -

Atlanta(404) 588-1111	Houston(713) 797-9111	Oakland(415) 562-5900
Baltimore(301) 356-9600	Kansas City (816) 924-9300	Philadelphia (215) 463-2500
Buffalo(716) 648-1800	Los Angeles (213) 585-5400	Pittsburgh .(412) 323-1200
Chicago (312) 663-5100	Miami (305) 379-1851	St. Louis (314) 421-0777
Cincinnati (513) 621-3550	Minnesota . (612) 920-4805	San Diego . (714) 280-2111
Cleveland(216) 696-5555	New England (617) 543-7911	San Fran (415) 365-3420
Denver(303) 623-8778	New Orleans (504) 524-1421	Seattle (206) 827-9777
Detroit(313) 335-4131	N.Y. Giants (201) 935-8111	Tampa Bay (813) 870-2700
Green Bay .(414) 494-2351	N.Y. Jets(212) 421-6600	Washington (703) 471-9100



1980 Schedule

	PRE-SEASON GAMES	LOCAL	DALLAS
DATE	OPPONENT	TIME	TIME
SAT., AUG. 9	GREEN BAY PACKERS	. 8:00 p.m.	
Sat., Aug. 16	at Los Angeles Rams	. 7:00 p.m.	9:00 p.m.
SAT., AUG. 23	HOUSTON OILERS	. 8:00 p.m.	•
SAT., AUG. 30	PITTSBURGH STEELERS	. 8:00 p.m.	
	DECLUAR CEASON CANES	·	
DATE	REGULAR SEASON GAMES	LOCAL	DALLAS
DATE	OPPONENT	TIME	TIME
Mon., Sept. 8	at Washington Redskins	. 9:00 p.m.	8:00 p.m.
Sun., Sept. 14	at Denver Broncos	. 2:00 p.m.	3:00 p.m.
SUN., SEPT. 21	TAMPA BAY BUCCANEERS		-
Sun., Sept. 28	Green Bay Packers at Milwaukee	. 1:00 p.m.	
SUN., OCT. 5	NEW YORK GIANTS	. 3:00 p.m.	
SUN., OCT. 12	SAN FRANCISCO 49ers	. 1:00 p.m.	
Sun., Oct. 19	at Philadelphia Eagles	. 1:00 p.m.	12 noon
SUN., OCT. 26	SAN DIEGO CHARGERS	. 8:00 p.m.	
Sun., Nov. 2	at St. Louis Cardinals		
Sun., Nov. 9	at New York Giants		12 noon
SUN., NOV. 16	ST. LOUIS CARDINALS	. 1:00 p.m.	
SUN., NOV. 23	WASHINGTON REDSKINS	. 3:00 p.m.	
THURS., NOV. 27		. 3:00 p.m.	
Sun., Dec. 7	at Oakland Raiders		3:00 p.m.
Mon., Dec. 15	at Los Angeles Rams	. 6:00 p.m.	8:00 p.m.
SUN., DEC. 21	PHILADELPHIA EAGLES	. 3:00 p.m.	F
		F	

1980 Training Camp Data

LOCATION:

California Lutheran College Conejo Hall 3270 Campus Drive South Thousand Oaks, California 91360

DATES:

July 13 through August 22 After August 22, back home in Dallas

REPORTING DATES:

Rookies report on Sun., July 13 Veterans report on Thurs., July 24

PHONE NUMBERS:

Tex Schramm805/492-9605	
Gil Brandt805/492-9576	
Joe Bailey805/492-9590	
Dan Werner805/492-9526	
Doug Todd805/492-9684	
School Switchboard 805/492-2411	
Telecopier Line 805/492-8018	
TWX Line910/336-1104	

Note to Media: The "Dial-a-Cowboy" number is 214/369-4081. Dial that number any time of the day or night for a taped interview with a Dallas player or coach.





COWBOYS CLUB DIRECTORY

(Home Phone Numbers in Parentheses)

CLINT W. MURCHISON, JR Chairman of the Board
TEXAS E. SCHRAMM (363-6665) President and General Manager
GIL BRANDT (369-6689) Personnel Development (Vice President)
DON WILSON (255-1722)Treasurer (Vice President)
JOE BAILEY (352-5619)
DAN WERNER (369-8872) Administrative Assistant
DOUG TODD (231-4766)
GREG AIELLO (696-6286) Assistant Public Relations Director
KAY LANG Ticket Manager
JERRY ANGELO, BOB GRIFFIN, RED HICKEY, RON HILL,
DEED TOURISON TOE TONIES OFFICE TARGUETA
REED JOHNSON, JOE JONES, CHARLIE MACKEY,
JOHN WOOTEN, WALT YOWARSKY Scouts
JOHN WOOTEN, WALT YOWARSKY Scouts
JOHN WOOTEN, WALT YOWARSKY Scouts DON COCHREN Trainer
JOHN WOOTEN, WALT YOWARSKY Scouts DON COCHREN Trainer KEN LOCKER Assistant Trainer
JOHN WOOTEN, WALT YOWARSKY DON COCHREN KEN LOCKER WILLIAM T. "BUCK" BUCHANAN Scouts Trainer Equipment Manager
JOHN WOOTEN, WALT YOWARSKY DON COCHREN KEN LOCKER WILLIAM T. "BUCK" BUCHANAN BOB FRIEDMAN Director of Photography
JOHN WOOTEN, WALT YOWARSKY DON COCHREN KEN LOCKER WILLIAM T. "BUCK" BUCHANAN BOB FRIEDMAN Director of Photography DR. MARVIN P. KNIGHT Scouts Capture Character Charac
JOHN WOOTEN, WALT YOWARSKY DON COCHREN KEN LOCKER MILLIAM T. "BUCK" BUCHANAN BOB FRIEDMAN Director of Photography DR. MARVIN P. KNIGHT DR. JAMES PAT EVANS Scouts Trainer Trainer Manager Director of Photography Team Physician

COACHING STAFF

Head Coach: TOM LANDRY (20 Seasons, Won 172, Lost 104, Tied 6). Assistant Coaches: JIM MYERS (Assistant Head Coach), ERMAL ALLEN (Special Assistant), MIKE DITKA, AL LAVAN, DAN REEVES, GENE STALLINGS, ERNIE STAUTNER, JERRY TUBBS, BOB WARD

THE MANAGEMENT







MURCHISON

SCHRAMM

BRANDT

To many close observers, the Dallas Cowboys' consistency on the football field has been a reflection of the club's stability in the front office.

The Cowboys embarked on their third decade and 21st season in 1980 with the same front office lineup and head coach that started with the team in 1960 — Chairman of the Board Clint W. Murchison Jr., President and General Manager Tex Schramm, Vice President for Personnel Development Gil Brandt and Coach Tom Landry.

The Cowboys' management has steered the club through 14 straight winning seasons, 13 trips to the playoffs, five Super Bowl

appearances and two world championships.

Schramm oversees the day-to-day operation of the team. In 1966 he was named president of the Cowboys, but also has retained his

position as general manager.

A journalism graduate of the University of Texas, Schramm joined the Los Angeles Rams as publicity director in 1947 after two years as a sports writer and sports editor of the Austin American-Statesman. In a 10-year career with the Rams he rose from publicity director, to assistant to the president, to general manager.


Schramm left the Rams in 1957 to join CBS as assistant director of sports. He put together the first network telecast of the Olympics, but following those Winter Games of 1960 in Squaw Valley, Calif., Schramm returned to pro football when he was hired by Clint Murchison

to run the new Dallas NFL franchise.

In the spring of 1977 Schramm received an honorary degree (Doctor of Humane Letters) from California Lutheran College. At the end of that season, after the Cowboys won the Super Bowl, Schramm was named NFL Executive of the Year by the Sporting News and in 1978 he received the Bert Bell Award for outstanding executive leadership in the NFL.

Brandt directs the Cowboys' scouting operation and supervises the signing of all players. A native of Milwaukee and graduate of the University of Wisconsin, Brandt was a baby photographer and partime scout for the Rams under Schramm when his flair for discovering talent led to his being hired by the Cowboys.

THE COACH



People forever are seeking clues to the "real" Tom Landry. For 20 years football fans have seen him pacing the sidelines, fiercely concentrating, face expressionless, and they want to know what lies beneath the stoic facade of this fabulously successful coach. They want to know

what moves the man under the snap-brim felt hat.

"The biggest misconception about me is that I'm unemotional," Landry says. "I'm not a cheerleader, but I do feel the excitement. You see, concentration is the most important part of my job on the football field. If you're going to do something constructive in a game from a coaching standpoint, you must be completely engrossed in what's going on, not in the emotions of the game. Leadership is a matter of having people look at you and gain confidence, seeing how you react. If you're in control, they're in control."

Being in control of a situation is something you can count on from Tom Landry.

Starting as a rookie head coach with an expansion team in 1960. Landry and the Cowboys suffered through five straight losing seasons before finishing 7-7 in 1965. The club's record through the first six vears was a dismal 25-53-4.

But Landry believed in his system and the Cowboys believed in

Landry. They turned out to be beliefs well taken.

Beginning with a 10-3-1 mark in 1966, the Cowboys' ledger reads 147-51-2, including the NFL's best record of the 1970s (105-39-0, 119-46-0 including playoffs). Since 1966 Landry has guided the Cowboys through 14 straight winning seasons, including 13 trips to the playoffs, 11 division championships and a record five Super Bowl appearances. The Cowboys won world championships in Super Bowls VI and XII.

The dean of NFL coaches in his 21st season, Landry ranked fourth on the list of the league's all-time winningest coaches with a 172-104-6 regular-season record after the '79 season. He trailed only George Halas (320 victories), Curly Lambeau (231) and Don Shula (175 prior to

1980).

After winning the NFC championship in 1975, '77 and '78 to appear in Super Bowls X, XII and XIII, the Cowboys last year won the NFC Eastern Division for the fourth straight season with an 11-5 record, but were upset by Los Angeles in the first round of the playoffs. Yet Landry quickly forgot the defeat and eagerly began his third decade as Cowboys head coach.

"I love the challenge of rebuilding more than anything else," he says. "It would have been nice to win the Super Bowl again because that would have capped nearly a decade of great football for us. It just

means we'll have to work that much harder next year."

Recognized as one of football's great technical innovators, Landry also has become an inspirational leader for many because of his prin-

ciples and achievements.

"I regret my true feelings about Tom Landry never became a matter of public record," says Bob Lilly, the former All-Pro defensive tackle who in 1980 became the first Cowboys-only player to be elected to the Pro Football Hall of Fame. "But he's one of the finest men I've ever come in contact with and I can honestly say he's had more of a positive influence on my life than anybody."

And from Charlie Waters, a 10-year Cowboys veteran: "No matter what happens, he's always in control. You don't know how much that

means to us. You're just glad he's on your side."

* * *

Tom was born in Mission, Texas, on Sept. 11, 1924. He was an All-Regional fullback at Mission High School before enrolling at the University of Texas. Following one semester, he joined the Air Corps and flew 30 B-17 missions with the Eighth Air Force in World War II.

In November 1945 he was discharged as a First Lieutenant and returned to Texas where he became a star fullback and defensive back, earning All-Southwest Conference honors as a junior and co-captaining the Longhorns as a senior. With Landry's help, Texas beat Alabama in the 1948 Sugar Bowl and Georgia in the 1949 Orange Bowl.

Landry played for the New York Yankees of the All-America Conference in 1949 before joining the NFL's New York Giants the next year. He was a mainstay in the Giants' defensive backfield through 1955, the last two years as a player-coach. He earned All-Pro honors in 1954.

Retiring as a player following the 1955 season, Tom was the Giants' defensive coach through 1959. Giants head coach Jim Lee Howell called him "the best defensive coach in the business."

Coach Landry and wife Alicia, whom he met at Texas, have three children — Tom, Jr., an attorney and oilman; Kitty and Lisa. Lisa pre-

sented Tom with his first grandchild — Ryan Edward Phillips — on June 26, 1980.

Tom devotes much of his spare time to the Fellowship of Christian Athletes and serves on the Board of Trustees of the National FCA. He received the 1980 Vince Lombardi Dedication Award from the Wisconsin Chapter of the Pro Football Writers Association. Also in 1980, California Lutheran College, site of the Cowboys' training camp, established the Landry Medal, to be awarded annually to a person who has distinguished himself in his chosen profession and serves as an inspiration to American youth.

Landry, who earned a degree in business at Texas and one in industrial engineering from the University of Houston, holds honorary degrees from California Lutheran College (Doctor of Humane Letters), John Brown University (Doctor of Humanities), Southwest Baptist College (Doctor of Laws) and Indiana Central University (Doctor of Laws).

In 1978 he was inducted into the Texas Sports Hall of Fame.

	TH	E LAND	RY YEARS			
YEAR 1960 1961 1962 1963 1964 1965 •1966 •1967 •1968 •1969	 9 5 12 2 11 2	T11101010010010	YEAR *1971 *1972 *1973 *1974 *1975 *1976 *1977 *1978 *1979 *107ALS	10 8 10 11 12 12	L 344466432455104	T 0 0 0 0 0 0 0 0 0 0 0 0 0 0 0 0 0 0 0

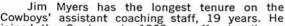
*Qualified for Playoffs (Won Super Bowl VI on Jan. 16, 1972; won Super Bowl XII on Jan. 15, 1978).

	NFL'S TOP 10 WINNINGEST COAC	HES		
CO	ACH, TEAMS	W	L	T
1.	GEORGE HALAS (40 years)	320	148	30
2.	Chicago Bears ('20-'29, '33-'42, '46-'55, '58-'67) CURLY LAMBEAU (33 years) Green Bay ('21-'49), Chi. Cards ('50-'51), Wash. ('52-'53)	231	133	23
3.	*DON SHULA (17 years)	175	62	5
	Baltimore ('63-'69), Miami ('70-'79) *TOM LANDRY (20 years)		104	6
5.	Dallas Cowboys ('60-'79) PAUL BROWN (21 years)	166	100	6
6.	STEVE OWEN (23 years)	151	100	17
	New York Giants ('31-'53) HANK STRAM (17 years) Dallas Texans (60-'62), Kansas City ('63-'74),		97	10
8.	New Orleans ('76-'77) WEEB EWBANK (20 years) Baltimore ('54-'62), New York Jets ('63-'73)	130	129	7
9.	BUD GRANT (13 years)	122	59	5
10.	Minnesota ('67-'79) SID GILLMAN (18 years) Los Angeles ('55-'59), San Diego ('60-'69), Houston ('73-'74)	122	99	7

^{*}Active in 1980.

THE COACHING STAFF

Jim Myers Assistant Head Coach . Offensive Line



Cowboys' assistant coaching staff, 19 years. He joined the Cowboys in 1962 as offensive line coach following head

coaching jobs at Iowa State and Texas A&M.

Jim has continued to handle the offensive line since Tom Landry turned over some of his responsibilities to his long-time aide three years ago, naming Myers to the newly created position of assistant head coach. Under his guidance, the Cowboys have produced All-Pro linemen such as Ralph Neely, John Niland, Rayfield Wright and Blaine Nye. Last year tackle Pat Donovan and guard Herbert Scott were named to the Pro Bowl.

A native of Madison, W. Va. (11/12/21), Myers was an outstanding lineman at the University of Tennessee in 1941-42 and at Duke in the

Marine Corps V-12 program in 1943.

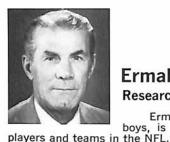
Before becoming a head coach, Myers served as an assistant at Wofford College, Vanderbilt and UCLA. In 1978 he received the Distinguished American Award from the East Tennessee Chapter of the National Football Foundation and Hall of Fame.

Jim serves on the Board of Directors of the Dallas chapters of the Boys Club of America, Fellowship of Christian Athletes and Southwest

Allied Youth.

Jim and wife Carolyn have three daughters - Susan, Kathy and Carol — and seven grandchildren.





Ermal Allen Research and Development

Ermal Allen, in his 19th season with the Cowboys, is in charge of studying and evaluating all

A quarterback at the University of Kentucky from 1939-41 and a member of the Fort Benning and Army All-Star teams during World War II, Allen played one season at defensive back with the Cleveland Browns in the All-America Conference in 1947.

Returning to Kentucky in 1948, Ermal was an assistant coach for 14 years under Paul "Bear" Bryant ('48-'53) and Blanton Collier ('54-'61)

Ermal, who was born Christmas Day, 1920, is a scratch golfer who twice won the Kentucky Amateur championship, beating Bobby Nichols in 1955 and Frank Beard in '58.

Ermal and wife Allie have three children — Ken, Ann and Amy — and six grandchildren.



Mike Ditka Special Teams • Tight Ends

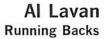
Following a career in which he became recognized as the prototype of an NFL tight end,

Mike Ditka joined the Cowboys coaching staff in 1973. In addition to handling the special teams, he has coached Pro Bowl performers at each receiver position — wide receivers Drew Pearson and Tony Hill plus tight end Billy Joe DuPree.

A four-time All-Pro tight end with the Chicago Bears, Ditka played his last four years with the Cowboys, including appearances in Super Bowls V and VI. Mike scored the final touchdown in Super Bowl VI, the Cowboys' first world championship, on a pass from Roger Staubach.

A native of Aliquippa, Pa. (10/18/39), Mike was a consensus All-America at the University of Pittsburgh and the Bears' No. 1 draft choice in 1961. In his 12-year NFL career, Ditka caught 427 passes for 5,913 yards and 43 touchdowns. He also played for the Philadelphia Eagles.

Mike has four children — Michael, Mark, Megan and Matt. His wife's name is Diana.





The newest member of the Cowboys staff is Al Lavan, who joined the club in March after eight years of assistant coaching experience in the college and pro ranks.

Lavan coached running backs at Stanford last season after two years at Georgia Tech in which he handled receivers in '77 and running backs in '78. He directed defensive backs and special teams for the Atlanta Falcons in '75 and '76. Lavan also coached at Iowa State in '74, Louisville in '73 and Colorado State in '72.

A native of Pierce, Fla. (9/13/46), Lavan was a defensive back and place kicker at Colorado State and was drafted in the eighth round by Philadelphia in 1968. He played defensive back for the Eagles in '68, then for Atlanta in '69 and '70.

Al and wife Bessie have three children — Travis, Douglas and Maeleeke.

Dan Reeves Offensive Coordinator • Quarterbacks • Wide Receivers



Under the direction of Dan Reeves, the Cowboys have fielded one of the NFL's top offensive teams the past three seasons.

After two years as a player-coach, Dan became the club's offensive backfield coach in 1972. He spent the '73 season in private business before rejoining the Cowboys staff in '74. He added the duties of offensive coordinator in '77.

A running back for eight seasons (1965-72) with Dallas, Reeves finished his career as the Cowboys' fifth all-time leading rusher despite a series of knee injuries. He rushed for 1,990 yards and 25 touchdowns and caught 129 passes for 1,693 yards and 17 touchdowns.

A quarterback at the University of South Carolina, Reeves was a feared option passing halfback as a pro. He was inducted into the University of South Carolina's Hall of Fame three years ago.

A native of Americus, Ga. (1/19/44), Reeves signed with the Cowboys as a free agent in 1965.

Dan and wife Pam have three children — Dana, Lee and Laura.



Gene Stallings Defensive Backfield

Gene Stallings joined Tom Landry's staff in 1972 after seven years (1965-71) as head coach

at his alma mater, Texas A&M.

Stallings has presided over the development of two All-Pro safeties — Cliff Harris and Charlie Waters — and in Randy Hughes he may have

his third.

Gene was an All-Southwest Conference offensive end at A&M under Bear Bryant and was a tri-captain on Bryant's unbeaten 1956 Aggie team. Stallings served one year as a student-assistant coach at A&M before moving with Bryant to Alabama as an assistant. He remained there until returning to A&M as head coach in 1965.

The Paris, Texas, native (3/2/35) is an exceptional public speaker who stays very busy in that capacity, mainly during the off-season.

Gene and wife Ruth Ann have five children — Anna Lee, Laurie, John Mark, Jacklyn and Martha Kate.



Ernie Stautner Defensive Coordinator • Defensive Line

The Cowboys' famed "Doomsday Defense" began to emerge shortly after the arrival of Ernie

Stautner as defensive line coach in 1966. Ernie also helped fashion "Doomsday II," which carried Dallas to its second Super Bowl title in 1977.

Under Hall of Famer Stautner, the Cowboys have produced four All-Pro defensive linemen — Bob Lilly, George Andrie, Harvey Martin

and Randy White.

Ernie was an All-Pro defensive end and tackle himself for the Pittsburgh Steelers where he played for 15 years (1951-65) despite being relatively small at 6-0, 235 pounds. A veteran of nine Pro Bowls, he was elected to the Pro Football Hall of Fame in 1969, his first year of eligibility.

Ernie was born in Cham, Bavaria (4/20/27) but grew up in Albany, N.Y. Following a World War II Marine Corps hitch (1943-46), he enrolled at Boston College where he developed into a star two-way

lineman.

Ernie's wife is Pat and he has three children — Joe, Terri and Carol.

Jerry Tubbs Linebackers

In the 1960 expansion draft the Cowboys chose a linebacker from the San Francisco 49ers

named Jerry Tubbs. Jerry played middle linebacker for eight years in Dallas before joining the coaching staff in 1968. He is the only original

Cowboys player still with the organization.

Jerry helped develop his replacement at middle linebacker, Lee Roy Jordan, one of four Pro Bowl stars to play under Tubbs. The others are Chuck Howley, Thomas Henderson and, most recently, Bob Breunig in 1979.

Born in Breckenridge, Texas (1/23/35), Jerry was an All-America center-linebacker for Bud Wilkinson's unbeaten Oklahoma teams from 1954-56. Tubbs received the Walter Camp Award as the nation's outstanding player in '56. He was drafted No. 1 by the Chicago Cardinals in 1957 and also played for the 49ers before coming to Dallas.

Jerry and wife Marlene have two children — Alan and Kayla.

Bob Ward Conditioning

Bob Ward has Cowboys players enthusiastic-

ally participating in his conditioning programs, which include running, weight lifting, flexibility training and diet. He directs the Cowboys' voluntary off-season program, working with computer printouts to devise individual programs for each player.

Bob was track coach for 11 years at Fullerton College in California before joining the Cowboys in 1975.

A graduate of Whitworth College in Spokane, Wash., Ward received his master's in physical education from the University of Washington and his doctorate from Indiana University. He also has been trained extensively in the martial arts.

Bob, a native of Huntington Park, Calif. (7/4/33), and wife Joyce have two children — Shannon and Erin.





BUCHANAN

COCHREN AND LOCKER

DON COCHREN. Trainer

Don Cochren came to the Cowboys in 1965 after experience in

college, military and Canadian Football League training.

A graduate of Purdue, Cochren earned his physical therapy certificate at Pennsylvania. He was trainer at Case Institute (now Case-Western Reserve) in Cleveland for two years, with the Toronto Argonauts of the CFL for four years and spent a year at the University of New Hampshire before coming to Dallas. He also served as a physical therapy officer in the Air Force for two years.

Cochren was one of 28 trainers selected from colleges and professional ranks to serve the United States team at the 1980 Winter

Olympics in Lake Placid, N.Y.

Don, a native of Princeton, Ind. (2/6/32), and wife Jan have four children - Jeff, Scott, Wendy and Chris.

KEN LOCKER. Assistant Trainer

Following four years as assistant trainer and interim head trainer at North Texas State, Ken Locker came to the Cowboys in 1973 as assistant trainer.

Locker received his master's degree in physical education from Texas Woman's University and served two years as trainer for World Championship Tennis, making the men's tour in 1975 and '76.

Ken is a native of Fort Stockton, Texas (7/23/51). His wife's

name is Pam.

BUCK BUCHANAN, Equipment Manager

William T. "Buck" Buchanan joined the Cowboys in 1973 after

supervising athletic programs in the Air Force for 20 years.

SMSgt. Buchanan was a non-commissioned officer in charge of Athletics and Programs at the U.S. Air Force Academy Prep School in Colorado Springs for four years. He was awarded the Bronze Star for his performance during a 1968-69 tour of duty in Thailand.

Buck was born in Ballinger, Texas (5/24/33). He and wife Ger-

aldine have two children — Bucky and Julie.

THE PLAYERS

RANDY WHITE



Benny Barnes * 31

CORNERBACK • STANFORD • 9th YEAR
HT: 6-1 • WT: 195 • BORN: 3/3/51 • FA FOR '72

PRO: One of the club's most dependable and most underrated players, Benny Barnes turned in another fine season in 1979 despite a sore right

foot that has plagued him since 1975. Benny shared the team lead both in interceptions and fumble recoveries. One of the fumbles resulted in Barnes' first NFL touchdown, a 33-yard return in the second quarter at Minnesota (10/7) which turned out to be the game's winning score. Benny received the first Oak Farms Cowboys MVP Award of his career for his outstanding job against Pittsburgh's Lynn Swann (10/28), holding him to one reception for five yards in six tries. Benny also received the MVP award for his effort against Los Angeles in the playoffs, which included two key pass deflections. In January Barnes underwent surgery to have a joint fused in his right foot, the same operation which successfully extended Lee Roy Jordan's career. The foot also was operated in '74 when he broke it (12/7 against Cleveland) and after the '77 season to eliminate bone spurs. Barnes spent his first four seasons as a backup cornerback and safety before winning a starting job in '76. He still is a capable strong safety, playing the position last year against Washington (12/16) when Randy Hughes was hurt. Benny also is a top special teams performer, particularly on punt coverage, and in '77 he won the Cowboys' special teams player of the year award (with Jay Saldi). Barnes' strong suit is his man-to-man coverage. "He reads cuts as well as anybody," secondary coach Gene Stallings says. "He can anticipate a man's moves. He's the kind (Continued on next page)

BARNES' COWBOYS TOTALS

Re	Pass	In	tercep	tions					
Year No. 1974 1 1976 1 TOTALS 2		27 43 43	TD 0 0 0	Year N 1973 1976 1978 1979	0. 1 1 5 2	Yds. 1 23 72 20 116	1.0 23.0 14.4 10.0 12.9	Long 1 23 38 11 38	TD 00000

Opponents' Fumbles Recovered

Year 1974					1	No.	Yds.	Avg.	Long 0	TD
1978	:					2	14 33	7.0 16.5	14 33	0
TOTA	L	s	*	*	*	5	47	9.4	33	î

SINGLE-GAME CAREER HIGHS

Regular-Season

Interceptions — 2 (9/10/78 vs. Giants) Yards Interceptions — 38 (9/10/78 versus Giants) Long Interception — 38 (9/10/78 versus Giants)

Playoffs

Interceptions - 2 (12/19/76 versus Los Angeles) Yards Int. - 0

BARNES, Cont.

of ballplayer who's always thinking, always a step ahead of the other fellow." Benny's greatest notoriety, however, came from being the victim of a controversial interference call against Swann in Super Bowl XIII. He shares the NFL record for most safeties in a season with two (1973). In '78 he led the Cowboys in interceptions. GAMES: 1972 (14), 1973 (14), 1974 (13), 1975 (14), 1976 (14), 1977 (14), 1978 (14), 1979 (15). Total — 102.

COLLEGE: Barnes intercepted seven passes in '71, including three in a game against Washington, and earned All-Pacific Coast honors at free safety. He started 24 consecutive games for Stanford and played on two Rose Bowl winners.

PERSONAL: A native of Lufkin, Texas, Benny Jewell Barnes and wife Joyce have three sons — David (1/20/72), Damon (8/8/74) and Deon (4/23/78). In the off-season Benny has worked in the commercial lending and credit departments for Oak Cliff Bank.

Larry Bethea ★ 76

DEFENSIVE LINEMAN • MICHIGAN STATE • 3rd YEAR
HT: 6-5 • WT: 254 • BORN: 7/21/56 • D-1 FOR '78

PRO: The 28th player selected in the 1978 draft, Larry Bethea has spent his formative years with the Cowboys trying to settle into one position.

After spending last off-season preparing to battle for Jethro Pugh's vacated left tackle spot, Bethea opened training camp as the starting left defensive end in the wake of Ed Jones' unexpected departure. Inexperience proved his undoing, however, and Bethea was moved back to a reserve tackle role. He started at right tackle against Houston (11/22) and the Giants (12/2) when Randy White was hobbled by a sore foot. Bethea had a quarterback trap in each of those games, finishing the year with four traps and 28 tackles. "Larry Bethea, who tried his best last year to become a starter but fell short, still has another chance this year," Tom Landry says. "He played fairly well during the season, especially toward the end, but what he does in pro football probably will be determined this year." In his rookie year Bethea filled in at right end on short-yardage plays when Harvey Martin was having leg problems, meaning Bethea has played all four defensive line positions in his first two years in addition to his special teams work. "He has the potential to be a good defensive tackle because he's big and strong but he's also fast enough to play end," defensive coordinator Ernie Stautner says. The biggest play of Bethea's career came in the '78 NFC title game when he was credited with stopping Rams runner Jim Jodat on a fourth-and-one at the Dallas 14 to preserve a 7-0 Cowboys lead in the third quarter. GAMES: 1978 (16), 1979 (16). Total — 32.

COLLEGE: Bethea was the Big Ten's most valuable player in '77,

BETHEA, Cont.

the first lineman to win the award since Illinois' Dick Butkus in 1963. Larry was voted to three All-America teams, twice made All-Big Ten and was voted the Spartans' MVP his senior year. He lettered four years, playing tight end as a freshman.

PERSONAL: Larry participated for the first time in the Cowboys' off-season conditioning program this year after spending previous off-seasons studying at Michigan State. He also served an internship with the Dallas Black Chamber of Commerce in order to complete his degree in urban development. He also has worked with handicapped children in the Dallas-Fort Worth area. Larry and wife Gloria are from Newport News, Va.



Bob Breunig ★ 53

LINEBACKER • ARIZONA STATE • 6th YEAR HT: 6-2 • WT: 225 • BORN 7/4/53 • D-3 FOR '75

PRO: The Cowboys have had only three starting middle linebackers in their history — Jerry Tubbs from 1960-65, Lee Roy Jordan from 1966-76

and Bob Breunig since 1977. With Breunig winning a trip to his first Pro Bowl last year, all three now have appeared in the NFL's all-star game, making the Cowboys' middle linebacker position an exclusive club indeed. Breunig was converted from strongside linebacker to the "Meg" position in 1977 following Jordan's retirement. Tom Landry termed Breunig's transition "remarkable" and "one of the reasons we were able to win our second Super Bowl." He has led the team in tackles in each of the past three seasons, raising his total each year from 130 (73 primary, 57 assists) to 135 (71-64) to 167 (81-86). "He's exactly the kind of player you need as a middle linebacker in the 'flex,' " teammate Danny White says. "He's always where he's supposed to be, and he's consistent and dependable." The quarterback of the defensive unit, Breunig relays the defensive signals called from the sidelines by defensive coordinator Ernie Stautner, but he's also responsible for calling audibles if a formation needs to be changed. "Bob's extremely intelligent, very alert and he handles the defense very well," says Tubbs, now the Cowboys' linebackers coach. "He does a good deal of audibilizing and the thing is he knows when to do it. His intelligence and intensity are his biggest attributes. He's an excellent leader." Adds Landry, "Bob is smart and a very intense football player. He'll give you everything he's got in practice and on the field, and he's a great leader. He is the quality middle linebacker you need." Breunig's top effort in '79 came against Philadelphia (11/12) when he had 18 tackles, including nine solos. GAMES: 1975 (10). 1976 (14), 1977 (14), 1978 (16), 1979 (16). Total — 70.

COLLEGE: Breunig won All-America honors as a senior after leading Arizona State in tackles and fumble recoveries from his middle line-

BREUNIG, Cont.

backer position. A three-time All-Western Athletic Conference selection, he recovered 10 fumbles and intercepted six passes in his career.

PERSONAL: Robert Paul Breunig (BREW-nig), a Phoenix native, works in the off-season for Holloway-Staubach Real Estate Agency in Dallas. He is active with the Fellowship of Christian Athletes and the Happy Hill Children's Home in Glen Rose, Texas. Last year Bob's wife Mary compiled the Cowboys' Wives' Cookbook, the proceeds of which went to Happy Hill. A self-taught guitar player and singer, Bob recorded a song on a children's religious album called "Color Him Love" in 1978. During the season Bob has a daily radio show on KRLD in Dallas. He and Mary have a son, Robert Jr. (11/11/78).

BREUNIG'S COWBOYS TOTALS

	Re	celvin	g			Kickoff Returns	
Year 1975	No.		Avg. 21.0	Long 21	TD	Year No. Yds. Avg. Long 1975 2 13 6.5 7	TD 0
			2.0			Opponents' Fumble Recoverles	
	Pass In	tercep	otions			Year No. Yds. Avg. Long	TD
Year	No.	Yds.	Avg.	Long	TD	1975 1 0 0.0 0	0
1977	1	15	15.0	15	0	1976 3 0 0.0 0	0
1978	1	2	2.0	2	Ō	1977 1 0 0.0 0	0
TOTALS	2	17	8.5	15	Õ	1978 1 0 0.0 0	0
	_			-		TOTALS 6 0 0.0 0	0

Larry Brinson * 36

RUNNING BACK • FLORIDA • 4th YEAR
HT: 6-0 • WT: 214 • BORN: 6/6/54 • FA FOR '77

PRO: The switch of Ron Springs from halfback to fullback following the 1979 season also prompted another backfield move by Tom Landry and his

coaching staff. To ease the sudden logjam at fullback and add to the depth behind Tony Dorsett, Larry Brinson was moved to halfback. "He has run from the tailback spot in practice when we're working on defense and he's looked pretty good," Landry explains. "It may be a good change for Larry." And hopefully a change of luck too. Brinson had high hopes heading into last season following some sparkling moments in '78 and a fine training camp. But early in the second quarter of the season-opener at St. Louis, on his first carry, Brinson churned 10 yards to the Cards three and promptly suffered a dislocated left shoulder. He missed the next two games and wound up with only 14 carries for the season. Brinson saw no pre-season action in '78 due to a groin pull and was released on the final cutdown day. But when RB Doug Dennison went down with an injury in October, the Cowboys called back Brinson from his alma mater, the University of Florida, where he was a graduate assistant football coach. He rushed for 96 yards and two TDs as a backup, his best effort coming in a Thanksgiving Day rout of Washington in which he gained 51 yards on four carries, including a 39-yard scoring burst. Blessed with great speed

BRINSON, Cont.

for a man his size, Brinson made the '77 Cowboys as a free agent despite suffering a fractured cheekbone in training camp. He served as a regular kickoff return specialist that year, tying for eighth in the NFC. GAMES: 1977 (14), 1978 (10), 1979 (14). Total — 38.

COLLEGE: A four-year starter, Brinson was used mostly as a blocking back in the Gators' wishbone attack despite the fact he was a 9.5 100-yard dash sprinter at Miami Northwestern High School. He averaged 4.9 yards per rush in his career.

PERSONAL: Larry Sylvesta Brinson and wife Patricia, an elementary school teacher in Dallas, spend part of each off-season in Florida. Larry, a native of Opalocka, Fla., is an avid fisherman and hunter.

	shing		111301		Kicko	ff Retu	irns		
Year Att.	Yds.	Avg.	Long	TD	Year No.			Long	TD
1977 8	28	3.5	20	1	197717	409	24.1	41	0
1978 18	96	5.3	39	2	1978 6	93	15.5	31	Õ
197914	48	3.6	10	0	1979 2	29	14.5	17	9
TOTALS40	172	4.3	39	3	TOTALS25	531	21.2	41	ō

SINGLE-GAME CAREER HIGHS

Regular-Season

Yards Rushing — 51 (11/23/78 versus Washington) Rushing Attempts — 8 (12/17/78 versus Jets) Longest Run — 39t (11/23/78 versus Washington) TD Rushing — 1 (3 times, last 12/17/78 versus Jets)

Playoffs

Yards Rushing — 3 (12/26/77 versus Chicago)
Rushing Attempts — 3 (12/26/77 versus Chicago)
Longest Run — 3 (12/26/77 versus Chicago)
Receptions — 1 (12/26/77 versus Chicago)
Yards Receiving — 6 (12/26/77 versus Chicago)



Guy Brown ★ 59

LINEBACKER • HOUSTON • 4th YEAR
HT: 6-4 • WT: 228 • BORN: 6/1/55 • D-4 FOR '77

PRO: A groin injury slowed Guy Brown's progress last year, but he entered the 1980 season with his best opportunity yet of making a contri-

bution at outside linebacker. "Guy Brown could very easily be a starting linebacker," Tom Landry says. "He has all the physical qualities. He's just never been able to meet the challenge so far. We hope he will develop into the type of linebacker we would like." Brown is the Cowboys' tallest and fastest (4.6 in the 40) linebacker, and also one of the team's best all-around athletes. He has performed exceptionally well on special teams and also has played linebacker on short-yardage and goal-line situations. "I'd like to see Guy become a little more aggressive and I think that will come as he takes a more active role," linebackers coach Jerry Tubbs says. "He just needs to put it all together now. And the quickest way to do that is to get in the playing time." GAMES: 1977 (14), 1978 (15), 1979 (15). Total — 44.

BROWN, Cont.

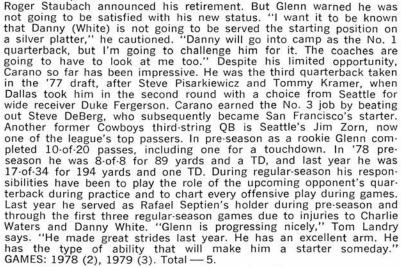
COLLEGE: Playing "stand-up" defensive end, Brown earned All-Southwest Conference honors in his senior year. Injuries hampered his career at Houston where he began as a tight end.

PERSONAL: Guy Brown III is the oldest son in a family of 10 children from Palestine, Texas. Last off-season Guy worked as a sales representative for Daco, Inc., a Dallas-Fort Worth advertising firm. Guy is active in the Fellowship of Christian Athletes and has worked for Special Olympics. Guy and wife Jacqueline have a daughter, Christa (7/30/79).

Glenn Carano ★ 18

QUARTERBACK • NEVADA-LAS VEGAS • 4th YEAR
HT: 6-3 • WT: 202 • BORN: 11/18/55 • D-2 FOR '77

PRO: After three years as the Cowboys' seldom-used No. 3 quarterback, Glenn Carano received an instant promotion to No. 2 in March when



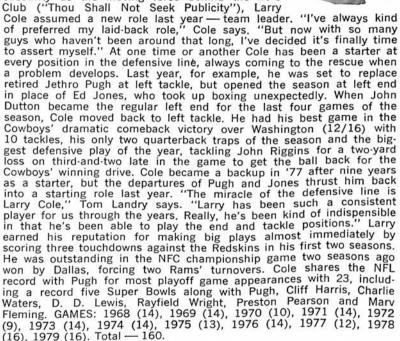
COLLEGE: Carano set every Nevada-Las Vegas career passing record in four years as a starter. Glenn completed 337-of-636 passes for 5,096 yards and 37 touchdowns. He also scored 19 TDs rushing.

PERSONAL: Glenn Thomas Carano (Ka-RAH-no) was born in San Pedro, Calif., near Los Angeles, and raised in Reno, Nev. He and wife Dana, a real estate broker, now live in Dallas year-round.

Larry Cole ★ 63

DEFENSIVE TACKLE • HAWAII • 13th YEAR
HT: 6-5 • WT: 252 • BORN: 11/15/46 • D-16 FOR '68

PRO: After more than a decade of reveling in obscurity as the moving force behind the Zero Club ("Thou Shall Not Seek Publicity"), Larry



COLLEGE: Cole played for Hawaii's first winning football team in 50 years after transferring from the Air Force Academy. Captain as a (Continued on next page)

COLE'S COWBOYS TOTALS

Pass Ir	terceptions	5		Opponents' Fumble Recoveries				
Year No. 1968 1 1969 1 1978 1 TOTALS 3	Yds. Avg. 5 5.0 41 41.0 13 13.0 59 19.7	Long 5 41	TD 1 0 2	Year No. 1968 2 1969 2 1971 4 1972 1 1973 3 1976 1 1			Long 21 7 20 0 8 0	

COLE, Cont.

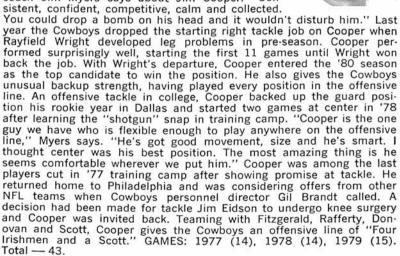
senior, he was the first University of Hawaii player drafted by an NFL team.

PERSONAL: Larry Cole Development Company, which handles commercial and residential real estate, is located in Bedford, Texas. Larry also is vice president and director of an energy exploration and development drilling company in Riverton, Wy. In '78 he received the Mid-Cities Distinguished Service Award from the Hurst-Euless-Bedford Chamber of Commerce. Larry and wife Linda have two children, Michael (11/3/70) and Christina (3/18/73). Larry Rudolph Cole is a native of Granite Falls, Minn.

Jim Cooper ★ 61

TACKLE • TEMPLE • 4th YEAR
HT: 6-5 • WT: 260 • BORN: 9/28/55 • D-6 FOR '77

PRO: "I call him the five Cs," assistant head coach Jim Myers says about Jim Cooper. "Consistent, confident, competitive, calm and collected.



COLLEGE: Cooper started for three years at Temple under Wayne Hardin, Roger Staubach's coach at Navy.

PERSONAL: James Albert Cooper and wife Mary, a nurse, return in the off-season to their native Philadelphia where Jim works for his father's business selling reconditioned steel drums. Jim and Mary have a son, James Ryan (6/6/79).



Doug Cosbie ★ 84

TIGHT END • SANTA CLARA • 2nd YEAR
HT: 6-6 • WT: 230 • BORN: 3/27/56 • D-3 FOR '79

PRO: There was some surprise last year when

the Cowboys used their third-round draft choice on a tight end, a position at which the team already seemed well stocked. But Doug Cosbie drew rave reviews in his rookie season and gave the Cowboys great insurance at tight end. "Cosbie is an excellent prospect," Tom Landry says. "He has the same dimensions as Billy Joe DuPree. He has excellent blocking techniques; he catches the ball well; and he's smart. He does all the things you have to do at tight end." Cosbie came to Dallas with impressive size and credentials as a pass-catcher, but his ability as a blocker was unknown. By the second half of the season, his development as a blocker enabled Landry to use Cosbie as a play messenger with DuPree and as a blocking tight end on short-yardage and goal-line plays. "What really impressed us was his blocking," Landry says, "which is unusual because they don't use the same type of blocking in college." He also performed well last year on special teams, including a block of a 40-yard field goal try by St. Louis' Steve Little that could have narrowed a Cowboys' first-half lead to one point (10/21). GAMES: 1979 (16).

COLLEGE: Cosbie was a three-year starter for Santa Clara and caught 120 passes for 1,721 yards and 10 touchdowns in his four-year career. In his senior year he served as a team captain and was voted the club's offensive MVP and honorable mention All-Pacific Coast. He also attended DeAnza Junior College in Cupertino, Calif.

PERSONAL: Douglas Durant Cosbie was a regular participant in the Cowboys' off-season conditioning program. He also played with the Hoopsters, the players' basketball team, and was a volunteer worker for Special Olympics. Doug is a native of Mt. View, Calif., where he attended St. Francis High School and played football, baseball and ran in the two-mile relay in track. His wife's name is Sherry.

COSBIE'S COWBOYS TOTALS

Receiving

Year No. Yds. Avg. Long TD 1979 5 36 7.2 12 0

SINGLE-GAME CAREER HIGHS

Regular-Season

Receptions – 2 (9/2/79 versus St. Louis) Yards Receiving – 12 (9/2/79 versus St. Louis) Longest Reception – 12 (9/2/79 versus St. Louis)

Pat Donovan * 67

TACKLE • STANFORD • 6th YEAR
HT: 6-4 • WT: 250 • BORN: 7/1/53 • D-4A FOR '75

PRO: His career has been the kind every player aspires to, one marked by steady progress. In five years Pat Donovan has gone from backup



to starter to standout to the Pro Bowl. Last season he became the first Cowboys offensive lineman to be voted a Pro Bowl starter in five years, since Rayfield Wright following the '74 season, Donovan also received first-team All-NFC honors from United Press International, Pro Football Weekly and the Sporting News. "Our best offensive lineman has been Pat Donovan at left tackle," Tom Landry says. "He's a lot quicker and faster, a better athlete, than most linemen." Like former Cowboys Pro Bowl guard Blaine Nye, Donovan was a defensive lineman at Stanford who made the conversion to offensive line. A backup tackle his first two seasons, Donovan took over at right tackle in '77 when Wright went down with a knee injury. In '78 Pat moved in at left tackle to replace his mentor, former All-Pro Ralph Neely, who retired. Although a fractured wrist midway through '78 hampered his pass blocking somewhat, Donovan emerged that season as a first-rate tackle. He received the Oak Farms MVP award for the Green Bay game (11/12), the first offensive lineman to win the honor since John Fitzgerald in 1975. Last year he threw the block on cornerback Virgil Livers that sprung Tony Hill on a 22-yard quick screen for the winning touchdown against Chicago (9/16). He also recovered a Scott Laidlaw fumble deep in Eagles territory on the winning TD drive in the crucial game at Philadelphia (12/8). "He's doing a super job," assistant head coach Jim Myers says. "He's got all the credentials - size, speed, strength - to be All-Pro." Donovan, Fitzgerald, Tom Rafferty and Jim Cooper form the Cowboys' "Irish Connection," offensive linemen of Irish descent. "We Irishmen are offensive linemen because we have a basic affinity with dirt, like the potato farming heritage we come from," explains Donovan. GAMES: 1975 (13), 1976 (14), 1977 (14), 1978 (16), 1979 (16), Total — 73.

COLLEGE: Donovan was a two-time All-America defensive end at Stanford. A native of Helena, Mont., he was a Montana state high school shot put and discus champion and also all-state in football and basketball.

PERSONAL: Patrick Emery Donovan, a descendant of the O'Donovans of County Cork, has a degree in mechanical engineering and works in the off-season as a staff engineer for the Sam P. Wallace contracting company in Dallas. During the season Pat hosts a five-minute sports show Monday through Friday on a Dallas radio station. His wife Christa works for the Wadley Blood Bank in Dallas.



Tony Dorsett ★ 33

RUNNING BACK • PITTSBURGH • 4th YEAR HT: 5-11 • WT: 190 • BORN: 4/7/54 • D-1 FOR '77

PRO: Tony Dorsett, the most electrifying runner in Cowboys history, added impressively to his already long list of achievements last season de-

already long list of achievements last season despite missing all pre-season and 21/2 regular-season games due to injuries. The pre-season and league opener were forfeited when Dorsett dropped a mirror given him by a fan on his right big toe, breaking it. It wasn't until the fifth game that he finally hit his stride. Then late in the season at Philadelphia (12/8) he suffered a mild right shoulder separation, causing him to miss the second half of that game and the season finale against Washington. Nevertheless, Dorsett compiled his third consecutive 1,000-yard season to become only the second player in NFL history to rush for 1,000 yards in each of his first three seasons (Green Bay's John Brockington did it in 1971-72-73). Including his college career, Dorsett through 1979 had seven straight 1,000-yard seasons, an unprecedented feat. He entered 1980 with a chance at becoming the first NFL player ever to gain 1,000 yards in each of his first four seasons. His three-year total of 3,439 ranks third among three-year players in NFL history behind Walter Payton's 3,921 and Jim Brown's 3,798. Tony had six 100-yard games last year, including a club-record four straight, to give him 14 in three seasons, three behind Calvin Hill's club record. The Cowboys are 14-0 in Dorsett's 100-yard games. Tony finished the '79 season as the Cowboys' fifth all-time leading rusher, 448 yards behind No. 4 Walt Garrison. He also continued to improve his receiving, finishing only two catches short of Preston Pearson's team record for running backs of 47. Although he didn't break into the starting lineup until the 10th game of his rookie year, Dorsett set team records for touchdowns rushing in a season (12), longest run from scrimmage and most yards in a game en route to earning consensus rookie of the year honors. He also claimed a rare double that season, a Super Bowl championship one year after leading Pittsburgh to the national collegiate championship. In 1978 Tony broke the club record for rushing yards in a season, had six 100yard games, caught the longest scoring pass of the season in the NFC and earned a starting berth in his first Pro Bowl. His 571 yards rushing and five touchdowns in the playoffs also are team records. Dorsett's speed and ability to change direction make him a threat to score anytime he gets the ball. GAMES: 1977 (14), 1978 (16), 1979 (14). Total — 44.

COLLEGE: A four-time All-America and the first player in NCAA history with four 1,000-yard seasons and three 1,500-yard-plus seasons, Dorsett won the 1976 Heisman Trophy as the nation's best player. He rushed for an NCAA career-record 6,082 yards and 58 touchdowns and

(Continued on Page 26)

DORSETT'S	COWROYS	TOTALS

Rushing	•				Re	ecelvini	7		
Year Att. Yds.	Avg.	Long	TD	Year	No.	Yds.	Avg.	Long	TD
1977 208 1007	4.8	84	12	1977	' 29	273	9.4	23	1
1978 290 1325	4.6	63	7	1978	3 37	378	10.2	91	2
1979 250 1107	4.4	41	6	1979	45	375	8.3	32	1
TOTALS748 3439	4.6	84	25	TOT	ALS111	1026	9.2	91	4
			P	assing					
Year	Att.	Com		Yds.	Pct.	Int.	Avg.	Gn.	TD
1977	. 1	1	_	34	1.000	0	34.	0	٥
1978	. 1	ō)	Ö	0.000	ŏ	Ö.		Ŏ
TOTALS	. 2	ī	Ī	34	.500	Ō	17.		Ŏ

34 Miscellaneous Scoring

PAT TDRt FG 1* 1978 0 - 54-yard touchdown run with Du-Pree fumble.

SINGLE-GAME CAREER HIGHS Regular-Season

Yards Rushing – 206 (12/4/77 versus Philadelphia) Rushing Attempts – 29 (twice, last 12/2/79 versus Giants) Longest Run – 84t (12/4/77 versus Philadelphia) TD Rushing – 3 (10/7/79 versus Minnesota) Receptions – 8 (11/18/79 versus Washington) Yards Receiving – 107 (9/4/78 versus Baltimore)
Longest Reception – 91t (9/4/78 versus Baltimore)
TD Receiving – 1 (4 times, last 10/14/79 versus Los Angeles)

Plavoffs Yards Rushing - 101 (1/8/79 versus Los Angeles)

Rushing Hushing – 101 (1/8//9 Versus Los Angeles)
Rushing Attempts – 19 (twice, last 12/30/79 versus Los Angeles)
Longest Run – 53 (1/8/79 versus Los Angeles)
TD Rushing – 2 (12/26/77 versus Chicago)
Receptions – 5 (1/21/79 versus Pittsburgh)
Yards Receiving – 44 (1/21/79 versus Pittsburgh)
Longest Reception – 32 (12/26/77 versus Chicago) TD Receiving - 0

DORSETT GAME-BY-GAME

	Regular-Sea	ason		Date	Opponent	Att.	Yds.		ſD
Date 9/18/77 9/25	Opponent @ Minnesota Giants	. 4 11	Lg. TD 9 0 32t 2	12/3 12/10 12/17	New England @ Philadelphia @ Jets	20	49 63 121	13 23 13	0 1 1
10/2 10/9 10/16 10/23 10/30 11/6 11/14 11/20 11/27 12/4 12/12 12/18	Tampa Bay @ St. Louis Washington @ Philadelphia Detroit @ Giants St. Louis @ Pittsburgh @ Washington Philadelphia @ S. Pancisco Denver	14 141 19 51 13 48 13 48 16 39 16 50 17 73 19 64 23 206 20 92	14 0 77t 2 9 0 12 1 17 0 10 1 9 1 13 1 9 1 84t 2 21t 1 8 0	9/2/79 9/9 9/16 9/24 9/30 10/7 10/14 10/21 10/28 11/4 11/12		19 20 14 20 21 24 20 19 16	DNP 54 108 64 119 145 103 111 73 36 53 43	15 24 12 23 30t 14 41 21 12 24 7	00003100000
9/4/78 9/10 9/17 9/24 10/2	Baltimore @ Giants @ Los Angeles St. Louis @ Washington	24 111 19 38 21 154 21 61	51 0 13 1 13 0 25 1 10 0	11/22 12/2 12/8 12/16	Houston Giants @ Philadelphia Washington Playoffs	29 	54 108 36 DNP	16 12 13	1 0
10/8 10/15 10/22 10/26 11/5 11/12 11/19	Giants @ St. Louis Philadelphia Minnesota @ Miami @ Green Bay New Orleans Washington	. 12 24 . 7 24 . 11 38 . 10 49 . 23 149 . 25 152	10 0 12 0 8 0 15 0 19 0 33t 2 63 1 11 0	12/26/7 1/1/78 1/15/78 12/30/7 1/8/79 1/21/79 12/30/7	7 Chicago Minnesota Denver @ N.C 8 Atlanta @ Los Angele	. 17 . 19). 15 . 14 s 17	85 71 66 65 101 96 87	22t 13 19 12 53 29 26	2 1 0 1 0 0

DORSETT, Cont.

led Pitt to the '76 national championship with a 12-0 record. He was the second player selected in the '77 NFL draft following a trade with Seattle.

PERSONAL: Anthony Drew Dorsett, who would rather be known by his nickname "Hawk," grew up in Aliquippa, Pa., in a family of seven children. He served as 1980 chairman of the American Heart Association's Jump-Rope-A-Thon fund raising program, which included a White House visit with President Carter. In a '79 Gallup Youth Survey of American teenagers' favorite sports personalities, Tony finished second to teammate Roger Staubach. In the off-season Tony opened a burglar and fire alarm systems business in Dallas called Dor-Watts, Inc.



TIGHT END • MICHIGAN STATE • 8th YEAR HT: 6-4 • WT: 229 • BORN: 3/7/50 • D-1 FOR '73

PRO: Without much fanfare, but with the full appreciation of his teammates and coaches, Billy Joe DuPree gets the job done as well as any tight

end in football. "Billy Joe is a team player, pure and simple," says tight ends coach Mike Ditka, a former all-pro tight end himself and the man DuPree replaced as the Cowboys' starter. "He does what we ask of him." Adds Tom Landry, "He has all the attributes you want in a tight end. He's big, fast, makes the big play and blocks well." A starter since his rookie year, although injuries, including a broken finger, reduced his playing time in '75, DuPree entered the '80 season as the fourth leading receiver in Cowboys history, behind only Bob Hayes, Drew Pearson and Frank Clarke. He started every game from 1976 through 1979, giving him 60 consecutive starts entering the new decade. In '76 BJ set a club record for receptions by a tight end with 42 and was voted the NFC's starting tight end in the Pro Bowl, an honor he also received in '77 and '78. In the Pro Bowl after the '77 season he caught three passes for 23 yards in the NFC's winning touchdown drive. In '78 his nine TD catches led NFL tight ends and last season he caught 29 passes for the third time in seven years. DuPree has had two 100-yard games, catching six passes for 100 yards against St. Louis in '75 (9/28) and five for 108 yards against New Orleans in '76 (9/19). "I see myself as a player who eniovs the game and who carries out every assignment he's given," BJ says. "I think it's a compliment to say I sacrifice some self-glory to get the job done." GAMES: 1973 (14), 1974 (14), 1975 (14), 1976 (14), 1977 (14), 1978 (16), 1979 (16). Total — 102.

COLLEGE: DuPree gave up basketball toward the end of his Michigan State athletic career to concentrate on football. Billy Joe caught 69

DuPREE, Cont.

passes in three seasons in a run-oriented offense to finish third among all-time Spartans receivers. He was named All-Big Ten in his senior year.

PERSONAL: Billy Joe DuPree (pronounced dew-PREE) is a native of Monroe, La. Last year he started his own business in Dallas, Concrete Work Company, specializing in concrete slabs and flat work. Active with St. Jude's Children's Hospital in Tennessee, Big Brothers of Arlington and the United Way of Dallas, Billy Joe was a finalist in the 1979 Brian Piccolo-YMCA Humanitarian Award. He is one of the Cowboys' best public speakers. BJ and wife Marsha have two sons, Shon (10/27/72) and Christopher (8/4/78).

	Dı	PREE'S C	OWBOYS TOTALS							
Re	celving			Rus	shing					
Year No.	Yds. Avg.	Long TD	Year	Att.	Yds.	Avg.	Long	TD		
1973 29	392 13.5	40 5	1973	. 2	2	1.0	6	0		
1974 29	466 16.1	42 4	1974	. 4	43	10.8	20	0		
1975 9	138 15.3	28 1	1975	. 1	43 50	3.0	3	0		
1976 42	680 16.2	28 1 38 2	1976	. 7	50	7.1	13	0		
1977 28	347 12.4	38 2 23 3 38 9 33 5	1977	. 3	9	3.0	7	0		
1978 34	509 15.0	38 9	1978	. 1	15	15.0	15	0		
1979 29	324 11.2	33 5	1979	. 2	19	9.5	20	0		
TOTALS 200	2,856 14.3	42 29	TOTALS	.20	141	7.1	20	0		
Opponents' F	umble Reco	veries		Kickoff Returns						
	Yds. Avg.		Year	No.		Avg.	Long	TD		
1973 1	0.0	0 0	1977	0*	24	0.0	24	0		
		.ee.	*Indicates handoff	return	foll	owing	reve	rse		

SINGLE-GAME CAREER HIGHS Regular-Season

Receptions — 8 (11/5/78 versus Miami) Yards Receiving — 108 (9/19/76 versus New Orleans) Longest Reception — 42t (12/7/74 versus Cleveland) TD Receptions — 3 (9/30/73 versus St. Louis)

Playoffs
Receptions - 5 (12/30/78 versus Atlanta)
Yards Receiving - 66 (1/15/78 versus Denver)
Longest Reception - 28t (12/26/77 versus Chicago)
TD Receptions - 1 (3 times, last 1/21/79 versus Pittsburgh)

John Dutton ★ 78

DEFENSIVE LINEMAN • NEBRASKA • 7th YEAR
HT: 6-7 • WT: 265 • BORN: 2/6/51 • TRADE, BALT., '79

PRO: To help fill the void left by the 1979 retirements of Ed Jones and Jethro Pugh, the Cowboys acquired John Dutton from the Baltimore

Colts in a deal completed 20 minutes before last year's trading deadline (10/9). To get the three-time Pro Bowl selection, who had refused to report to the Colts in '79 because of a dispute with the club, the Cowboys gave up their first-round and second-round choices in the 1980 draft. A right end at Baltimore, Dutton was moved to left end by the Cowboys last year to replace Jones, but with Too Tall's return Dutton was projected as a possible tackle. Dutton started the final five

DUTTON, Cont.

games plus the playoff game last year, finishing with 25 tackles (14 primaries), one quarterback trap and one forced trap. "I think John Dutton will come back and play very well with a training camp and a year's experience in our system behind him," Tom Landry says. "If he comes through at the level he once performed, then we're going to make big strides in our defensive line." Selected by the Colts in the first round of the '74 draft, the fifth pick overall (Too Tall was first that year), Dutton was named to the UPI, Pro Football Writers and Pro Football Weekly all-rookie teams and finished in a third-place tie for UPI rookie of the year. In '75 he led the Colts in quarterback traps with a career-high 17, was selected for the Pro Bowl for the first of three straight years and was named to the AP and UPI All-NFC teams. The following season Dutton reached All-Pro status, leading his team in OB traps again with 13 and being named All-Pro by AP and All-AFC by UPI. Dutton's QB traps fell to six in '77, but again he was named to the Pro Bowl and UPI's All-AFC team. In '78 he started 14 games before being forced out of the lineup with a foot injury. He led the Colts in OB traps again with six and fumble recoveries with three. GAMES: 1974 (14), 1975 (14), 1976 (14), 1977 (12), 1978 (14), 1979 (8). Total — 76.

COLLEGE: A two-year starter and captain as a senior at Nebraska, Dutton was a consensus All-America in 1973. He played in the College All-Star and Senior Bowl games following that season. He also played in two Orange Bowls and one Cotton Bowl. Nebraska won the national championship in Dutton's sophomore season. He also threw the discus for the Cornhusker track team.

PERSONAL: John Owen Dutton owns a restaurant/bar/package liquor store called Dutton's Den in Lincoln, Neb., where he lives in the off-season. He also is part-owner of a racquetball club there. John and wife Ginny, a trained ballet dancer who once studied under the renowned Edward Villela, have a son, Mason (8/4/79). John grew up in Rapid City, S.D., and attracted more scholarship offers for basketball than football.

DUTTON'S COLTS TOTALS Opponents' Fumble Recoveries

100000000000000000000000000000000000000		•	_	•••	_	•••			CHILDIE	RECU	veries	
Year							r	lo.	Yds.	Avg.	Long	TD
1974								1	0	0.0	0	0
1975								1	0	0.0	0	0
1977								1	0	0.0	0	0
1978			+					3	10	3.3	10	0
TOTA	L	S						6	10	1.7	10	0



John Fitzgerald ★ 62

CENTER • BOSTON COLLEGE • 10th YEAR
HT: 6-5 • WT: 260 • BORN: 4/16/48 • D-4 FOR '70

PRO: Rodney Daingerfield would envy this man. For if there's one thing John Fitzgerald has earned in abundance, it's respect. Respect from



teammates, coaches, opponents and fans. "He has a great attitude. great desire and is a good leader," offensive line coach Jim Mvers explains. "He tries so hard all the time. He may be the toughest we've got." The middle of the line is no place for the weak of body or mind, and certainly it has taken its toll on Fitzgerald in numerous minor injuries. Yet Fitz has missed only six games in nine years. A defensive lineman in college, Fitzgerald spent his rookie year on the taxi squad. He was tried at tackle and guard before settling at center after volunteering to snap for Craig Morton and Roger Staubach at the end of practice one day during his rookie training camp. Fitz became the starting center in '73 following the retirement of Dave Manders. He earned the rare distinction for an offensive lineman of winning the Cowboys Oak Farms MVP award for his performance against Philadelphia in 1975 (11/23). Last year he received a game ball from the coaches for his effort in the second Giants game (12/2). Snapping the ball seven yards deep in the Cowboys' unique shotgun offense has given Fitzgerald more visibility than most centers. "It has shed a little light on me," he notes, "When people talk about how different guys have sixty percent completion averages, they don't realize mine is ninety-nine - and that's with a couple of drops." Fitz is also the senior member of the Cowboys' "Iro-American Club," featuring fellow offensive linemen Pat Donovan, Tom Rafferty, and Jim Cooper. "We're four Irishmen and a Scott," he says, as in Herb Scott. "There are only two types of people in the world. Those who are Irish and those who wish they were Irish." GAMES: 1971 (14), 1972 (14), 1973 (14), 1974 (13), 1975 (14), 1976 (14), 1977 (12), 1978 (14), 1979 (15). Total -124.

COLLEGE: Fitzgerald, a three-year starter at defensive tackle for Boston College, was strongly touted by defensive coordinator Ernie Stautner, who also played at B.C.

PERSONAL: In homage to the old sod John and Sue Fitzgerald named their sons Brendon (1/25/73), Patrick (12/18/76) and Timothy (12/21/77). A native of Southbridge, Mass., John Robert Fitzgerald works in the off-season for Dallas-based Texas Instruments in a management position. He is active in Big Brothers and the March of Dimes and is an avid golfer.



Andy Frederick ★ 71

TACKLE • NEW MEXICO • 4th YEAR HT: 6-6 • WT: 255 • BORN: 7/25/54 • D-5 FOR '77

PRO: Andy Frederick is one of many Cowboys who has successfully made the transition from college defensive lineman to NFL offensive line-

man. Frederick played in all 16 games for the Cowboys last year as a special teams contributor and backup tackle. Released on the last cut at the end of training camp, Frederick was brought back when rookie tackle Richard Grimmett suffered a knee injury the week prior to the regular-season opener. Andy started the first five games of the '78 season at right tackle due to Ralph Neely's retirement and the slow rehabilitation of Rayfield Wright's knee. But when Wright, a former All-Pro, had worked himself back into playing condition, Frederick was sent back to a reserve role for more seasoning. Andy spent most of his rookie season in '77 on the special teams but also played a key backup role. Following injuries to Wright and Jim Eidson plus Blaine Nye's retirement, Pat Donovan and Neely were the only experienced tackles. And with Neely bothered by a bad knee, Frederick was needed for relief at left tackle after working at right tackle in training camp. GAMES: 1977 (14), 1978 (16), 1979 (16). Total — 46.

COLLEGE: A defensive tackle at New Mexico, Frederick capped his college career by earning an appearance in the '76 East-West Shrine game. He was selected by ABC-TV as the top player in a regionally televised game his senior year, even though New Mexico was beaten by Brigham Young.

PERSONAL: A native of Broadview, III., a Chicago suburb, Andy attended high school in Westchester, III., where he played basketball and football. He has been a mainstay at center for the Hoopsters, the Cowboys players' off-season basketball team.



Richard Grimmett ★ 75

TACKLE • ILLINOIS • 1st YEAR HT: 6-7 • WT: 270 • BORN: 6/23/55 • FA FOR '79

PRO: Richard Grimmett took an improbable route, by way of the Chicago Transit Authority, in making the Cowboys' final 45-man roster last year.

Drafted by Seattle in the ninth round in 1978, Grimmett was released by the Seahawks in training camp. He returned home to Chicago, where he drove a city bus on the south side of town and played semipro football for the Chicago Lions of the Northern States Football League.

GRIMMETT, Cont.

Signed by the Cowboys in April, Grimmett was traded to Houston for a draft choice in mid-August, but he flunked the Oilers' physical because of looseness in his right knee, which was operated on in 1974. He was returned to the Cowboys, impressed his coaches in the last two pre-season games, particularly with his pass-blocking, and made the team. During practice the week of the regular-season opener, Grimmett injured his left knee in a collision with Randy White and was placed on injured reserve. Grimmett had cartilage removed from the left knee in October and missed the entire season. With the departure of Rayfield Wright, Grimmett, Jim Cooper and Andy Frederick entered the '80 season as the top candidates to win the starting right tackle job.

COLLEGE: Grimmett, was a backup defensive lineman his first four years at Illinois, including a redshirt season. In his fifth year he became a starting offensive tackle and earned a trip to the '78 Chal-

lenge Bowl, the Big 10 versus Pac Eight all-star game.

PERSONAL: Richard Ward Grimmett (pronounced grih-METT, as in dor-SETT) is a native of Dixmoor, III., a suburb south of Chicago, and attended Thornton High School in Harvey, III. During the offseason Richard worked in the public relations campaign for the 1980 census. In that capacity he helped administer the emergency first aid that saved a Dallas woman's life after she suffered a heart attack in the excitement of meeting two Cowboys players. Richard's hobbies include oil painting and playing the flute.

Mike Hegman ★ 58

LINEBACKER • TENNESSEE STATE • 5th YEAR
HT: 6-1 • WT: 225 • BORN: 1/17/53 • D-7 FOR '75

PRO: Four seasons as a special teams performer and backup outside linebacker to D. D. Lewis and Thomas Henderson came to an abrupt

end one day last year for Mike Hegman. When Henderson was suddenly dismissed from the squad on Nov. 19, Hegman inherited the starting strongside linebacker position for the season's last four games. "That was a turnover," Hegman says. "They say things don't happen in one day, but they do. Sure, I was frustrated with my situation. If you're not playing, just playing special teams, and you've been around three or four years, you can't help but get like that. But it's all behind me now and I'm looking forward to contributing." Coaches say Hegman possesses the instincts of a natural football player, evidence of which came in Super Bowl XIII when he stole the ball from Pittsburgh QB Terry Bradshaw and raced 37 yards for a second-quarter touchdown, his first official NFL TD. Hegman had scored on a 66-yard inter-

(Continued on next page)

HEGMAN, Cont.

ception return against Denver earlier that year in pre-season. During '78 Hegman started three games early in the season when Henderson twisted an ankle, and Mike also alternated with Lewis on the right side for three games. He shared the team lead in fumble recoveries with two, had two QB traps and forced two others. In last season's playoff game against Los Angeles, Mike led the Cowboys in tackles with nine (seven primary) and tipped Vince Ferragamo's pass that Billy Waddy caught for the 50-yard winning TD with two minutes left. "He has good instincts and comes up with big plays," linebackers coach Jerry Tubbs says. "He has the kind of natural reaction to the ball that only a few gifted players are blessed with." GAMES: 1976 (14), 1977 (14), 1978 (16), 1979 (16), Total—60.

COLLEGE: Hegman enrolled at Alabama A&M originally, then transferred to Tennessee State where he made the football team as a walk-on. He played middle linebacker on the school's 10-0 1973 team, led the club in tackles in '74 and played on the same defense with Ed "Too Tall" Jones and former 49ers star Cleveland Elam. Mike impressed pro scouts with his performance in the '75 Senior Bowl.

PERSONAL: Michael William Hegman, a native of Memphis, did not start playing football until his senior year in high school. In the off-season he plays for the Hoopsters, the Cowboys players' basketball team. He has been active with St. Jude's Children's Hospital in Memphis. Mike has one daughter, Mikia (8/22/76).



WIDE RECEIVER • STANFORD • 4th YEAR HT: 6-2 • WT: 198 • BORN: 6/23/56 • D-3A FOR '77

PRO: It didn't take Tony Hill long to realize

his goal of becoming a great NFL receiver. In 1979, his third year in the league and second as a starter, "Thrill" had one of the best seasons ever by a Cowboys receiver. He became just the fourth receiver in club history to compile a 1,000-yard season, following Bob Hayes, Lance Rentzel and Drew Pearson. With Pearson and Tony Dorsett, Hill helped make the Cowboys the first NFC (or old NFL) team with two 1,000-yard wide receivers in a season and the first NFL team ever with two 1,000-vard WRs and a 1,000-yard back in one year. Tony led the Cowboys in receiving and also in touchdowns scored, performing his "Wings of Victory" TD celebration 10 times, including long-range strikes of 75. 48, 42 and 48 yards. He was the NFL's seventh leading receiver in total yards and had the NFC's top yardage game with his 213-yard. two-touchdown performance on seven catches against Philadelphia (11/12). He had two game-winning TD catches, a 22-yard quick screen with two minutes left against Chicago (9/16) and an eight-yarder with 39 seconds remaining to clinch the NFC East title for Dallas in the

HILL, Cont.

dramatic Washington comeback victory (12/16). "Tony Hill is one of the best deep receivers in the league," Tom Landry says. "He can really go deep and make a great adjustment on a ball in flight and this makes him a constant threat . . . Hill is a very explosive player, the type who can turn a short play into a big play in a hurry because he has excellent running ability and speed." Obtained with a draft pick acquired from Philadelphia in '75 for guard John Niland, Hill returned punts his rookie year. The following season he beat out veterans Golden Richards and Butch Johnson in training camp for a starting position. He finished second on the team to Preston Pearson in number of catches that year but led in receiving yardage. He has been selected for the Pro Bowl the past two seasons and has caught a TD pass in each game. GAMES: 1977 (14), 1978 (16), 1979 (16). Total — 46.

COLLEGE: Hill broke all of former 49ers All-Pro Gene Washington's receiving records at Stanford. Tony caught 140 passes in four years for 2,225 yards and 18 TDs, including 55 catches for 916 yards in '75. He played quarterback in high school.

PERSONAL: Leroy Anthony Hill, Jr., was named honorary chairman of the Dallas Juvenile Diabetes Fund in March. A political science graduate of Stanford, Hill plans to become a lawyer. The Long Beach, Calif., native was honored as his hometown's 1978 athlete of the year. He was the leading scorer on the Hoopsters, the Cowboys players' basketball team, in 1980.

		HILL'S CO	NBOYS TOTAL	S		
Red	ceiving			Punt	Returns	
Year No.	Yds. Avg.	Long TD	Year	No.	Yds. Avg.	Long TD
1977 2	21 10.5	12 0	1977	10	124 12.4	29 0
1978 46	823 17.9	54 6		11	101 9.2	20 O
1979 60	1062 17.7	75 10	1979	6	43 7.2	ĪŽ 0
TOTALS 108	1906 17.6	75 ÎĞ		27	268 9.9	29 O
Kickof	f Returns			Ru	shing	
Year No.	Yds. Avg.	Long TD	Year		Yds. Avg.	Long TD
1977 3	64 21.3	29 0	1978	3	17 5.7	14 0
1979 1	32 32.0	32 ŏ	1979	2	18 9.0	ĪŽ 0
TOTALS 4	96 24.0	32 ŏ	TOTALS	5	35 7.0	14 O
		P.	assing			
Year	A:		Yds. Pct.	Int. Av	g. Gn. TD	Rating
1978	• •		0 0		0.0	0.0

SINGLE-GAME CAREER HIGHS

Regular-Season

Receptions — 8 (12/16/79 versus Washington) Yards Receiving — 213 (11/12/79 versus Philadelphia) Longest Reception — 75t (11/12/79 versus Philadelphia) TD Receptions — 2 (4 times, last 11/12/79 versus Philadelphia)

Playoffs

Receptions — 3 (12/30/78 versus Atlanta) Yards Receiving — 49 (1/21/79 versus Pittsburgh) Longest Reception — 39t (1/21/79 versus Pittsburgh) TD Receptions — 1 (1/21/79 versus Pittsburgh)

HILL'S 100-YARD GAMES

Date	Opponent	No.	Yds.	Ισ.	TD
10/8/78	Giants		112	30t	
9/2/79	@ St. Louis		113	44	ī
11/12/79	Philadelphia	7	213	75t	2
12/16/79	Washington	8	113	21	1



Randy Hughes ★ 42

SAFETY • OKLAHOMA • 6th YEAR HT: 6-4 • WT: 207 • BORN: 4/3/53 • D-4B FOR '75

PRO: He waited four years for a chance to become a full-time starter, growing increasingly tired of hearing about what a great backup safety

he was. When his opportunity arrived last year, Randy Hughes came through the way everyone expected, "Randy played so well last year at strong safety when Charlie Waters went down in pre-season with a knee injury," Tom Landry says. "You couldn't have asked for a better performance. I thought he was one of the best strong safeties in the league at the end of the year." With the off-season retirement of free safety Cliff Harris, Landry planned to move Hughes back to his natural free safety position "since Charlie is strictly a strong safety and Randy has the versatility to play both positions." Hughes was the team's fourth leading tackler last year with 115 (72 primary) and made two of the season's biggest defensive plays. Against Cincinnati (9/30) he turned the game in Dallas' favor in the first quarter with a 68-yard interception return to the Bengals' three to set up a touchdown. In the second Philadelphia game (12/8) his 23-yard interception return to the Eagles eight in the first two minutes set up the Cowboys' first TD in a crucial victory. Later in the game Hughes dislocated his right shoulder and missed the season finale. Big plays are part of Randy's style. He was superb in the first half of the Cowboys' Super Bowl XII victory over Denver with a pass interception leading to the first touchdown and two fumble recoveries. When he intercepted a pass against Atlanta and another against Los Angeles in the '78 playoffs Hughes tied a club record set by Mel Renfro in '70 of intercepting in three straight playoff games. GAMES: 1975 (14), 1976 (14), 1977 (13), 1978 (16), 1979 (15). Total — 72.

COLLEGE: After being named Oklahoma's high school player of the year, Hughes starred on two unbeaten teams at Oklahoma. He was (Continued on next page)

HUGHES' COWBOYS TOTALS

	Pass Ir	tercer	tions		Opponents' Fumble Recoveries						
Year 1975 1976 1977 1978 1979	No. 2 1 2 2 2	Yds. 33 0 19 80 91	Avg. 16.5 0.0 9.5 40.0 45.5 24.8		TD 0 0 0 0	Year No 1975 1976 1978 TOTALS	0. Yds. 2 0 2 0 1 0 5 0	0.0 0.0 0.0 0.0	0 0 0 0 0	0 0 0 0	

SINGLE-GAME CAREER HIGHS Regular-Season

Interceptions — 1 (9 times, last 12/8/79 versus Philadelphia) Yards Interceptions — 68 (9/30/79 versus Cincinnati) Longest Return — 68 (9/30/79 versus Cincinnati)

Playoffs

Interceptions $-\ 1$ (3 times, last 1/8/79 versus Los Angeles) Yards Interceptions $-\ 0$

HUGHES, Cont.

an All-Big Eight pick his junior and senior years and consensus All-America as a senior. He also received numerous scholar-athlete awards, including Academic All-America.

PERSONAL: James Randell Hughes has a degree in finance and real estate. Todd and Hughes, Randy's custom home building business in north Dallas, has been thriving for three years. He sold a home last year to teammate Rafael Septien. A Tulsa native, Randy also is active in the Heart Association, United Way and the Fellowship of Christian Athletes. Randy's wife's name is Margo.

Bruce Huther ★ 57

LINEBACKER • NEW HAMPSHIRE • 4th YEAR
HT: 6-1 • WT: 230 • BORN: 7/23/54 • FA FOR '77

PRO: The Cowboys' top special teams performer the past two seasons has been Bruce Huther, who overcame long odds just to make the



team in 1977. Signed as a free agent linebacker from the University of New Hampshire, which is hardly known as a producer of pro football players, Huther impressed Cowboys coaches with his aggressiveness and intelligence. He immediately excelled on the kicking teams and capped his rookie season by recovering a fumbled punt by Denver in the Cowboys' Super Bowl XII victory. Huther's continued fierce play has earned him the club's special teams player of the year award the past two seasons, based on the weekly voting of local media. Last year the coaches selected Bruce to serve as special teams captain. One of Huther's biggest plays came in the '78 playoffs against Atlanta when he fell on a fumbled kickoff by the Cowboys in the end zone. It saved a touchdown in a game Dallas had to come from behind to win. Huther also has backed up the middle linebacker position and played on shortyardage and goal-line situations. He made two tackles on a successful goal-line stand against the Giants last year (12/2). "Bruce could easily step in at this point in his career and play very solidly at middle line-backer if anything happened to Bob Breunig," Tom Landry says. "He's one of our best hitters. He's the type of linebacker who can stop a ball carrier dead in his tracks." Also one of the strongest Cowboys, Huther can bench press more than 400 pounds. GAMES: 1977 (14), 1978 (16), 1979 (16). Total — 46.

COLLEGE: Huther guided New Hampshire to a pair of Yankee Conference championships in '75 and '76, leading the team in tackles both

(Continued on next page)

HUTHER'S COWBOYS TOTALS

HUTHER, Cont.

years. He was a Kodak honorable mention Little All-America selection as a senior. He also played some fullback.

PERSONAL: Bruce Albert Huther (as in brother) is pursuing his master's degree in environmental biology at the University of Texas at Dallas in the off-season. He has an undergraduate degree in zoology. The Haledon, N.J., native is active in Big Brothers of Dallas and the Special Olympics program for the retarded. Bruce and wife Debbie were married on Feb. 1, 1980.



Butch Johnson ★ 86

WIDE RECEIVER • CAL-RIVERSIDE • 5th YEAR
HT: 6-1 • WT: 192 • BORN: 5/28/54 • D-3C FOR '76

PRO: Although he's never been a full-time starter, Butch Johnson has turned in more than his share of big plays. He furthered his reputation

last season with two crucial receptions, both leading to victories. Johnson's diving 19-yard catch on third down sparked a late fourthquarter rally at the New York Giants (11/4), and, in the playoff-clinching victory at Philadelphia (12/8), making his only start of the year with Drew Pearson injured, Butch alertly snared a deflected 17-yard pass in the end zone in the fourth quarter for the winning TD. But mostly it was a season of frustration for Johnson, Following an outstanding training camp, Butch broke his right little finger in the preseason finale against Pittsburgh and missed the first five league games. And with Pearson and Tony Hill each having 1,000-yard seasons, Butch saw limited playing time. "He could step in for either Drew or Tony and we wouldn't drop off a whole lot," Tom Landry says. "He has come through for us many times in clutch situations. He can run routes as well as anyone on the team." Butch spent the '77 season shuttling plays with Golden Richards. Against San Francisco that season (12/12) he made a remarkable one-handed TD grab, then capped the season with a spectacular TD catch in Super Bowl XII, a diving 45-vard reception that sent Dallas ahead of Denver 20-3 in the third quarter. He scored his second Super Bowl TD the next year against Pittsburgh on a four-yard pass late in the game. Butch led the team in kickoff and punt runbacks in each of his first three seasons. He is the secondleading punt returner in Cowboys history and holds the club record for most punt return yardage (489 in '76) and most punts returned (51 in '78) in a season. As a rookie he tied the NFL record for most punts returned in a game (9), against Buffalo (11/15/76). GAMES: 1976 (14), 1977 (14), 1978 (16), 1979 (11). Total — 55.

COLLEGE: Johnson led the nation in receiving in '75 with 67 catches for 1,027 yards in just eight games, earning All-America honors

JOHNSON, Cont.

and his team's MVP award. He caught 139 passes, 17 for TDs, in his career. He also was a pole vaulter on the track team.

PERSONAL: Michael McColly Johnson, a Los Angeles native, owns a record store in Plano, Texas, called "Good Vibes," with teammate Aaron Kyle. Butch also works in marketing for Warner-Amex Communications, a cable television company. His wife's name is Julie.

JOHNSON'S COWBOYS TOTALS

Re	celving	2		Punt Returns					
Year No.		Avg.	Long	TD	Year No.		Avg.	Long	TD
1976 5	84	16.8	43	2	197645	489	10.9	55	ō
197712	135	11.3	22	1	197750	423	8.5	38 23	0
197812	155	12.9	23	0	197851	401	7.9	23	000
1979 6	105	17.5	28	1	TOTALS146	1313	8.9	55	0
TOTALS35	479	13.7	43	4					
Kicke	off Ret	urns			Ru	shing			
Year No.	Yds.	Avg.	Long	TD	Year Att.			Long	TD
197628	693	24.8	74	0	1977 1		-3.0	_	0
197722	536	24.4	64	0	1979 1	13	13.0	13	0
1978 29	603	20.8	56	0	TOTALS 2	10	5.0	13	0
TOTALS79	1832	23.2	74	0					

SINGLE-GAME CAREER HIGHS

Regular-Season

Receptions — 4 (11/12/78 versus Green Bay) Yards Receiving — 60 (12/12/76 versus Washington) Longest Reception — 43t (12/12/76 versus Washington) TD Receptions — 1 (4 times, last 12/8/79)

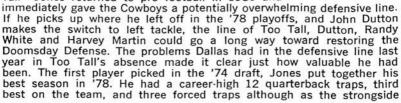
Playoffs

Receptions -2 (3 times, last 1/21/79 versus Pittsburgh) Yards Receiving -53 (1/15/78 versus Denver) Longest Reception -45t (1/15/78 versus Denver) TD Receptions -1 (twice, last 1/21/79 versus Pittsburgh)

Ed Jones ★ 72

DEFENSIVE END • TENNESSEE STATE • 6th YEAR
HT: 6-9 • WT: 270 • BORN: 2/23/51 • D-1A FOR '74

PRO: Following his much-publicized one-year hiatus to become a professional boxer, Ed "Too Tall" Jones returned to pro football in 1980 and



JONES, Cont.

(left) end his main responsibility was against the run. But it was in the playoffs for the second straight year that Jones rose to awesome heights with 19 tackles, two sacks and a fumble recovery in three games, including a team-leading seven tackles in Super Bowl XIII. The previous season in the playoffs Too Tall keyed the Doomsday II Defense en route to the Super Bowl XII championship with 23 tackles, two QB traps, two batted-down passes and two forced fumbles. "Usually I'm pretty much what you'd call a big-game player," Jones says. "I get up for a game like that a lot easier. When I do, I perform better." Jones started his career at weakside defensive end concentrating on the pass rush, then in his second season swapped positions with Martin and became the left end focusing on stopping the run. GAMES: 1974 (14), 1975 (14), 1976 (14), 1977 (14), 1978 (16). Total — 72.

COLLEGE: Jones was a two-time All-America at Tennessee State although he did not begin playing football until his senior year of high school in his hometown of Jackson, Tenn. He also played two years of college basketball. A college teammate dubbed Jones "Too Tall."

PERSONAL: A man of many talents, Edward Lee Jones is involved in numerous outside activities. He owns two custom tailor shops in Dallas and a talent agency that books music acts called Too Tall's Inc., which is operated by Ed's brother Clifford in their native Jackson, Tenn. Too Tall has acted in two movies and also dabbles in blues singing and photography.

JONES' COWBOYS RECORDS

Opponents' Fumble Recoveries					Pass Interceptions						
Year	No.	Yds.	Avg.	Long	TD	Year	No.	Yds.	Avg.	Long	TD
1975	1	0	0.0	0	0	1975	1	2	2.0	2	0
1976		0	0.0	Ō	0				ST. 35.	-	•
TOTALS	2	0	0.0	0	0						



Aaron Kyle ★ 25

CORNERBACK • WYOMING • 5th YEAR HT: 5-11 • WT: 185 • BORN: 4/6/54 • D-1 FOR '76

PRO: Aaron Kyle's steady progress at right cornerback was set back last year by bone spurs which developed in his left knee during training

camp. Without complaint Kyle played in all 16 games in his third season as a starter. He began with a flourish, intercepting two passes in a game for the first time in the season-opener at St. Louis (9/2). He also finished strong, helping to hold dangerous Harold Carmichael to one catch in the playoff-clinching triumph at Philadelphia (12/8). But the knee caused Aaron considerable pain and left him at less than 100 percent efficiency. The pain failed to subside during the off-season and the spurs finally were removed the first week of May. The only cornerback ever drafted by the Cowboys in the first round, Kyle played

KYLE, Cont.

on passing downs and received several weekly awards for his specialty teams play during his rookie season of '76. He also showed a flair for making big plays, blocking two punts and trapping opposing quarterbacks twice. The following year he earned the starting right cornerback job but missed four mid-season games with a fractured wrist, though he continued to play on special teams. Kyle returned to the lineup for the playoffs and performed well. In Super Bowl XII against Denver he had three tackles, including a key trap on a run from punt formation, an interception, and a fumble recovery that set up the game-clinching touchdown. In '78 Aaron shared the club lead in fumble recoveries with two, intercepted three passes in regular season and another in the playoffs against Atlanta. "During the latter part of the '78 season Aaron was playing the best he had played up to that time." Tom Landry says. "He was making big plays." GAMES: 1976 (14), 1977 (14), 1978 (16), 1979 (16). Total — 60.

COLLEGE: In '75 Kyle was an All-Western Athletic Conference selection and played in the East-West Shrine Bowl. A high school half-back and linebacker in his native Detroit, he played safety for the Wyoming Cowboys until his senior year when he was used at both corners because of his speed.

PERSONAL: Aaron Douglas Kyle and teammate Butch Johnson own a record store in Plano, northeast of Dallas, called "Good Vibes." A journalism major in college, Aaron has worked as a news and sports writer and an advertising copy writer in previous off-seasons. Aaron and wife Judy have a daughter, Ashley Dyanne (9/3/79).

KYLE'S COWBOYS TOTALS

Interceptions						Opponents' Fumble Recoveries						
Year	No.	Yds.	Avg.	Long	TD	Year	No.	Yds.	Avg.	Long	TD	
1977	1	9	9.0	9	0	1978	2	0	0	0	0	
1978 .	3	20	6.7	17	0							
1979 .	2	0	0.0	0	0							
TOTAL	S 6	29	4.8	17	0							

Scott Laidlaw ★ 35

FULLBACK • STANFORD • 6th YEAR HT: 6-0 • WT: 205 • BORN: 2/17/53 • D-14 FOR '75

PRO: Set to battle Robert Newhouse for the starting fullback job last year, Scott Laidlaw came up with a pulled left hamstring in training camp

and was unable to seriously challenge. But with Newhouse hobbled by a leg injury sustained in the season opener, Laidlaw and 'House became Tom Landry's play messengers through the first half of the season. Scott never was at full strength, however, because of a cyst behind his left knee, which was removed in January. Laidlaw has performed well when healthy, but injuries have been his bugaboo. He has

LAIDLAW, Cont.

undergone two knee operations, missed action with bruised ribs and suffered hamstring pulls in the past two training camps. Ironically, an injury to Newhouse in '78 gave Laidlaw a chance to make a big contribution in the Cowboys' surge toward Super Bowl XIII. Against Washington on Thanksgiving Day, his first start in two years, Laidlaw rushed for 122 yards and two touchdowns. He had a 59-yard run to set up a field goal and his 103 first-half yards marked the second time he surpassed 100 yards rushing in a half (also against Philadelphia 9/12/76, his only other 100-yard game, when he had 104 yards rushing and 66 yards receiving). Two weeks later against the Eagles Scott scored on a one-yard run and a 44-yard screen pass. In the playoffs Laidlaw rushed for 66 yards and two TDs against Atlanta and caught a four-yard scoring pass in the NFC championship game at Los Angeles. That gave him seven TDs in the six games leading to the Super Bowl. "Scott is a very good receiver and a smart performer who does a good job at fullback when he's healthy," Landry says. GAMES: 1975 (8), 1976 (13), 1977 (14), 1978 (16), 1979 (16), Total — 67.

COLLEGE: Playing in Stanford's pro-set offense, Laidlaw rushed for 1,300 yards and caught 80 passes in his final two seasons.

PERSONAL: Robert Scott Laidlaw, a Hawthorne, Calif., native, has a degree in architecture from Stanford. Last off-season he worked in commercial building design for Harwood K. Smith and Partners of Dallas. Scott and wife Michele own two dogs, two horses and a 240-acre farm 30 miles outside Dallas.

			LAI	DLAW	SU	OMBOIS IDIALS					
	R	Rushing Receiving									
Year	Att.	Yds.	Avg.	Long	TD	Year	No.	Yds.	Avg.	Long	TD
1975 1976 1977 1978	3 94 9 75	10 424 15 312 236	3.3 4.5 1.7 4.2 3.4	10 28 8 59 15	03033	1975	.38 . 5 . 6	100 325 60 108	9.1 8.6 12.0 18.0 4.9	25 26 18 44 12	11100
1979 TOTALS	69 250	236 997	3.4 4.0	15 59	9		.72	625	9.1	44	

SINGLE-GAME CAREER HIGHS

Regular-Season

Yards Rushing — 122 (11/23/77 versus Washington)
Rushing Attempts — 19 (9/12/76 versus Philadelphia)
Longest Run — 59 (11/23/78 versus Washington)
TD Rushing — 2 (3 times, last 9/30/79 versus Cincinnati)
Receptions — 7 (9/12/76 versus Philadelphia)
Yards Receiving — 66 (9/12/76 versus Philadelphia)
Longest Reception — 44t (12/10/78 versus Philadelphia)
TD Receiving — 1 (3 times, last 12/10/78 versus Philadelphia)

Playoffs

Yards Rushing — 66 (12/30/78 versus Atlanta) Rushing Attempts — 17 (12/30/78 versus Atlanta) Longest Run — 21 (12/30/78 versus Atlanta) TD Rushing — 2 (12/30/78 versus Atlanta) Receptions — 1 (twice, last 1/8/79 versus Los Angeles) Yards Receiving — 15 (12/30/78 versus Atlanta) Longest Reception — 15 (12/30/78 versus Atlanta) TD Receiving — 1 (1/8/79 versus Los Angeles)

D. D. Lewis ★ 50

LINEBACKER • MISSISSIPPI STATE • 12th YEAR HT: 6-1 • WT: 215 • BORN: 10/16/45 • D-6 FOR '68

PRO: One of the Cowboys' bigger defensive plays last year came at San Francisco (9/9) when D. D. Lewis intercepted a Steve DeBerg pass deep



in 49ers territory to set up the winning touchdown. After the game, in which Lewis was named Cowboys MVP for the third time in his career, DeBerg told him, "I never saw you, D.D." That's been the story of D. D. Lewis' professional football life, always playing well, seldom being noticed. In '77 Tom Landry said Lewis should have been All-Pro and in '78 he said D. D. deserved to be in the Pro Bowl but "an older player who works hard and improves has a tougher time catching the voters' attention than a younger player just coming on." Last year D. D. was the Cowboys' third leading tackler with a career-high 122 (62 primary). "He played very well all year," Landry said. "He was one of our most consistent players." Lewis became the weakside starter in '73 following four years as a backup to All-Pro Chuck Howley and special teams standout (D. D. spent '69 in military service). He has served as punt team snapper and backup punter and in '77 and '78 was a defensive co-captain. D. D. has played some of his best games in the playoffs. The only time he's picked off two passes in one game came in the '75 NFC championship game at Los Angeles (1/4/76) when he intercepted two passes for 20 yards. He was outstanding in the '77 playoffs with a pass interception and fumble recovery against Chicago and five tackles and a QB trap in Super Bowl XII. In Super Bowl XIII he had the Cowboys' only interception against Terry Bradshaw. Lewis' five Super Bowl appearances is a record shared by seven other players, and his 22 playoff game appearances is one behind the league record shared by Jethro Pugh and Larry Cole. GAMES: 1968 (14), 1970 (12), 1971 (14), 1972 (12), 1973 (14), 1974 (14), 1975 (14), 1976 (14), 1977 (13), 1978 (16), 1979 (16), Total — 153.

COLLEGE: Although on the small side for a linebacker at 200 (Continued on next page)

Scoring Kickoff Returns										
Year	TD P	AT F	G I	Pts.	Year	No.	Yds.	Avg.	Long	TD
1973	.1* ()	0	6	1971	1	15	15.0	15	0
*Recovered bloc	ked pu	nt in e	nd zoi	ne.	Oppone	nts' F	umble	Reco	veries	
Pass	Interce	ptions			Year	No.	Yds.	Avg.	Long	TD
Year No	. Yds	Avg.	Long	TD	1971	2	0	0.0	0	0
1971 1	. 0	0.0	0	0	1973	2	4	2.0	4	0
1972 1	15	15.0	15	0	1974	2	0	0.0	0	0
1974 2	45	22.5	27	0	1975	2	38	19.0	36	0
1977 1	29	29.0	29	0	1976	1	0	0.0	0	0
1979 2	8	4.0	5	0	1977	1	0	0.0	0	0
TOTALS 7	97	13.9	29	0	TOTALS	10	42	4.2	36	0

LEWIS, Cont.

pounds, Lewis earned All-America and Southeastern Conference player of the year honors in '67. He was a two-time All-SEC selection described by one scout "as pound-for-pound maybe the best player in the country."

PERSONAL: Dwight Douglas Lewis, a Knoxville, Tenn., native, was named for a pair of famous World War II generals. Two years ago D. D. opened a new business, D. D. Lewis Carpets in Garland, Texas. D. D. is a national spokesman for Boys Club of America and in '78 the Knoxville Boys Club established the D. D. Lewis Fund for Needy Children. D. D. and wife Margaret also serve as honorary chairmen of the American Cancer Society blood drive in Dallas. The Lewis' have two daughters, Melna (10/17/69) and Victoria (11/17/75).



Burton Lawless ★ 66

GUARD • FLORIDA • 6th YEAR HT: 6-4 • WT: 255 • BORN: 11/1/53 • D-2 FOR '75

PRO: Burton Lawless provides the Cowboys excellent depth at guard. A former starter, Lawless gave way to the ever improving Tom Rafferty last

year and for the first time in his career did not see much offensive action, although he was a special teams regular. "Burton Lawless is a good, experienced player who's backed up the guard spots and should be able to continue to do that," Tom Landry says. The only one of 12 Cowboys rookies in '75 (the "Dirty Dozen") to win a starting job, Lawless was the first rookie since Ralph Neely in '65 to start on the Cowboys' offensive line. He also received all-rookie honors from UPI and the Pro Football Writers for his play at left guard. Challenged by Herbert Scott in '76, Lawless at first lost his starting spot then wound up alternating with Scott as a play messenger. In '77 an ankle injury contributed to Lawless becoming a backup, although he started four games at left guard and two at right because of injuries to Scott and John Fitzgerald. Although listed as a backup right guard to Rafferty in '78, Burton served as a play messenger with Rafferty and, according to line coach Jim Myers, had his best year since '75, particularly pass blocking. GAMES: 1975 (14), 1976 (14), 1977 (14), 1978 (16), 1979 (15). Total — 73.

COLLEGE: Lawless made All-Southeastern Conference and several All-America teams after moving from tight end to guard.

PERSONAL: Richard Burton Lawless and wife Sarah own a ranch in Groesbeck, Texas, 100 miles south of Dallas, and hope to raise cattle. Last off-season Burton worked in sales and delivery for Flatt Stationers, an office and school supplies company in Mexia, near Groesbeck.

Wade Manning ★ 22

CORNERBACK • OHIO STATE • 2nd YEAR
HT: 5-11 • WT: 190 • BORN: 7/25/55 • FA FOR '79

PRO: Has there ever been an NFL player with

a more unusual background than Wade Manning? His first year out of high school he worked for an engineering firm as a clerk and draftsman, followed by a year at Cleveland's John Carroll University. He transferred to Ohio State on an engineering scholarship, earned a baseball scholarship as a walk-on and played three years in center field for the Buckeyes, receiving All-Big Ten honors as a senior. Then, without having played football since he was a 5-1, 135-pound high school safety, Manning signed with the Cowboys as a free agent last year and made the club as a kick return specialist and backup cornerback. "The reason I'm here is that I knew the Cowboys had a reputation of taking people from other sports and working with them," Manning says. Capitalizing on his great speed. Manning showed flashes of brilliance as a kick returner. In pre-season he averaged a whopping 14.6 yards on 15 punt returns, including a 62-yarder against Pittsburgh (8/25) to set up a Dallas touchdown and seal his spot on the team. In the season opener the next week at St. Louis (9/2) Wade raced 47 yards with a kickoff late in the game, allowing the Cowboys to drive for the winning field goal. A stretched hamstring tendon above his left knee suffered at San Francisco in the second game hobbled Manning and he was placed on injured reserve after the fifth game. He was reactivated to replace Thomas Henderson for the 13th game and in the playoff-clinching victory at Philadelphia (12/8) Wade returned a punt 17 yards, the Cowboys' longest of the year, to the Dallas 44 to set up the winning touchdown drive. "For an inexperienced guy, Manning has great moves," Tom Landry says. GAMES: 1979 (9).

COLLEGE: A three-year center fielder for Ohio State, Manning batted .325 with a team-leading six home runs and a school-record 23 (of 25) stolen bases to earn All-Big Ten honors in his senior year. He stole 44 bases in his career. He was drafted by the Cleveland Indians out of Shaker Heights High School and by the Pittsburgh Pirates in '76.

PERSONAL: Wade Ronald Arthur Manning was born in Meadville, Pa., but was raised in Shaker Heights, Ohio. During the off-season he worked in Dallas for The Chapman Company in financial services and also for Massachusetts Mutual Life Insurance Company. Wade and wife Emma Jean were married May 22, 1980.

MANNING'S COWBOYS TOTALS

Punt Returns				Kickoff Returns							
Year	No.	Yds.	Avg.	Long	TD	Year	No.	Yds.	Avg.	Long	TD
1979	10	55	5.5	17	0	1979	7	145	20.7	47	0



Harvey Martin ★ 79

DEFENSIVE END • EAST TEXAS STATE • 8th YEAR
HT: 6-5 • WT: 250 • BORN: 11/16/50 • D-3 FOR '73

PRO: The key to the Cowboys' vaunted pass rush for the past seven years has been Harvey Martin. Swooping in from his right end position.

Martin has led or co-led the Cowboys in quarterback traps in each of those seven seasons, averaging 13.1 per year for a total of 92 (from '73-'79, 9-10-10-15-23-16-9). Last year, rebounding from an injury-plagued '78 season, Harvey developed a new inside rush to compliment his feared outside speed rush, which opponents were concentrating on taking away. "Every lineman I faced was surprised," Martin says. "You can imagine. They've seen one Harvey Martin for so long. and now they see another. You can see it in their eyes." In earning his fourth straight Pro Bowl trip, Martin was in on 89 tackles (50 primary) and contributed a pair of clutch performances to preserve two victories. His fourth-quarter sack of Steve DeBerg produced a gameclinching safety against San Francisco (9/9), and in the playoff-clinching victory at Philadelphia (12/8) Harvey had a sack and caused an incompletion with a hard rush on the Eagles' last series deep in Cowboys territory. Although he didn't miss a game in '78, leg and shoulder injuries hampered Martin throughout the season, in which he tied Randy White for the team lead in QB traps with 16. He had a big game in the NFC title contest at Los Angeles (1/7/79) with a teamleading seven tackles, a QB trap and a fumble recovery deep in Dallas territory in the fourth quarter. Harvey's '77 season was one of the greatest ever by an NFL defensive player - 85 tackles, a league-leading 23 traps, two fumble recoveries in the NFC title game, co-MVP with Rangy White in the Super Bowl after two traps and relentless pressure on Craig Morton, consensus all-pro and NFL defensive player of the year. A fiery competitor, Martin has been the Cowboys' emotional leader on the field. He served as defensive co-captain from '77-'79. "He's the spark plug on our team," Bob Breunig says. "He lifts every. one." GAMES: 1973 (14), 1974 (14), 1975 (13), 1976 (14), 1977 (14). 1978 (16), 1979 (16). Total - 101.

COLLEGE: Martin won NAIA, Football News and Associated Press All-America honors in 1972 when he helped steer East Texas State to the NAIA Division I championship. Harvey was named Lone Star Conference defensive player of the decade in June, '80.

PERSONAL: Harvey Banks Martin, a Dallas native and resident, is (Continued on next page)

MARTIN'S COWBOYS TOTALS

Opponents' Fumble Recoveries					Pass Interceptions						
Year 1973	No.			Long		Year 1976	No.	Yds.	Avg.	Long	TD
1974	2	ğ	4.5	6	ŏ	1978	1	Ž	7.7	7	ŏ
1977	2	9	1.8	6	0	TOTALS	2	7	3.5	7	0

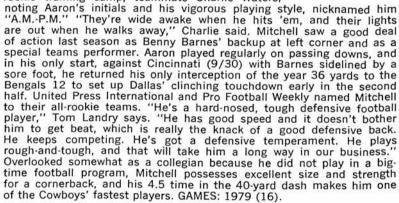
MARTIN, Cont.

one of the area's most popular sports personalities. His off-field pursuits are barbecue and broadcasting. He is a partner in two Dallas barbecue restaurants, Smokey John's and Smokey's Express (with Drew Pearson). Harvey was a commentator on ABC's 1980 SuperTeams competition in Hawaii. He is also a national radio voice for "7-11" stores and hosts a local radio sports show during the season.

Aaron Mitchell * 34

CORNERBACK • NEVADA-LAS VEGAS • 2nd YEAR HT: 6-1 • WT: 196 • BORN: 12/15/56 • D-2 FOR '79

PRO: It didn't take Aaron Mitchell much time to make an impression. Not long into Mitchell's rookie training camp, teammate Charlie Waters,



COLLEGE: Mitchell attended Morris Brown College in Atlanta, where he was All-Southern Intercollegiate Athletic Conference in '75, and College of the Canyons Junior College in Valencia, Calif., before transferring to Nevada-Las Vegas. A two-year starter at N-LV, Mitchell had eight interceptions and 21 pass-breakups.

PERSONAL: Aaron Templeton Mitchell, Jr., attended North Hollywood High School in his native Los Angeles. During the off-season he did promotional work for the Job Corps in Oklahoma and for the Census Bureau in Dallas. He also played with the Hoopsters, the Cowboys players' basketball team.

MITCHELL'S COWBOYS TOTALS

Pass Interceptions					Oppon	ents' Fu	ımble	Reco	veries		
Year	No.	Yds.	Avg.	Long	TD	Year				Long	
1979	1	36	36.0	36	0	1979	1	0	0.0	0	0



Robert Newhouse * 44

FULLBACK • HOUSTON • 9th YEAR HT: 5-10 • WT: 215 • BORN: 1/9/50 • D-2 FOR '72

PRO: Broken bones have marred each of the past two seasons for Robert Newhouse just when he seemed to be heading for a big year. In the

season-opener at St. Louis last year (9/2), Newhouse gained 108 yards and a touchdown, his fifth career 100-yard game. But late in the contest he suffered a stress fracture of his lower left leg. The break was not immediately discovered and Robert struggled through the next two games, missed games four and five, and did not regain his form until late in the season. Still, 'House became the Cowboys' third all-time leading rusher, finishing the year 822 yards behind No. 2 Calvin Hill (5,009). His biggest play came in the playoff-clinching victory at Philadelphia (12/8) when he raced 17 yards around right end for a third-

(Continued on next page)

		NEW	HOUS	E'S	COMB	OYS	TOTAL	S				
	Rushing							Rec	elving	:		
Year Att. 1972 28 1973 84 1974 124 1975 209 1976 116 1977 180 1978 140 1979 124 TOTALS 1005	Yds. 116 436 501 930 450 721 584 449 4187	Avg. 4.1 5.2 4.0 4.4 3.9 4.0 4.2 3.6 4.2	19 54 23 29 24 29 24 21 54	TD 1 1 3 2 3 3 8 3 24		1973 1974 1975 1976 1977		. 1 . 9 . 34 .15	Yds. 8 87 67 275 86 106 176 55 860	Avg. 8.0 9.7 7.4 8.1 5.7 6.6 8.8 7.9 7.7	Long 8 38 21 23 16 41 24 21 41	TD010001215
			К	icko	ff Ret	ırns						
	19	ear 972 973 OTAL		No.			30 26 30	TD 0 0 0				
					assing			12.12				
Year 1975	Att.	Co	mp. 1		is. 6	Pc 50		Int. 0	,	23.0	n.	TD 1

SINGLE-GAME CAREER HIGHS

Regular-Season

Yards Rushing — 124 (12/16/73 versus St. Louis)
Rushing Attempts — 23 (9/28/75 versus St. Louis)
Longest Run — 54 (11/18/73 versus Philadelphia)
TD Rushing — 2 (3 times, last 11/12/78 versus Green Bay)
Receptions — 6 (10/26/75 versus Philadelphia)
Yards Receiving — 53 (10/23/77 versus Philadelphia)
Longest Reception — 41 (10/23/77 versus Philadelphia)
TD Receiving — 1 (5 times, last 11/22/79 versus Houston)

Playoffs

Yards Rushing — 81 (1/1/78 versus Minnesota)
Rushing Attempts — 16 (3 times, last 12/26/77 versus Chicago)
Longest Run — 19 (twice, last 12/26/77 versus Chicago)
TD Rushing — 1 (1/1/78 versus Minnesota)
Receptions — 3 (1/15/78 versus Denver)
Yards Receiving — 25 (12/28/75 versus Minnesota)
Longest Reception — 14 (twice, last 12/19/76 versus Los Angeles)
TD Receiving — 0

NEWHOUSE, Cont.

quarter TD. In '78 Robert was enjoying one of his best seasons when a broken bone in his right leg struck him down against New Orleans (11/19), game 12. He missed the next three games, after playing in his first 96 straight as a pro. Still, 'House led the team in rushing TDs with eight and total TDs scored with 10, and in a key victory over Green Bay (11/12) he played the equivalent of a perfect game, receiving the highest grades ever by a Dallas running back in the coaches' film review. Besides rushing for 101 yards and two TDs (only the second time in club history two backs gained more than 100 yards in a game as Dorsett added 149) and catching four passes for 37 yards, Newhouse executed splendidly on run blocking, pass blocking, pass routes and fakes. That kind of consistency has been his trademark. The compactly built fullback has fumbled only seven times over the past four seasons (560 carries). He also has performed well in key games, such as Super Bowl XII when he tossed a 29-yard TD pass to Golden Richards to seal the victory over Denver. GAMES: 1972 (14), 1973 (14), 1974 (14), 1975 (14), 1976 (14), 1977 (14), 1978 (13), 1979 (14).

COLLEGE: En route to becoming Houston's all-time leading rusher (2,961), Newhouse set school records for yards rushing in a season (1,757) and carries (297) in '71. He averaged 6.4 yards per carry and scored 19 TDs in his career. Four times he rushed for more than 200 yards in a game, including 245 against Mississippi State in '69.

PERSONAL: Robert Fulton Newhouse and wife Nancy both were raised in the east Texas town of Hallsville. Robert has started his own pump business in Dallas, the All-Brand Pump Company, and he is studying for his master's in business administration at the University of Dallas. He and Nancy also have their real estate licenses. The Newhouses have three children, Roddrick Breon (5/21/75) and twin daughters Dawnyel and Shawntel (3/6/79).

Drew Pearson ★ 88

WIDE RECEIVER • TULSA • 8th YEAR
HT: 6-0 • WT: 183 • BORN: 1/12/51 • FA FOR '73

PRO: In the beginning he was overlooked, passed over by 26 NFL teams in the 1973 draft. Now he is among the most respected pass catch-

ers in the league. Although not particularly big or fast, Drew Pearson is often spectacular and always consistent. Three times he has been named All-Pro ('74, '76, '77). Three times he has been selected for the Pro Bowl (same seasons). Innumerable times he has come through in the clutch. "I live for the pressure situations," Pearson says. "I thrive under the gun. I WANT to catch the ball over the middle in heavy traffic. That's how I made my name." Explains Tom Landry, "We count on Drew so much for the clutch catches because he runs such

D. PEARSON, Cont.

disciplined routes and can catch all kinds of passes." Last year Pearson moved within 30 catches of Bob Hayes' career club record and became the only Cowboys receiver besides Hayes with two 1,000-yard seasons. Drew and Tony Hill also became the first pair of NFC (or old NFL) receivers to each catch 1,000 yards worth of passes in the same season. And with Tony Dorsett rushing for more than 1,000 yards, the Cowboys became the first NFL team ever to have three 1,000-yarders in a season. A starter since midway through his rookie year, Drew had his streak of playing in 100 straight games broken last year when he stretched left knee ligaments spiking the ball after his third TD catch against the Giants (12/2) and missed the next game. Drew led NFC pass catchers in '76 with 58 receptions and he holds club records for catching passes

(Continued on next page)

	DRE\	V PEAR	SON'S	COWBOYS TOT	ALS				
Red	eiving					hing			
Year No.	Yds. Ave	. Long	TD	Year .	Att. '	Yds.	Avg.	Long	TD
1973 22	388 17.	5 40	2	1974	. 3	6	2.0	22	0
1974 62	1087 17.		2	1975	. 1	11	11.0	11	Ō
1975 46	822 17.	9 46	8	1976	2	20	10.0	11	Ō
1976 58	806 13.		6	1977	2	22	11.0	11	
197748	870 18.		2 8 6 2	1978	. 3	29	9.7	33	ō
1978 44	714 16.		3 8	1979	3	27	9.0	33 33	000
197955	1026 18.		ã	TOTALS	14 1	15	8.2	33	ñ
TOTALS335	5713 17.		31						_
				3.01					
							COPPE	,	
Punt	Returns		TD		ellane: TD	PA.			Pte.
Year No.	Yds. Avg			Year	TD	PA.	T F	Ğ 1	Pts.
Year No. 1973 2	Yds. Avg 13 6.		TD 0	Year 1974	1*	PA.		Ğ 1	6
Year No. 1973 2	Yds. Avg 13 6. f Returns	5 13	0	Year 1974 1976	TD	P A .	Γ FΩ 0 0	G I	6
Year No. 1973 2	Yds. Ave 13 6. f Returns Yds. Av	5 13 g. Long	0	Year 1974 1976 TOTALS	TD 1• 2	PA 0	T F	G I	6
Year No. 1973 2 Kickof	Yds. Avg 13 6. f Returns	5 13 g. Long	0	Year 1974 1976	TD 1• 2	PA 0	T F	G I	6
Year No. 1973 2 Kickof Year No.	Yds. Ave 13 6. f Returns Yds. Av	5 13 g. Long	O TD O	Year 1974 1976 TOTALS	TD 1• 2	PA 0	T F	G I	6
Year No. 1973 2 Kickof Year No. 1973 7	Yds. Ave 13 6. f Returns Yds. Av 155 22.	5 13 z. Long I 26	0 TD 0 Pas	Year 1974 1976 TOTALS *Recovered	TD 1* 2 fumble	PA' 0 0 0 in er	r Fi	Ğ 1	6 6 12
Year No. 1973 2	Yds. Avg 13 6. f Returns Yds. Av 155 22.	5 13 g. Long	0 TD 0 Pas Yds	Year 1974 1976 TOTALS *Recovered t	TD 1• 2 fumble	PA' 0 0 0 in er	r Fi 0 0 nd zon Nyg. Gi	G } } e. n.	6
Year No. 1973 2 Kickof Year No. 1973 7	Yds. Avg 13 6. f Returns Yds. Av 155 22.	5 13 z. Long I 26	0 TD 0 Pas	Year 1974 1976 TOTALS *Recovered	TD 1* 2 fumble	PA' 0 0 0 in er	r Fi	G 1	6 6 12
Year No. 1973 2 Kickof Year No. 1973 7	Yds. Ave 13 6. f Returns Yds. Av 155 22.	5 13 z. Long I 26	0 TD 0 Pas	Year 1974 1976 TOTALS *Recovered	TD 1* 2 fumble	PA' 0 0 0 in er	r Fi	Ğ 1	6 6 12

SINGLE-GAME CAREER HIGHS

Regular-Season

Receptions – 10 (9/23/74 versus Philadelphia) Yards Receiving – 188 (10/6/75 versus Detroit) Longest Reception – 67 (11/27/77 versus Washington) TD Receptions – 3 (12/2/79 versus Giants)

Playoffs

Receptions — 5 (1/4/76 versus Los Angeles) Yards Receiving — 91 (12/28/75 versus Minnesota) Longest Reception — 83t (12/23/73 versus Los Angeles) TD Receptions — 2 (12/23/73 versus Los Angeles)

		Drew P	earson's	100-Yard G	iames		
Date 9/23/74	@ Phila		25 0	Date 10/16/77	Opponent Washington		
9/29 10/13 11/10	N.Y. Giants @ St. Louis S. Francisco	. 6 116 . 8 118 . 4 100	32 0 26 0 33 0	10/15/78 11/23	@ St. Louis Washington		25 0 53t 1
11/28	Washington .	5 108	50t 1	9/24/79	@ Cleveland		44 0
10/6/75 11/2	@ Detroit @ Wash,		46 2 32 1	11/4 11/18 11/22	@ N.Y. Gian @ Wash Houston	8 134	32t 1 35 2 56t 1
11/15/76	Buffalo	. 9 135	40 1	11/22			

D. PEARSON, Cont.

in 58 consecutive games between '74 and '78 and in each of the past 13 playoff games. Pearson owns three of the most memorable catches in club history — a) an 83-yard fourth-quarter TD reception to beat the Rams in the '73 playoffs, b) a 50-yard scoring catch in the closing seconds to beat Washington on Thanksgiving 1974 and c) the 50-yard "Hail Mary" in the final 20 seconds that beat Minnesota in the '75 playoffs. Drew served as an offensive co-captain in '77 and '78. GAMES: 1973 (14), 1974 (14), 1975 (14), 1976 (14), 1977 (14), 1978 (16), 1979 (15). Total — 101.

COLLEGE: As a senior Pearson caught a team-leading 33 passes for a run-oriented, 4-7 Tulsa team and received the university president's award as the team's "best spirited and most unselfish member." Drew succeeded Joe Theismann as quarterback at South River, N.J., High School but was converted to flanker at Tulsa.

PERSONAL: Drew Pearson is a national spokesman for the Distilled Spirits Council, which battles teenage alcohol abuse, and serves on the President's committee for the advancement of underprivileged youth. He is a partner with Harvey Martin in Smokey's Express barbecue restaurant in Dallas and during the season has a syndicated radio sports show. Drew founded the Cowboys players' off-season basketball team and is married to the daughter of former Harlem Globetrotters star Marques Haynes. Drew and Marsha Pearson have two daughters, Tori Nichole (7/23/74) and Britni Ja'Nae (8/6/79).

Preston Pearson ★ 26

RUNNING BACK • ILLINOIS • 14th YEAR HT: 6-1 • WT: 196 • BORN: 1/17/45 • FA FOR '75

PRO: The Cowboys' 35-34 victory over Washington last year (12/16) was memorable in many ways, including the vintage performance of Preston



Pearson. In demonstrating again why he is known as one of pro football's best receivers out of the backfield, Pearson caught five passes for 108 yards, mostly in crucial situations. He made a diving 26-yard touchdown catch at the end of the first half, and he had two catches for 47 yards in the Cowboys' final drive, including a 25-yarder to the Washington eight to set up the winning TD. "He has more moves than a wide receiver," Washington safety Mark Murphy said. Of Pearson's 26 receptions in '79, 23 accounted for first downs, including 16 third-down conversions. The dean of NFL running backs, Pearson did not even play college football, but Baltimore drafted him in the 12th round in '67. The Colts traded him with defensive back Ocie Austin to Pittsburgh in '70 for linebacker Ray May and a draft choice. Released by the Steelers shortly before the start of the '75 season, Pearson was signed by Dallas as a free agent and helped guide the Cowboys to Super Bowl X. Preston

P. PEARSON. Cont.

ī97<u>1</u> 197316 197412

held the starting tailback position from '75 until Tony Dorsett took over 10 games into the '77 season. Yet because of the shotgun formation and Pearson's receiving ability, Tom Landry has considered him a vital ingredient in the team's offensive success. In '77 Preston set the club receiving record for a running back with 46 catches, then broke it the next season with a team-leading 47. He is the only player to appear in Super Bowls with three different teams (Baltimore, Pittsburgh and (Continued on next page)

PEARSON'S	PITTSBURGH	TOTALS
	Buching	

		u51111118		_	
Year	Att.	Yds.			TD
1970	173	503		30	2
1971	131	605	4.6	27	0
1972	67	264		21	0
1973	132	554	4.2	47	2 4
1974	70	317	4.5	53	- 4
TOTAL	LS573	2243	3.9	53	8
. •		ceiving	~		
					TD
Year	No.		Avg.		TD
1970	6	71	11.8	18	0
1971	20	246		44	2
				15	~
1972	11	79	7.2		0
1973	11	173	15.7	36	2
1974	111	118	10.7	31	2
	LS59	687	11.6	44	4
IOIA	-			-7-7	-
	Kickof	f Retu	ırns		
Year	No.	Yds.	Avg.	Long	TD
1970	4	114		35	Õ
			29.3	77	
1971					Ō
1972	13	292	22.5	42	0
1973	16	308	19.3	28	0
1074	12	250	21 6	25	Ă

258 21.5 1157 22.6

PEARSON'S	BALTIMORE	TOTALS
-----------	-----------	--------

14	R	ushing			
Year	Att.	Yds.	Avg.	Long	TD
	19		4.1	13	-0
1969	24	81	3.4	īŏ	ŏ
TOTALS .		159	3.7	īš	ŏ
10	Re	ceiving			·
Year	No.	Yds.		Long	TD
	2		35.0	61	· 2
1969	4	64	16.0	37	õ
TOTALS .	6	134	22.3	61	ž
	Kicko	ff Retu	PRE		-
Year	No.	Yds.	Avg.	1	TD
1968	15	527	35.1	Long	ΤĎ
	31	706		102	2
	46	1/00	22.8	.51	ō
· · · · · · · · · ·	40	1233	26.8	102	2
DEADO	ONIC O				

PEARSON'S COWBOYS TOTALS

	R	ushing			
Year	Att.	Yds.	Avg.	Long	TD
1975	. 133	509	3.8	32	2
1976	. 68	233	3.4	ŽĪ	ī
1977		341	3.8	22	ī
1978		104	4.2	18	ō
1979		14	2.0	īĭ	7
TOTALS	322	1201	3.7	32	5
		celving		-	•
Year	No.	Yds.		Long	TD
	27		Avg.	49	- 2
	∴23	351	13.0	30	5
	46	316	13.7	36	Ā
		535		34	ñ
1070	47	526		26	ĭ
TOTALS ::	. 26	333	12.8	49	2 4 0 1 5
IOIALS	109	2061	12.2	43	_
Year	Kicko			1	TD
	No.	Yds.	Avg.		
1975	16	391	24.4	42	0

COWBOYS SINGLE-GAME CAREER HIGHS

Regular-Season

Yards Rushing — 101 (10/19/75 versus Green Bay)
Rushing Attempts — 16 (3 times, last 11/21/76 versus Atlanta)
Longest Run — 32 (10/19/75 versus Green Bay)
TD Rushing — 1 (5 times, last 10/7/79 versus Minnesota)
Receptions — 8 (12/7/75 versus St. Louis)
Yards Receiving — 109 (11/23/75 versus Philadelphia)
Longest Reception — 49 (11/23/75 versus Philadelphia)
TD Receiving — 2 (10/24/76 versus Chicago)

Playoffs

Yards Rushing — 43 (12/19/76 versus Los Angeles) Rushing Attempts — 13 (12/19/76 versus Los Angeles) Longest Run — 15 (12/19/76 versus Los Angeles) TD Rushing - 0
Receptions - 7 (1/4/76 versus Los Angeles) Yards Receiving — 123 (1/4/76 versus Los Angeles) Longest Reception — 32 (1/1/78 versus Minnesota) TD Receiving - 3 (1/4/76 versus Los Angeles)

P. PEARSON, Cont.

Dallas) and his five Super Bowl appearances is a record shared by seven other players. Pearson was Super Bowl XII's leading receiver with five catches for 37 yards against Denver. GAMES: 1967 (7/Balt.), 1968 (14), 1969 (14), 1970 (14/Pitt.), 1971 (14), 1972 (11), 1973 (14), 1974 (9), 1975 (14/Dal.), 1976 (10), 1977 (14), 1978 (16), 1979 (14). Total — 165 (68/Dal.)

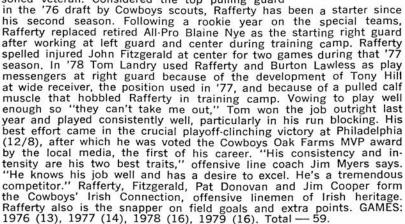
COLLEGE: Pearson earned All-Big 10 basketball honors at Illinois after making the team as a freshman walk-on.

PERSONAL: Preston James Pearson, a native of Freeport, III., has numerous business interests. Preston Pearson, Inc., is a Dallas novelty merchandising firm. He's also a marketing executive for Time, Inc.'s, national cable TV company, American Television and Communications Corporation, and founder and treasurer of Consolidated Management Enterprises, which represents professional athletes. Preston and wife Linda have two sons, Gregory (12/28/69) and Matthew (9/29/72).

Tom Rafferty ★ 64

GUARD • PENN STATE • 5th YEAR HT: 6-3 • WT: 250 • BORN: 8/2/54 • D-4 FOR '76

PRO: Despite having only four years in the NFL behind him, Tom Rafferty already is a seasoned veteran. Considered the top pulling guard



RAFFERTY, Cont.

COLLEGE: Tom was a four-year starting guard at Penn State, earning All-America honors from the Football News and Football Writers Association in 1975.

PERSONAL: Thomas Michael Rafferty was born in Syracuse and grew up in Manlius, N.Y., where he became a high school All-America in lacrosse in addition to playing football and basketball. Last offseason Tom worked as a mortgage investment analyst for Gulfco Capital Management in Dallas and studied toward his master's in business at the University of Dallas-Irving. Tom's wife's name is Donna.



Jay Saldi ★ 87

TIGHT END • SOUTH CAROLINA • 5th YEAR
HT: 6-3 • WT: 227 • BORN: 10/8/54 • FA FOR '76

PRO: After sitting out the last 11 games of

the '78 season with a broken right forearm, versatile Jay Saldi returned in '79 and once again gave the Cowboys' receiving corps a unique flexibility, "Jay runs the best routes around," tight ends coach Mike Ditka says. "He's got the unique situation of being something of a combination tight end-wide receiver. In fact, you would have to say he's almost a wide receiver with a tight end's size and blocking ability." Serving as a second tight end and sometimes as a third wide receiver, Saldi caught a career-best 14 passes last season, including a personal single-game high of four for 66 yards, including a 23-yard TD reception, against Los Angeles (10/14). Jay also had the distinction of catching Roger Staubach's last touchdown pass, a two-yarder that sent Dallas ahead in the fourth quarter of its playoff loss to Los Angeles. A free agent long-shot in '76. Jay first made his mark as a rugged special teams performer. Tom Landry called him the team's most improved player after '77 training camp and named Saldi special teams captain, a post he held until he was hurt the following season against St. Louis (9/24). Jay contributed a number of big plays in '77. He scored three touchdowns, two by air and one by sliding eight yards on his back with a fumbled Giants punt. (A native of the New York City area, Jay has scored two of his career six touchdowns at Giants Stadium.) He set up the winning TD at Philadelphia (10/23) by blocking a punt that Charlie Waters ran in. and he had a key fumble recovery on a punt in the '77 NFC champion-ship game against Minnesota (1/1). "Jay's a fine overall football player," Landry says. "He's utilized in so many ways. We used him more last year than we had in the past, and he helped us quite a bit." GAMES: 1976 (14), 1977 (14), 1978 (4), 1979 (16). Total — 59.

COLLEGE: Saldi began his South Carolina career as a 205-pound defensive end after becoming a high-school All-America linebacker at White Plains, N.Y. Later switched to tight end, he caught just 15 passes

SALDI, Cont.

in his career, but impressed the Cowboys with his overall athletic ability.

PERSONAL: John Jay Saldi IV (pronounced (SAL-dee) coaches the Hoopsters, the Cowboys players' off-season basketball team, which compiled a 28-5 record in '80. In '79 Jay starred in a Dallas-produced film called "Squezze Play" with Too Tall Jones, Drew Pearson and Thomas Henderson. Jay and wife Brenda were married Jan. 26.

		S	ALDI'S	COW	BOYS TOTALS	3				
	Receivin	g				Kicko	ff Retu	irns		
Year No. 1976	o. Yds. 1 6 1 108 3 8 4 181 9 303	Avg. 6.0 9.8 2.7 12.9 10.4	23 5 23 23 23	TD 0 2 2 1 5	Year 1976 1978 TOTALS .	No. 1 1 2	Yds. 9 0 9	9.0 0.0 4.5	9 0 9	TD 0 0
Year Att. 1976	Rushing Yds. 1 19		Long 19	D	Year 1977	umble No.			Long 8	TD 1

SINGLE-GAME CAREER HIGHS

Regular-Season

Receptions — 4 (10/14/79 versus Los Angeles)
Yards Receiving — 66 (10/14/79 versus Los Angeles)
Longest Reception — 23t (twice, last 10/14/79 versus Los Angeles)
TD Receptions — 1 (5 times, last 10/14/79 versus Los Angeles)

Playoffs

Receptions – 2 (12/30/79 versus Los Angeles) Yards Receiving – 17 (12/30/79 versus Los Angeles) Longest Reception – 15 (12/30/79 versus Los Angeles) TD Receptions – 1 (12/30/79 versus Los Angeles)

Herbert Scott ★ 68

GUARD • VIRGINIA UNION • 6th YEAR HT: 6-2 • WT: 252 • BORN: 1/18/53 • D-13 FOR '75

PRO: Low-keyed and soft-spoken though he


might be, Herbert Scott is steady, dependable and well on his way to becoming one of the best at what he does. Rising from the obscurity of being a 13th-round draft pick from Virginia Union, Scott barely made the team in '75, but he won the regular left guard position the following year and has been collecting a host of honors since 1978. Scott was named first-team All-NFC by United Press International that season. Last year he earned his first Pro Bowl berth, received All-NFC honors from UPI again plus the Sporting News, and was named to the Sports Illustrated All-Pro team. That quiet demeanor obviously hides an aggressive football personality. Herbert is regarded as the Cowboys' best open field blocker, consistently ranks at or near the top as a pass blocker and is seldom penalized. "He had his best year yet," offensive line coach Jim Myers said. "He's worked very hard and really improved every year." Herbert

SCOTT, Cont.

was not bothered the past two seasons by the hamstring problems that plagued him in the past. Although he did not miss any games in '76, Scott spent the latter part of the season as a play messenger with Burton Lawless. In '77 the painful hamstring injury cost Herbert four starts and half of two other games. Although Pat Donovan and he currently are the club's most decorated offensive linemen, Scott remains unconcerned about personal honors. "I usually get my satisfaction when the running backs get the recognition," he states. GAMES: 1975 (14), 1976 (14), 1977 (11), 1978 (16), 1979 (16). Total — 71.

COLLEGE: Scott was a versatile offensive performer at Virginia Union, playing guard, tackle and tight end. He also was a top shot putter for the track team.

PERSONAL: Herbert Carnell Scott, Jr., was employed last off-season by A. L. Williams & Associates, a Dallas financial planning firm. He also has been a school teacher in his native Virginia Beach, Va. Herb has a unique hobby — gospel singing. Herbert's wife Gayle is a counselor at the University of Texas Southwestern Medical School.



Rafael Septien * 1

KICKER • SOUTHWEST LOUISIANA • 4th YEAR HT: 5-9 • WT: 171 • BORN: 12/12/53 • FA FOR '78

PRO: Although he went through three holders last year (Waters, Carano and D. White), Rafael Septien had his most consistent season in '79,

including two late game-winning field goals. "Rafael was much improved last year over the previous year," Tom Landry says. "He was more consistent in his kicking and his stroke." The NFC's third leading scorer last year, Septien twice equaled his career best of three field goals in a game, and both times he won the game with dramatic kicks. In the season-opener at St. Louis (9/2), he converted a 22-yarder off the left upright with 1:16 left to pull out a 22-21 victory. At Giants Stadium (11/4) his 22-yarder with three seconds remaining gave Dallas a 16-14 triumph. (In pre-season Septien booted a 47-yarder with six seconds to go to beat Pittsburgh 16-14.) Septien hit 51-yarders. his personal best, against San Francisco (9/9) and St. Louis (10/21). He again was very accurate inside the 40, hitting 14-of-18 tries to raise his career mark in that range to 43-of-52 (83 percent). Drafted by New Orleans in the 10th round in '77, Septien was released during training camp and signed by Los Angeles. A consensus all-rookie selection and the NFC's fourth-leading scorer in '77, Septien was beaten out in '78 training camp by Frank Corral and released by the Rams after the final pre-season game. The Cowboys immediately signed Septien (8/30) to replace Efren Herrera, who had been traded that summer to Seattle. Rafael kicked a 47-yarder into the wind at 3:28 of overtime at St. Louis (10/15) to give the Cowboys a 24-21 victory, the most dramatic moment of his first Cowboys season. Also that year he converted two

SEPTIEN. Cont.

TOTALS

48-yarders and twice had three field goals in a game. GAMES: 1977 (14/L.A.), 1978 (16), 1979 (16). Total — 46 (32/Dal.)

COLLEGE: Septien earned All-Southland Conference honors the final two seasons of a three-year career at Southwest Louisiana.

PERSONAL: Jose Rafael Septien Michel (rah-fay-EL sep-tee-EN), a Mexico City native, is the son of Carlos Septien, a member of two Mexican World Cup soccer teams. Rafael is a celebrity in Mexico where he has appeared in movies, television commercials and on numerous magazine covers. One of the Cowboys' best all-around athletes, Septien won the '80 NFL Players Association racquetball tournament. Rafael and wife Linda were married Nov. 24, 1979. Their Dallas home was built by Cowboys safety Randy Hughes' company.

SEPTIEN'S RAMS TOTALS

SEPTIEN'S COWBOYS TOTALS Scoring

Scoring					Sco	ring		
Year TD PAT 1977 0 32-35	FG 18-30	Pts. 86	Year 1978 1979 TOTAI		TD 0 0 0	PAT 46-47 40-44 86-91	FG 16-26 19-29 35-55	94 97 191
	Fi	eld Goal	Accurac	y				
Year	1-19	20-29	30-39	40-49	50	+ T	otal	Pct.
1977 (Rams)	1.1	10-11	5-6	2-10	0-2	2 18	8-30	60.0
1978	2-3	8-8	3-5	3-10	0-0	0 1	6-26	61.5
1979	0-0	7-7	7-11	3-8	2-3	3 19	9-29	65.5
TOTALS	3-4	25-26	15-22	8-28	2-5	5 5	3-85	62.4

SINGLE-GAME CAREER HIGHS

Regular-Season Points - 13 (11/23/78 versus Washington) Field Goals – 3 (6 times, 4 with Dallas, last 11/4/79 versus Giants) Longest Field Goal – 51 (twice, last 10/21/79 versus St. Louis) Extra Points - 6 (11/12/78 versus Green Bay)

Playoffs Points - 9 (12/30/78 versus Atlanta) Field Goals — 2 (12/30/78 versus Atlanta) Longest Field Goal — 48 (12/30/78 versus Atlanta) Extra Points - 4 (1/21/79 versus Pittsburgh)

Robert Shaw ★ 52

2nd YEAR CENTER TENNESSEE HT: 6-4 • WT: 260 • BORN: 10/15/56 • D-1 FOR '79

PRO: Robert Shaw was the first center ever to be named a first-round draft choice by the Cowboys and the first offensive lineman to be the

team's No. 1 pick since guard John Niland in 1966. A bit undersized in his rookie year at about 240-245 pounds, Shaw worked diligently in the off-season both at the practice field and the dinner table, and he got his weight up to 260. Last season Shaw played regularly on the special teams and started one game at center when John Fitzgerald was injured. Fitzgerald hurt a knee in the first half at Washington (11/18) and Shaw performed well through the remainder of the game.

SHAW, Cont.

earning the starting berth the following game, Thanksgiving Day, against Houston (11/22), while Fitzgerald recovered. Shaw handled himself competently against Houston's tough veteran nose tackle, Curly Culp, giving the Cowboys encouragement for the future. "Curly stymied me a couple of times on running plays," Shaw said. "I thought I did all right in the first half, a lot better in the second. I don't think I made many mistakes. Curly didn't get any sacks and he didn't have too many tackles, and he's supposed to be one of the best." Says offensive line coach Jim Myers, "Shaw's three best traits are desire, quickness and aggressiveness. He's a fighter and a worker." GAMES: 1979 (16).

COLLEGE: A three-year starter who co-captained the Volunteers as a senior, Shaw earned All-Southeastern Conference honors the final two seasons and started in both the East-West Shrine game and Senior Bowl. He was named second-team All-America by the Newspaper Enterprise Association in '78.

PERSONAL: Born in Tuscaloosa, Ala., Robert Leslie Shaw graduated from Wheeler High School in Georgia where, in addition to playing football and becoming state lineman of the year, he also played basketball and swam competitively. Robert was married Dec. 15, 1979 (Elizabeth) and in the off-season worked for Barnes Manufacturing in Dallas building roof trusses.



Ron Springs ★ 20

FULLBACK • OHIO STATE • 2nd YEAR HT: 6-1 • WT: 210 • BORN: 11/4/56 • D-5C FOR '79

PRO: Based on his rookie performance, Ron Springs may turn out to be one of the Cowboys' best bargains ever. A disappointing college senior

year marred by a knee injury caused pro scouts to downgrade Springs. But the Cowboys took a chance late in the fifth round and made him the 167th player chosen in the '79 draft. Springs came through better than anyone expected, filling in exceptionally well at tailback in three victories when Tony Dorsett was injured. In the season-opener at St. Louis (9/2) Ron rushed for 30 yards, caught two passes and threw a 30-vard TD pass to Tony Hill in the fourth quarter. Springs took over for Dorsett late in the first half at Philadelphia (12/8) and rushed for 62 yards, including 49 in the second half, as the Cowboys clinched a playoff berth. Then in the dramatic comeback victory over Washington (12/16) that won the NFC East championship, Springs rushed for 79 yards and one TD, and caught six passes for 58 yards, including a 26-yard TD reception late in the fourth-quarter rally. Because of his style - part power back, part breakaway threat, excellent receiver the Dallas coaching staff asked Springs to gain 10 pounds and move to fullback for 1980. "He's a tough, hard-nosed, slashing-type runner," Tom Landry says. "He has a knack for hitting the hole and is a strong, powerful runner. He also has good speed and catches the ball well.

SPRINGS, Cont.

Ron led the Cowboys in kickoff returns in '79. GAMES: 1979 (16).

COLLEGE: Springs was the Junior College player of the year in '76 at Coffeyville, Kan., J.C. after rushing for 1,800 yards and 25 touchdowns. He led Ohio State in rushing and receiving as a junior with 1,166 yards on the ground and another 90 on 16 receptions. He managed 585 yards rushing in his injury-plagued senior year. Springs also ran sprint relays for the Buckeyes track team.

PERSONAL: Ronald Edward Springs is a most enterprising young man. His endeavors have included volunteering his time to the Dallas Society for Crippled Children and the Easter Seals, promoting two Ron Springs disco parties, signing a contract to do public relations for John's Jeans of Texas, Arkansas and Oklahoma, and working for the Dallas NBC affiliate (KXAS) as a sports reporter. Ron is a native of Williamsburg, Va.

			SI	PRING	S' CC	OWBO	YS TO	TALS					
	Ru	ıshin							(icko	f Ret	urns		
Year 1979		Yds. 248	Avg. 3.7	Long 15	TD 2		Year 1979			Yds. 780		Long 70	TD 0
					Re	ceivin	g						
			Year		No.	Yds.	Avg.	Long	TD				
			1979		. 25	251	10.0	27	1				
					Pa	ssing							
Year		Att.	Co	mp.		ls.	Po		Int		Avg. G		TD
1979	 	. 3		1	30	0	33	.3	0		10.0	1	1

SINGLE-GAME CAREER HIGHS

Regular-Season
Yards Rushing — 79 (12/16/79 versus Washington)
Rushing Attempts — 20 (12/16/79 versus Washington)
Longest Run — 15 (10/7/79 versus Minnesota)
TD Rushing — 1 (twice, last 12/16/79 versus Washington)
Receptions — 6 (12/16/79 versus Washington)
Yards Receiving — 58 (12/16/79 versus Washington)
Longest Reception — 27 (12/2/79 versus Giants)
TD Receiving — 1 (12/16/79 versus Washington)

Playoffs
Yards Rushing — 20 (12/30/79 versus Los Angeles)
Rushing Attempts — 5 (12/30/79 versus Los Angeles)
Longest Run — 15 (12/30/79 versus Los Angeles)
TD Rushing — 1 (12/30/79 versus Los Angeles)
Receptions — 1 (12/30/79 versus Los Angeles)
Yards Receiving — 2 (12/30/79 versus Los Angeles)
Longest Reception — 2 (12/30/79 versus Los Angeles)

Dave Stalls * 65

DEFENSIVE TACKLE • NORTHERN COLORADO • 4th YEAR
HT: 6-4 • WT: 255 • BORN: 9/19/55 • D-7 FOR '77

PRO: For all of his relatively brief career,
Dave Stalls has been the underdog who keeps
doing things no one expects. He made the team
in '77 despite not being a high draft choice, not playing big-time



STALLS, Cont.

college football and not being very big for a defensive lineman at 235 pounds. In '78 he pleasantly surprised everyone by emerging as a fine third-down pass rushing specialist spelling Jethro Pugh or Larry Cole at left tackle. Using his exceptional quickness, he produced four QB traps (fourth best on the team), assisted on another and had a trap for a nine-yard loss in the NFC championship game at Los Angeles. Last year he unexpectedly won the starting left tackle position in pre-season and started the first 12 games until John Dutton took over at left end and Cole was moved back to left tackle. Despite that disappointment, Stalls continued to assert himself on passing downs, finishing with five traps (tying Randy White for fourth best) and two assists. He had two traps in the Cowboys' key Dec. 2 victory over the Giants, including a crucial six-yard sack of Phil Simms on fourth down of a second-half goal line stand by Dallas. "I didn't like it from a personal standpoint because I'm a competitor," Stalls said of losing the starting job. "But if it helps us get to the Super Bowl I'm all for it. I'll keep my nose in there and hope to regain the starting role. I'm not giving up." Says Tom Landry, "Dave Stalls is a good, young, experienced lineman. He's helped us in third-down situations because he's a good pass rusher." GAMES: 1977 (11), 1978 (16), 1979 (16). TOTAL - 43.

COLLEGE: Stalls earned Little All-America honors at defensive tackle following his senior year in which he captained Northern Colorado's defense.

PERSONAL: David Milton Stalls is studying toward his master's degree in marine biology at California State-Long Beach, where he and wife Terri live in the off-season. Dave's specialty is shark behavioral research, a subject in which he plans to get his doctorate. He holds an undergraduate degree in zoology. He also belongs to the National Audubon Society. Dave was born in Madison, Wisc., and raised in Hamilton. Ohio.

STALLS' COWBOYS TOTALS
Opponents' Fumble Recoveries
Year No. Yds. Avg. Long TD
1979 1 0 0.0 0 0



Bruce Thornton ★ 77

DEFENSIVE LINEMAN • ILLINOIS • 2nd YEAR
HT: 6-5 • WT: 266 • BORN: 2/14/58 • D-8 FOR '79

PRO: Like a couple of noteworthy rookie predecessors, Bruce Thornton broke in with the Cowboys as a third-down pass rushing specialist.

"This is the way Harvey Martin and Too Tall Jones started," Thornton says. "It's fun because I just come in, get revved up and rush as hard as I can." And like Harvey and Too Tall as rookies, Thornton had people envisioning his future as an exciting one. Despite limited playing

THORNTON, Cont.

time, Thornton finished second to Martin last year in quarterback traps with six, plus two assisted traps, rushing from the strong (or left) end position. Showing speed and agility to go along with his obvious size and strength, Thornton beat out two defensive linemen drafted ahead of him to earn a spot on the team. His top effort came against Chicago (9/16) when he had two quarterback traps, batted down a pass and blocked an extra point attempt. Two weeks later against Cincinnati (9/30) Thornton intercepted a pass caused by Martin's pressure on QB Jack Thompson. "He was our best rookie lineman from the start," Tom Landry says. "He wanted to make it very badly. He had the aggressiveness and the competitiveness that you look for in a defender. I would say he probably has the best potential of all our backup linemen because of his size and speed." Thornton worked at both defensive end and tackle, and Landry planned to try him at both positions again in '80 to determine where Thornton performs best. GAMES: 1979 (16).

COLLEGE: Bruce led the Big 10 in quarterback sacks in '77 with 10, but was demoted to second-string in his senior year as Illinois went with a youth movement. Thornton's 32 career sacks placed him fifth on Illinois' all-time list. He was a two-time Academic All-Big 10 and a second-team Academic All-America.

PERSONAL: Bruce Edward Thornton, a Detroit native, turned down college scholarship offers for his saxophone playing to accept one for football. In the off-season Bruce worked in sales for Toyota of Irving. He also was married on April 5, 1980. His wife's name is Denise.

THORNTON'S COWBOYS TOTALS Pass Interceptions

Year No. Yds. Avg. Long TD 1979 1 3 3.0 3 0

Dennis Thurman ★ 32

SAFETY-CORNERBACK • SOUTHERN CAL • 3rd YEAR
HT: 5-11 • WT: 170 • BORN: 4/13/56 • D-11 FOR '78

PRO: Whatever Dennis Thurman lacks in size and speed, he makes up for in intelligence. A natural safety, his college position, Thurman made

the Cowboys as a long-shot in '78 at cornerback, although the long-term projection for him is at safety. "He has a great knack for the ball because he's smart and has a lot of good football sense," Tom Landry says. Thurman impressed teammate Charlie Waters from the start. "Dennis really studied our system, and he wanted to know WHY we did this or that," Waters said. "He asked such interesting questions that I thought, 'Hey, he's a player.' He just has this great feel for split-second analysis, that innate knack for being where the ball is."

THURMAN, Cont.

Dennis excelled on special teams during his rookie year, but he also got to play more than expected at cornerback when injuries hit Benny Barnes and Mark Washington. Thurman intercepted passes against Green Bay (11/12) and the New York Jets (12/17). He was voted the Cowboys' top special teams performer by the local media in Super Bowl XIII and the overall playoffs. His biggest play came when he recovered an onside kick that led to the Cowboys' final TD in the Super Bowl. Last season he regularly replaced linebacker D. D. Lewis on passing situations and started against Washington (12/16) at cornerback, although he also played strong safety, with Randy Hughes injured. In the divisional playoff game against Los Angeles he came up with a third-quarter interception, although the Cowboys failed to capitalize. GAMES: 1978 (16), 1979 (16). Total — 32.

COLLEGE: Thurman led the nation in interception return yardage in '76 with 180 yards on eight steals. He had 13 career interceptions, six pass break-ups, seven fumble recoveries and was a two-time consensus All-America safety.

PERSONAL: Dennis Lee Thurman has a degree in journalism and hopes for a career in broadcasting. The Santa Monica, Calif., native returned to Southern Cal in the off-season to take speech courses and to help coach defensive backs in the Trojans' spring practice. Other interests include working with underprivileged children and commercial banking.

THURMAN'S COWBOYS TOTALS

Pass In	terceptions			Kickoff Returns
Year No. 1978 2 1979 1 TOTALS 3	Yds. Avg. 35 17.5 0 0.0 35 17.5	23 0 23	TD 0 0	Year No. Yds. Avg. Long TD 1978 3 42 14.0 20 0
	Returns Yds. Avg. 0 0.0	Long 0	TD 0	Opponents' Fumble Recoveries Year No. Yds. Avg. Long TD 1979 1 0 0.0 0 0



Charlie Waters ★ 41

SAFETY • CLEMSON • 10th YEAR HT: 6-2 • WT: 200 • BORN: 9/10/48 • D-3 FOR '70

PRO: Maybe the biggest blow to the Cowboys' chances of returning to the Super Bowl last year came on the night of Aug. 12 in the Seattle King-

dome when strong safety Charlie Waters went down untouched with a torn ligament in his right knee. After playing in every Cowboys game of the decade — 128 straight — Waters, an All-Pro, was out for the '79 season. For the Cowboys, their defense was robbed of its heart and soul. "He studies probably more than any other member of the defense," Aaron Kyle says. "He knows what everyone — linebackers, linemen included — is supposed to do in every situation. With him

WATERS, Cont.

calling the plays in the secondary, it's easy not to worry about messing up an assignment." As soon as the cast came off, Charlie began working furiously to regain the form that has made him a two-time All-Pro selection ('77-'78) and three-time Pro Bowl choice ('76-'77-'78). "I want to be the best in the league," he says. "I don't want to go through the motions. I want to be All-Pro for the next three seasons." Waters started the new decade needing one interception to tie Cornell Green for second place on the Cowboys' all-time list. A big-game, bigplay performer, Waters first earned All-Pro recognition during the Cowboys' '77 Super Bowl championship season when, in addition to three interceptions, he blocked two punts and had a game-clinching TD run with a blocked punt at Philadelphia (10/23). He has been superb in the playoffs, including five Super Bowls, and he holds the NFL career playoff record for most interceptions with nine. Waters' three interceptions against Chicago (12/26/77) is an NFC divisional playoff game record, and his two interceptions and one fumble recovery sparked Dallas over the Rams in the '78 NFC championship game (1/7/79). Personable and popular, Charlie won the Oak Farms Favorite Cowboys contest in '78, the only player other than Roger Staubach to win the award in the past six years. Things weren't always so rosy for Charlie, who became the starting strong safety in '76. He spent his first six seasons bouncing sometimes less than triumphantly between cornerback and safetyman. GAMES: 1970 (14), 1971 (14), 1972 (14), 1973 (14), 1974 (14), 1975 (14), 1976 (14), 1977 (14), 1978 (16), 1979 (inj.). Total — 128.

(Continued on next page)

WATERS' COWBOYS TOTALS

	iterceptions			Opponents' Fumble Recoveries
Year No.	Yds. Avg.	Long	TD	Year No. Yds. Avg. Long TD
1970 5	45 9.0	20	0	1970 1 0 0.0 0 0
1971 2	37 18.5	30	0	1973 1 15 15.0 15 0
1972 6	132 22.0	56	1	1976 1 0 0.0 0 0
1973 5	112 22.4	44	Ō	1977 1 0 0.0 0 0
1974 2	26 13.0	24	Ō	TOTALS 4 15 3.8 15 0
1975 3	55 18.3	24 35 5 6	ĭ	
1976 3	6 2.0	- 5	ō	Punt Returns
1977 3	11 3.7	š	ŏ	Year No. Yds. Avg. Long TD
1978 4	61 15.3	ວວັ		1971 9 109 12.1 42 0
TOTALS33	485 14.7	22 56	0	1972 9 56 6.2 17 0
		30		1974 1 8 8.0 8 0
	ff Returns			1977 1 17 17.0 17 1
Year No.	Yds. Avg.	Long	TD	TOTALS 20 190 9.5 42 1
1970 1	6 6.0	6	0	*Returned Blocked Punt
1971 1	18 18.0	18	Ŏ	
1972 2	18 9.0	18	Ō	
1975 1	0.0	Ō	ō	
TOTALS 5	42 8.4	18	ŏ	

SINGLE-GAME CAREER HIGHS

Regular-Season

Interceptions — 2 (3 times, last 11/11/73 versus Giants)
Yards Interceptions — 56 (12/17/72 versus Giants)
Longest Return — 56 (12/17/72 versus Giants)
TD Interceptions — 1 (twice, last 12/13/75 versus Washington)

Playoffs

Interceptions — 3 (12/26/77 versus Chicago)
Yards Interceptions — 53 (12/26/77 versus Chicago)
Longest Return — 29 (1/8/79 versus Los Angeles)
TD Interceptions — 0

WATERS, Cont.

COLLEGE: Waters played quarterback at Clemson until his final 15 games when he was moved to wide receiver. He caught 68 passes, including 44 for 738 yards in '69, a school season record that stood until '77.

PERSONAL: Charles Tutan Waters was born in Miami, Fla., and raised in North Augusta, S.C. On May 9, 1980 he was elected to the South Carolina Athletic Hall of Fame, which honored him as the state's pro athlete of the year in '78. Among the projects developed and marketed by Charlie's company, ProMotion, is a new line of Willie Nelson western wear. Charlie and wife Rosie, a model-singer-actress, have a son, Jon Cody (12/16/77).



Danny White ★ 11

QUARTERBACK • ARIZONA STATE • 5th YEAR
HT: 6-2 • WT: 192 • BORN: 2/9/52 • D-3A FOR '74

PRO: "I have worked hard since I've been here just to get myself in the position for the oppor-

tunity to start," Danny White says. "I've got that opportunity right now." It came, after four years of waiting, on March 31 when White inherited the Cowboys' starting quarterback job upon the announcement of Roger Staubach's retirement. Staubach won't be easy to replace, but among White's teammates and coaches there's no lack of confidence in his ability. "Danny White has the experience and background to step in and play," Tom Landry says. "He is a very smart quarterback who understands our offense. And he has a lot of the same leadership qualities that Roger had." White proved himself under pressure twice in '78 when Staubach was injured. In the regular-season finale at the New York Jets (12/17) he completed 15-of-24 passes for 156 yards in a strong wind to lead Dallas to a 30-7 victory. Two weeks later in the divisional playoff against Atlanta (12/30) the Cowboys appeared doomed when Staubach was knocked out at the end of the first half with the Cowboys trailing 20-13. But White drove Dallas to two TDs in the second half, one on a two-yard pass to Jackie Smith, to pull out a 27-20 victory. White joined the Cowboys in '76 after two years with the World Football League's Memphis Southmen in which he completed 183-of-350 passes (52.3 percent) for 2,635 yards and 21 TDs. As a Cowboys rookie White threw two TD passes in a 31-21 victory over Chicago (10/24/76) after Staubach left with a hand injury. White had his best year punting last season, finishing second in the NFC and booming the fourth longest punt in club history, 73 yards against Los Angeles (10/14). But Landry was hoping to find a replacement to allow Danny to concentrate on quarterbacking, GAMES: 1976 (14), 1977 (14), 1978 (16), 1979 (16). Total -- 60.

D. WHITE, Cont.

COLLEGE: White set seven NCAA passing records in leading ASU to a three-year record of 32-4. Also a fine runner, he finished second in the nation in total offense in '73. Danny also played the infield for ASU's outstanding baseball team and was drafted by four major league teams.

PERSONAL: Wilford Daniel White is the son of former Arizona State All-America halfback Wilford "Whizzer" White, who played for the Chicago Bears in '51 and '52. A Mesa, Ariz., native, Danny works in the off-season in Dallas for David Albert Oil & Gas Company and Henry S. Miller Real Estate. Danny and wife Jo Lynn have three children—Ryan (4/26/73), Geoffrey (1/4/76) and Heather (9/3/78).

WHITE'S COWROVS TOTALS

	D L. I		0 001100	13 IOIAL				
2270 No. 1	Rushing				P	unting		
Year Att. 1976 6 1977 1 1978 5 1979 1 TOTALS 13	17 2. -2 -2. 7 1. 25 25.	8 14 0 - 4 4 0 25	TD 0 0 0 0 0 0 0	1977 1978 1979	No. 70 76 76	2690 3171 3076 3168	38.4 39.6 40.5 41.7	Long Blk. 54 2 57 2 56 1 73 0 73 5
			Passing	z.				
Year 1976	Att. 20	Com 13			Int.	Avg.Gn	. TD	Rating
1977 1978		4 20	35 215		1	3.5 6.32	0	10.4 65.3
1979		19 56			2	6.8	1 3	58.6 62.5

SINGLE-GAME CAREER HIGHS

Regular-Season

Pass Attempts - 24 (12/17/78 versus Jets) Completions - 15 (12/17/78 versus Jets) Yards Passing - 156 (12/17/78 versus Jets) Longest Completion - 56 (10/24/76 versus Chicago) TD Passes - 2 (10/24/76 versus Chicago) Interceptions - 2 (10/24/76 versus Chicago)

Playoffs

Pass Attempts — 20 (12/30/78 versus Atlanta) Completions — 10 (12/30/78 versus Atlanta) Yards Passing — 127 (12/30/78 versus Atlanta) Longest Completion — 24 (12/30/78 versus Atlanta) TD Passes — 1 (12/30/78 versus Atlanta) Interceptions — 1 (12/30/78 versus Atlanta)

Randy White ★ 54

DEFENSIVE TACKLE • MARYLAND • 6th YEAR
HT: 6-4 • WT: 250 • BORN: 1/15/53 • D-1A FOR '75

PRO: Tom Landry says any championship team needs a few "gamemakers," players of such singular talent they can single-handedly control

singular talent they can single-handedly control a game's outcome. Randy White is one such player. "The guy is phenomenal. He just doesn't have any bad games," Landry says. "They

R. WHITE, Cont.

can slow him down a little but they can't stop him." Statistics like number of tackles and quarterback traps are meaningless in White's case because, as defensive coordinator Ernie Stautner says, "Teams have to double and triple team Randy on pass rush. He gets so much attention from the opposing team that it just makes it easier for everybody else." The Cowboys' strongest player (he can bench-press 475 pounds), the one dubbed "Manster" (half man, half monster) by Charlie Waters, White was a unanimous All-Pro selection in '79 for the second straight season and also was voted to the Pro Bowl for the third consecutive year. Considering he became the starting right tackle only three years ago after two seasons as a backup linebacker (yes, he's quick too), that's an awful lot achieved in a relatively short time. Last season also had its share of frustration for Randy because of a right foot ligament he hurt in the 11th game against Philadelphia (11/12). The injury reduced his playing time and effectiveness the rest of the way and caused him to miss his first football game ever, Thanksgiving Day against Houston. He finished the season with five QB traps, including three in one game against St. Louis (10/21). He also had the key fumble recovery that began the Cowboys' dramatic two touchdown rally against Washington (12/16). In '78 White tied Harvey Martin for the team lead in QB traps with 16 and nearly led the club in solo tackles, an unheard of accomplishment for a defensive lineman, with 75, one less than team-leader Waters. He succeeded Martin as the Seagram's Seven Crowns of Sport defensive lineman of the year and was voted NFC defensive player of the year by United Press International and the Kansas City Committee of 101. In '77 Randy capped his first season at defensive tackle with an awesome performance in Super Bowl XII that earned him the game's co-MVP award with Martin. Says Waters, "He's the best football player I've ever seen. A coach's dream. All the accolades - strong, fast, determined, smart, a team player, a leader, a big-play guy. I get a lot of energy from him." GAMES: 1975 (14), 1976 (14), 1977 (14), 1978 (16), 1979 (15), Total — 73.

COLLEGE: A consensus All-America at defensive end in '74, White won the Outland Trophy and Vince Lombardi Award as college football's outstanding lineman that year. He was the second player chosen in the '75 draft.

PERSONAL: In the off-season Randy Lee White lives on his farm in Landenberg, Pa., near his hometown of Wilmington, Del. Randy and wife Vicki, a model, have a daughter, Jordan Leigh (5/6/79).

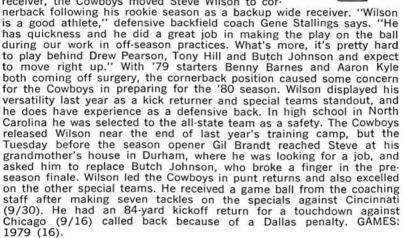
WHITE'S COWBOYS TOTALS

Opp	onents' F	umble	Reco	veries		Kickoff Returns								
Year				Long		Year	No.	Yds.	Avg.	Long	TD			
1975	2	0	0.0	0	0	1978	. 1	15	15.0	15	0			
1976	1	0	0.0	0	0									
	2	_		0	0									
1979	1	0	0.0	0	0									
TOTALS			0.0	0	0									

Steve Wilson ★ 81

CORNERBACK • HOWARD • 2nd YEAR
HT: 5-10 • WT: 192 • BORN: 8/24/57 • FA FOR '79

PRO: Looking to bolster an injury-weakened secondary and also to ease the logjam at wide receiver, the Cowboys moved Steve Wilson to cor-



COLLEGE: Wilson finished his four-year Howard career as the Washington, D.C., school's all-time leading receiver and kick returner. Steve caught 94 passes for 1,339 yards and 12 TDs, all Howard records. He earned All-Mid-Eastern Athletic Conference honors in '78.

PERSONAL: Steven Anthony Wilson, born in Los Angeles and raised in Durham, N.C., is the son of "Touchdown" Tommy Wilson, a two-time Pro Bowl running back during a six-year career with the Rams ('56-'61). In '56 Tom Wilson rushed for 223 yards against Green Bay, the Rams' single-game record until '71. He also played for the Browns and Vikings. Steve, who holds a degree in marketing, worked for Ryder Truck Rental in Dallas in the off-season.

WILSON'S COWBOYS TOTALS

Receiving							Punt	Retu	rns		
Year 1979			Avg. 25.3	Long 45	TD 0	Year 1979	No.	Yds. 236	Avg. 6.8	Long 13	TD 0

Kickoff Returns

Year No. Yds. Avg. Long TD 1979 19 328 17.2 26 0

THE ROOKIES

(1980 Draftees)





ROE

JONES

BILL ROE • Linebacker • Colorado
Ht: 6-3 • Wt: 230 • Born: 2/6/58 • D-3a

Without their first two draft choices for the first time since 1967, when their No. 1, No. 2 and two No. 5s went to Houston for the rights to tackle Ralph Neely, the Cowboys selected linebacker Bill Roe of Colorado with their first pick in the 1980 draft. Roe, the Big Eight's leading tackler last season and the first player in conference history to win defensive player-of-the-week honors two weeks in a row, was chosen with Chicago's third-round pick, obtained in the 1978 trading of wide receiver Golden Richards. The Cowboys traded their first two 1980 picks to Baltimore last October for John Dutton.

"To me the key to helping the team was Roe," Coach Tom Landry says. "Roe has good size, speed and intelligence. He's an impressive physical specimen. We're going to try him at strong linebacker first, let

him compete with others to try to firm up that position."

A two-year starter at an inside spot, Roe missed the final two games of his junior season with a right knee injury, which required surgery in the off-season. He missed spring practice and started slowly last season, but then came on strong in the second half of the year.

Last season Roe was credited with 162 tackles, including 10 for 53 yards in losses, three quarterback traps for 30 yards in losses and a team-leading three interceptions for 96 yards. In the last two games, when he earned his defensive player-of-the-week awards, Roe had 12 unassisted tackles and a trap against Kansas followed by 24 tackles (nine unassisted) and two interceptions against Kansas State. He also made 18 tackles against Missouri and returned an interception 69 yards for a touchdown against Nebraska. Roe was a business major at Colorado and in 1978 he won the school's heavyweight boxing champion-ship.

Born in South Bend, Ind., William Oliver Roe II attended Thornwood High School in South Holland, III., earning 10 letters in football,

basketball, track and baseball.

JAMES JONES • Running Back • Mississippi State
Ht: 5-10 • Wt: 201 • Born: 12/6/58 • D-3b

In James "Yogi" Jones, the Cowboys drafted a versatile offensive performer who can run, catch and throw. As a junior, Jones rushed for a team-leading 687 yards (5.3 per carry) and 10 touchdowns, caught 24 passes for 237 yards and three touchdowns, and completed two half-

back passes for 63 yards and two TDs. In his career he also returned eight kickoffs, including a 92-yarder for a touchdown last year against

Maryland.

After his fine junior season, however, the Vicksburg, Miss., native suffered strained right knee ligaments and missed the final seven games of his senior season. He finished with 202 yards rushing (5.5 per carry). For his career, Jones rushed for 1,416 yards (5.4 average) and 14 touchdowns, caught 29 passes for 274 yards and three touchdowns, completed 3-of-6 passes for 72 yards and two TDs and returned 24 kickoffs for a 21.2 yard average and one TD.

"He'll fit in the tailback slot behind Tony Dorsett," Landry says. "Where we picked up our thoughts on him was the year before when he ran from the 'l' (Mississippi State went to the 'wishbone' in '79). I think he's a pretty instinctive runner who might also figure as a kick returner. He turned in a lot of yardage and was impressive as a junior. You can't teach a back to run the football. He has the instincts or he

doesn't. Jones has them, although he's not a burner."

Jones' best games came in his junior year when he rushed for 162 yards (third highest single-game total in school history) on 30 carries against Louisiana State and for 114 yards and four touchdowns, including a 72-yard scoring run, on just 10 carries against Memphis State. He was the nation's seventh leading scorer that year with 13 touchdowns for 78 points. He was second-team All-SEC in both '78 wire service polls and was named first team Academic All-SEC that year.

KURT PETERSEN • Offensive Lineman • Missouri Ht: 6-4 • Wt: 251 • Born: 6/17/57 • D-4

Kurt Petersen started both at "stand-up" defensive end and defensive tackle for Missouri, but the Cowboys planned to try him as an offensive lineman. "I think he has the ability to play offense," Landry says. "That's the kind of lineman you like to pick, the kind that has a

two-way shot. We'll start him on offense."

Petersen made 53 tackles in '78 from his "stand-up" defensive end position, including nine for 30 yards in losses. His biggest play came when he teamed with linebacker Chris Garlich to stop Vagas Ferguson on fourth-down at the Missouri one-yard line in the Tigers' big upset of Notre Dame. Named a co-captain in '79, Petersen was moved to tackle to give Missouri more inside quickness. He had 63 tackles and tied for the team lead in fumble recoveries with four. He is a native of St. Louis.

GARY HOGEBOOM • Quarterback • Central Michigan Ht: 6-4 • Wt: 201 • Born: 8/21/58 • D-5

Gary Hogeboom (pronounced HOAG-ih-boom) was named the Mid American Conference player of the year in 1979 after leading Central Michigan to its first conference championship. A tall, strong-armed passer with the mobility necessary to run Central Michigan's triple option offense, Hogeboom led his team to a 19-2-1 record in his two years as a starter. In his career Hogeboom started 28 games and Central Michigan won 24. Despite directing a run-oriented offense, he had two straight 1,000-yard passing seasons. He passed for 3,088

career yards (208-of-395, 53 percent) and 19 touchdowns, and he

rushed for 957 yards and 16 TDs.

Hogeboom blossomed during the second half of his junior season, directing the Chippewas to victories in their last seven games as the offense averaged 413 yards and 34 points per game. In his senior year he completed 61 percent of his passes (92-of-150) for 1,404 yards and nine touchdowns. He holds the school's career total offense record of 4,045 yards. Hogeboom is from Grand Rapids, Mich.

TIMMY NEWSOME • Fullback • Winston-Salem Ht: 6-1 • Wt: 227 • Born: 5/17/58 • D-6

The leading rusher and scorer in the Central Intercollegiate Athletic Association (CIAA) the past three seasons, Timmy Newsome possesses size, strength and natural running ability in addition to his impressive credentials. In his four-year career, Newsome rushed for 3,843 yards (6.1 per carry) and 38 touchdowns. As a starter he picked up 908 yards and 14 TDs in '77, 1,377 yards (7.5 per carry) and 14 TDs in '78 and 987 yards and nine TDs in '79. He also caught 13 career passes for 156 yards and two touchdowns. His '78 rushing total was second among NCAA Division II rushers.

Newsome earned NAIA Division I first-team All-America honors the past two seasons and was voted CIAA Coaches player of the year in '79. He was the 1980 Black All-Star game's leading rusher with 80 yards on 12 carries, including a nine-yard touchdown, and he gained 44 yards on 11 carries in the Blue-Gray game. He grew up in Ahoskie,

N.C.

After rushing for 2,228 yards, including a 1,000-yard season in 1978, and setting a Clemson record for career touchdowns with 32, Lester Brown was drafted by the Cowboys and immediately converted to cornerback. "An excellent tailback, but he's not big enough to play that in our league," says Landry. "He runs a 4.6, which is awful quick. We talked to him about playing defense and he said he'll play any place we want him to play. We worked him out and running backward he looked pretty good. If he makes it, we'll have a very good, very fast athlete."

Brown rushed for 1,022 yards and 17 touchdowns in '78 to earn All-Atlantic Coast Conference honors and become the fourth leading scorer in the nation. He missed three games with cracked ribs in '79 when his rushing production fell to 605 yards. He is a native of Georgetown, S.C.

LARRY SAVAGE • Linebacker • Michigan State Ht: 6-3 • Wt: 221 • Born: 6/18/57 • D-8

A two-year starter and four-year letterman, Larry Savage was selected by the Cowboys as an outside linebacker prospect. "He has the size and speed we look for," Landry says. "He's also intelligent. That's where you start."

Savage missed most of his freshman year with a knee injury (no surgery) and received an extra year of eligibility. He played inside line-backer his first year before moving outside and earning a starting berth in his final two seasons. He recovered four opponent fumbles and intercepted three passes in '78 and was named All-Big Ten honorable mention (AP) in '79. Savage is from Warren, Ohio.

JACKIE FLOWERS • Wide Receiver • Florida State Ht: 6-1 • Wt: 194 • Born: 3/4/58 • D-9

Jackie Flowers led Florida State in receiving in '78 and '79. He finished his career as the school's fifth all-time leading receiver with 102 catches for 1,730 yards (17.0 per catch) and 15 touchdowns. Flowers totaled 43 receptions for 757 yards and seven TDs in his junior year, earning consensus honorable mention All-America honors. He had 37 catches for 622 yards and seven TDs in '79, winning consensus second team All-America honors. His best game last year during Florida State's 11-1 Orange Bowl season came against Memphis State when he caught nine passes for 117 yards and one TD. The Jackson-ville, Fla., native earned four letters.

MATTHEW TEAGUE • Linebacker • Prairie View A & M Ht: 6-4 • Wt: 231 • Born: 10/22/58 • D-10

A four-year starter at defensive left end, Matthew Teague impressed Cowboys scouts with his size, speed and agility. He was hampered somewhat by the fact Prairie View, a small school outside Houston, won only 12 games in his four years, including a 0-11 record in 1979. Teague played mostly in the offensive line at Alcee Fortier High School in his native New Orleans. The Cowboys projected him as a linebacker candidate.

GARY PADJEN • Linebacker • Arizona State Ht: 6-2 • Wt: 241 • Born: 7/2/58 • D-11

Gary Padjen developed a reputation as one of Arizona State's hardest hitters during his three seasons as starting middle linebacker. He was ASU's sixth leading tackler as a junior, then surprised last season by leading a club loaded with good linebackers with 123 tackles. Padjen was converted to linebacker as a sophomore after filling in surprisingly well at middle guard during his freshman season. The Salt Lake City native showed talent and durability by winning four letters.

NORM WELLS • Defensive Tackle • Northwestern Ht: 6-5 • Wt: 261 • Born: 9/8/57 • D-12

After going down with a season-ending knee injury in the first game of '78, Norm Wells came back to win the starting right tackle spot last season with his extra year of eligibility. He finished fifth on the team in tackles with 65, including four for losses of 14 yards, in his only year as a starter. He also had an interception which he returned for 12 yards. Exceptionally intelligent, he also possesses good strength and speed. He is from Warren, Mich.

Cowboys All-Time Roster

ASSISTANT COACHES

Allen, Ermal, 1962-79
Berry, Raymond, 1968
Dahms, Tom, 1960-62
Dimancheff, Babe, 1960-62
Dimancheff, Babe, 1960-62
Dimancheff, Babe, 1960-63
Ditka, Mike, 1973-79
Ecklund, Brad, 1960-63
Franklin, Bobby, 1968-72
Gillman, Sid, 1972
Hickey, Red, 1964
Hughes, Ed, 1973
Myers, Jim, 1962-79
Nolan, Dick, 1962-64
Reeves, Dan, 1970-79
Rolan, Dick, 1962-64
Reeves, Dan, 1970-79
Stallings, Gene, 1972-79
Stallings, Gene, 1972-79
Stautner, Ernie, 1966-79
Tubbs, Jerry, 1966-79
Ward, Bob, 1976-79

PLAYERS

Adderley, Herb, CB, Mich. St., 1970-72 Adkins, Margene, WR, Henderson J.C., 1970-71 1970-71
Alworth, Lance, WR, Arkansas, 1971-72
Andrie, George, DE, Marquette, 1962-72
Arneson, Jim, G-C, Arizona, 1973-74
Asher, Bob, T, Vanderbilt, 1970
Babb, Gene, LB-RB, Austin College, 1960-61
Babinecx, John, LB, Villanova, 1972-73
Baker, Sam, P-K, Oregon State, 1962-63
Barnes, Benny, CB, Stanford, 1972-79
Barnes, Gary, WR, Clemson, 1963
Barnes, Rodrigo, LB, Rice, 1973-74
Baynham, Craig, RB, Georgia Tech, 1967-69
Belden, Bob, QB, Notre Dame, 1969-70
Bercich, Bob, S, Michigan State, 1960-61 Belden, Bob, QB, Notre Dame, 1969-70 Bercich, Bob, S, Michigan State, 1960-61 Bethea, Larry, DE, Michigan St., 1978-79 Bielski, Dick, TE, Maryland, 1960-61 Bishop, Don, CB, CCLA, 1960-65 Blackwell, Alois, RB, Houston, 1978-79 Boeke, Jim, T, Heidelberg, 1964-67 Borden, Nate, DE, Indiana, 1960-61 Braatz, Tom, LB, Marquette, 1960 Bradfute, Byron, T. So. Miss., 1960-61 Bradfute, Byron, T, So. Miss., 1960-61 Breunig, Bob, LB, Arizona State, 1975-79 Brinson, Larry, RB, Florida, 1977-79 Brinson, Larry, RB, Florida, 1977-79
Brock, Clyde, DI, Utah State, 1962-63
Brown, Guy, LB, Houston, 1977-79
Brown, Otto, CB-S, Prairie View, 1969
Bullocks, Amos, RB, So. III., 1962-64
Burkett, Jackie, LB, Auburn, 1968-69
Butler, Bill, S, Chattanooga, 1960
Caffey, Lee Roy, LB, Texas A&M, 1971
Capone, Warren, LB, Louisiana State, 1975
Carano, Glenn, QB, Nevada-Las Vegas, 1977-79
Carrell, Buane, P. Elorida, State, 1974
Carrell, Buane, P. Elorida, State, 1974 1977-79

Carrell, Duane, P, Florida State, 1974
Clark, Mike, K, Texas A&M, 1968-71, 1973
Clark, Mike, K, Texas A&M, 1968-71, 1973
Clark, Milt, CB-S, Northwestern, 1967-69
Clarke, Frank, TE-WR, Colorado, 1960-67
Cole, Larry, DE-DI, Hawaii, 1968-79
Coleman, Ralph, LB, N. Car., A&T, 1972
Coleman, Ralph, LB, N. Car., A&T, 1972
Colvin, Jim, DT, Houston, 1964-66
Cone, Fred, K, Clemson, 1960
Connelly, Mike, C, Utah State, 1960-67
Conrad, Bobby Joe, WR, Texas A&M, 1969
Cooper, Jim, C-G, Temple, 1977-79

Cosbie, Doug, TE, Santa Clara, 1979
Cronin, Gene, DE, Pacific, 1960
Cvercko, Andy, G, Northwestern, 1961-62
Daniels, Dick, S, Pacific (Ore.), 1966-68
Davis, Donnie, WR, Southern, 1962
Davis, Sonny, LB, Baylor, 1961
Dennison, Doug, RB, Kutztown State, 1974-78
Davis, Sonny, LB, Baylor, 1961
Dennison, Doug, RB, Kutztown State, 1974-78
Deters, Harold, K, North Carolina St., 1967
Dial, Buddy, WR, Rice, 1964-66
Dickson, Paul, T, Baylor, 1960
Dickson, Paul, T, Baylor, 1960
Dickson, Paul, T, Baylor, 1960
Dickson, Pred, S, Pennsylvania, 1960
Donbling, Fred, S, Pennsylvania, 1960
Donolue, Leon, G, San Jose State, 1965-67
Donovan, Jim, WR, Iowa State, 1960-61
Dorsett, Tony, RB, Pittsburgh, 1977-79
Dorsett, Tony, RB, Pittsburgh, 1977-79
Douglas, Merrill, RB, Utah, 1961
Dowdle, Mike, RB-LB, Texas, 1960-62
Dugan, Fred, WR, Dayton, 1960
Dunn, Perry Lee, RB, Mississippi, 1964-65
DuPree, Bill Joe, TE, Michigan St., 1973-79
Dutton, John, DE, Nebraska, 1979
East, Ron, DT, Montana State, 1967-70 DuPree, Billy Joe, TE, Michigan St., 1973-7: Dutton, John, DE, Nebraska, 1979
East, Ron, DT, Montana State, 1967-70
Edwards, Dave, LB, Auburn, 1963-75
Eidson, Jim, G-C, Miss. State, 1976
Falls, Mike, G, Minnesota, 1960-61
Fisher, Ray, T, Eastern Illinois, 1960
Fitzgerald, John, G-C, Bost. Coll., 1971-79
Folkins, Lee, TE, Washington, 1962-64
Howers, Richmond, S, Tennessee 1969-71
Frank, Bill, T, Colorado, 1964
Frederick, Andy, T. New Mexico, 1977-79 Frederick, Andy, T., New Mexico, 1977-79 Fritsch, Toni, K, Vienna, Austria, 1971-73, Fritsch, Toni, K, Vienna, Austria, 1971-73, 1975
Frost, Ken, DI, Tennessee, 1961-62
Fry, Bob, T, Kentucky, 1960-64
Fugett, Joan, TE, Amherst, 1972-75
Gaechier, Mike, S, Oregon 1962-69
Garrison, Walt, RB, Okla. St., 1966-74
Gent, Pete, WR-TE, Mich. St., 1964-68
Gibbs, Sonny, QB, Texas Christian, 1963
Gonzaga, John, DE, no college, 1960
Granger, Charlie, T, Southern, 1961
Green, Allen, P-K, Mississippi, 1961
Green, Carnell, CB-S, Utah State, 1962-74
Gregory, Forrest, G-T, SMU, 1971
Gregory, Glynn, WR-CB-S, SMU, 1971
Gregory, Glynn, WR-CB-S, SMU, 1961-62
Grottkau, Bob, G, Oregon, 1961
Guy, Buzz, G, Duke, 1960
Hagen, Halvor, C-G, Weber State, 1969-70
Harnsen, Wayne, LB, Texas Western, 1960
Harris, Cliff, S, Ouachita, 1970-79
Harris, Jim, S, Oklahoma, 1961
Hayes, Bob, WR, Florida A&M, 1965-74
Hayes, Wendell, RB, Humbold State, 1963
Hays, Harold, LB, So. Miss., 1963-67
Healy, Don, DT, Maryland, 1960-61
Hegman, Mike, LB, Tennessee State, 1976-79
Heinrich, Don, QB, Washington, 1965
Heinrich, Don, QB, Washington, 1975-79 Heinrich, Don, QB, Washington, 1960 Heinrich, Don, QB, Washington, 1960 Henderson, Thomas, LB, Langston, 1975-79 Herchman, Bill, DT, Texas Tech, 1960-61 Herrera, Efren, K, UCLA, 1974, 1976-77 Hill, Calvin, RB, Yale, 1969-74 Hill, Tony, WR, Stanford, 1977-79 Homan Dannis WP, Alabama 1968-70 Homan, Dennis, WR, Alabama, 1968-70 Homan, Dennis, WR, Alabama, 1968-70 Houser, John, C-G, Redlands, 1960-61 Houston, Bill, WR, Jackson State, 1974 Howard, Percy, WR, Austin Peay, 1975

Howard, Ron, TE, Seattle, 1974-75 Howley, Chuck, LB, West Virginia, 1961-73 Howton, Bill, WR, Rice, 1960-63 Hoyem, Lynn, C-G, Long Beach, 1962-63 Hughes, Randy, S, Oklahoma, 1975-79 Humphrey, Buddy, QB, Baylor, 1961 Husmann, Ed, DT, Nebraska, 1960 Hutcherson, Ken, LB, Livingston State, 1974 Hutcher, Bruce, LB, New Hampshire, 1977-79 Isbell, Joe Bab, G, Houston, 1962-65 Jansen, Jim, RB, Iowa, 1976.
Jensen, Jim, RB, Iowa, 1976.
Johnson, Butch, WR, Cal-Riverside, 1976.79
Johnson, Mike, CB, Kansas, 1966-69
Johnson, Mitch, G, UCLA, 1965
Jones, Ed, DE, Tennessee State, 1974-78
Jordan, Lee Roy, LB, Alabama, 1963-76
Keller, Mike, LB, Michigan, 1972
Keller, Mike, CB, Michigan, 1972 Killian, Gene, G. Tennessee, 1974 Kiner, Steve, LB, Tennessee, 1970 Kowalczyk, Walt, RB, Michigan State, 1960 Kowalczyk, Walt, RB, Michigan State, 1960 Kupp, Jake, G, Washington, 1964-65 Kyle, Aaron, CB, Wyoming, 1976-79 Laidlaw, Scott, RB, Stanford, 1975-79 Lawless, Burton, G, Florida, 1975-79 LeBaron, Eddie, QB, Pacific, 1960-63 Lewis, D. D., LB, Miss. State, 1968-79 Lewis, Woodley, WR, Oregon, 1960 Lilly, Bob, DE-DT, Texas Christian, 1961-74 Lisrio, Tony, T. Tukes 1963-64, 1966-74 Liny, Bob, DE-DI, Jexas Christian, 1961-76. Liscio, Tony, T, Tulsa, 1963-64, 1966-71. Livingston, Warren, CB, Arizona, 1961-66. Lockett, J. W., RB, Central Okla., 1961-62. Logan, Obert, S, Trinity (Tex.), 1965-66. Longley, Clint, QB, Abilene Christian, 1974-75. Lothridge, Billy, P-QB, Georgia Tech, 1964 Maegle, Dick, S, Rice, 1961 Manders, Dave, C, Mich. State, 1964-66, 1968-74 Manning, Wade. CB Ohio State, 1979 Marsh, Amos, RB, Oregon State, 1961-64 Martin, Harvey, DE, East Texas St., 1973-79 Martin, Harvey, DE, East Texas St., 1973.79
Mathews, Ray, WR, Clemson, 1960
McCreary, Bob, T, Wake Forest, 1961
McDaniels, David, WR, Miss. Val., 1968
McDonald, Tommy, WR, Oklahoma, 1964
McIlhenny, Don, RB, SMU, 1960-61
Memmelaar, Dale, G, Wyoming, 1962-63
Meredith, Don, QB, SMU, 1960-68
Meyers, John, DT, Washington, 1962-63
Mitchell, Aaron, CB, Nevada-Las Vegas, 1979
Montgomer, Mile PRAWP, Kaps. St. 1072.7: Mitchell, Aaron, CB, Nevada-Las Vegas, 1979
Montgomery, Mike, RB-WR, Kans. St., 1972-73
Mooty, Jim, CB, Arkansas, 1960
Morgan, Dennis, RB, Western Illinois, 1974
Morton, Craig, QB, California, 1965-74
Murchison, Ola Lee, WR, Pacific, 1961
Neely, Ralph, G-T, Oklahoma, 1965-77
Newhouse, Robert, RB, Houston, 1972-79
Niland, John, G, Iowa, 1966-74
Nolan, Dick, S, Maryland, 1962
Norman, Pettis, TE, J. C. Smith, 1962-70
Norton, Jerry, S, SMU, 1962
Nutting, Ed, T, Georgia Tech, 1963
Nye, Blaine, G, Stanford, 1968-76
Overton, Jerry, S, Utah, 1963
Parks, Billy, WR, Long Beach State, 1972
Patera, Jack, LB, Oregon, 1960-61
Pearson, Drew, WR, Tulsa, 1973-79
Pearson, Preston, RB, Illinois, 1975-79 Pearson, Drew, WR, Tulsa, 1973-79
Pearson, Preston, RB, Illinois, 1975-79
Percival, Mac, K, Texas Tech, 1974
Perkins, Don, RB, New Mexico, 1961Peterson, Calvin, LB, UCLA, 1974-75
Pinder, Cyril, RB, Illinois, 1973
Poimboout, Lance, K, SW La., 1963
Porterfield, Garry, DE, Tulsa, 1965
Pugh, Jethro, DT, Eliz. City St., 1965-78
Putnam, Duane, G, Pacific, 1960 1961-68

Rafferty, Tom, G-C, Penn State, 1976-79
Randall, Tom, DG, Iowa State, 1978
Randle, Sonny, WR, Virginia, 1968
Reece, Beasley, CB-WR, N. Texas St., 1976
Reese, Guy, DI, SMU, 1962-63
Reeves, Dan, RB-QB, S. Car., 1965-72
Renfro, Mel, CB-RB-S, Oregon, 1964-77
Rentzel, Lance, WR, Oklahoma, 1967-70
Rhome, Jerry, QB, Tulsa, 1965-68
Richards, Golden, WR, Hawaii, 1973-78
Richardson, Gloster, WR, Jack. St., 1971
Ridgway, Colin, P-K, Lamar Tech, 1965
Ridlon, Jim, S, Syracuse, 1963-64
Roach, John, QB, SMU, 1964
Robinson, Larry, RB, Tennessee, 1973
Rucker, Reggie, WR, Boston U., 1970-71
Saldi, Jay, IE, South Carolina, 1976-79
Sandeman, Bill, DT, Pacific, 1966 Rafferty, Tom, G-C, Penn State, 1976-79 Sandeman, Bill, DT, Pacific, 1966 Sandeman, Bill, DT, Pacific, 1966 Schaum, Greg, DE, Michigan State, 1976 Schoenke, Ray, T. SMU, 1963-64 Scott, Herbert, G. Vrginia Union, 1975-79 Sellers, Ron, WR. Florida State, 1972 Septien, Rafael, K. SW Louisiana, 1978-79 Shaw, Robe-t, C. Tennessee. 1979 Sherr, Dave, P. SMU, 1960 Shy, Les, RB, Long Beach State, 1966-69 Simmons, Dave, LB, Georgia Tech, 1968 Smith, J. D., RB, N. Car. A&T, 1965-66 Smith, Jackie, TE, NW Louisiana, 1978 Smith, Jim Ray, G-1, Baylor, 1963-64 Smith, Tody, DE-DT, USC, 1971-72 Springs, Ron, RB, Ohio State, 1979 Stalls, Dave, DE, Northern Colorado, 1977-79
Staubach, Roger, QB, Navy, 1969-79
Steele, Robert, WR, N. Alabama, 1978
Steele, Robert, WR, N. Alabama, 1978
Stephens, Larry, DE, Texas, 1963-67
Stiger, Jim, RB, Washington, 1963-65
Stincic, Tom, LB, Michigan, 1969-71
Stokes, Sim, WR, Northern Arizona, 1967
Stowe, Otto, WR, lowa State, 1973
Strayhorn, Les, RB, East Carolina, 1973-74
Strynchula, Andy, DE, Penn State, 1968
Talbert, Don, DE-T, Texas, 1962, 1965, 1971
Thomas, Bill, RB, Boston College, 1972
Thomas, Duane, RB, W. Texas St., 1970-71
Thomas, Ike, CB, Bishop, 1971
Thornton, Bruce, DE-DT, Illinois, 1979 Stalls, Dave, DE, Northern Colorado, 1977-79 Thornton, Bruce, DE-DT, Illinois, 1979 Instraton, Bruce, DE-DT, Illinois, 1979 Thurman, Dennis, CB, USC, 1978-79 Toomay, Pat, DE, Vanderbilt, 1970-74 Townes, Willie, DE, Tulsa, 1966-68 Truax, Billy, TE, Louisiana State, 1971-73 Tubbs, Jerry, LB, Oklahoma, 1960-67 Van Raaphorst, Dick, K, Ohio State, 196-Villanueva, Danny, P-K, New Mex. St., 1965-67 1965-67
Walker, Louie, LB, Colorado State, 1974
Walker, Malcolm, C, Rice, 1966-69
Wallace, Rodney, G-T, New Mex., 1971-73
Walton, Bruce, G, UCLA, 1973-75
Washington, Mark, CB, Morgan St., 1970-78
Waters, Charlie, S-CB, Clemson, 1970-78
Wayt, Russell, LB, Rice, 1965
Welch, Claxton, RB, Oregon, 1969-71
White, Danny, QB-P, Arizona State, 1976-79
White, Randy, LB-DF Maryland, 1975-79 White, Randy, LB-DE, Maryland, 1975-79 Whitfield, A. D., RB, N. Texas St., 19 Whittingham, Fred, LB, Cal. Poly, 1969 Widby, Ron, P. Tennessee, 1968-71 Wilbur, John, T. Stanford, 1966-69 Williams, Joe, RB, Wyoming, 1971 Wilson, Steve, WR, Howard, 1979 Wisener, Gary, WR, Baylor, 1960 Woolsey, Rolly, CB-S, Boise State, 1975 Wright, Rayfield, TE-T, Ft. Valley St., 1967-79 Youmans, Maury, DE, Syracuse, 1964-65 Young, Charles, RB, N.C. State, 1974-76

Cowboys 1980 Rookie Roster

							HOW
	NAME PO	0S. I	HT. WT.			OLLEGE	ACQ.
	Allen, Jeff		-11 184 -5 259			ithern v Mexico State	FA FA
	Bledsoe, Curtis R	B 5	-11 214			Diego State	FA
	Bone, Jamie	B 6	-0 189	1/:	20/57 Wes	stern Ontario	FA
			·2 258 ·11 178	10,		bama	FA D-7
	Brown, Lester D Butler, Homer W Carson, Marion C Cason, Pat D	D 3	·11 178 ·2 192	1/;		mson	FA
	Carson, Marion	Ü 6	3 256	3/1		.n itucky State	FA
	Cason, Pat	B 6-	-0 173	9/1	19/58 Nev	ada-Las Vegas	FA
	Christian Terrence W	B 5-	11 189	4/1	13/58 So.	Carolina	FA
	Crowder. Dave r	iL 6-	·3 275 ·2 241			sissippi mi-Ohio	FA
	Dean, Roy w	R 6	0 183	5/2		nn-untu Dama	FA FA
	Dickerson, Anthony L	R 6- R 6-	2 214	6/9	3/57 SML	j	FA
	Dozier Ricky r	R 6-	0 181	6/8	3/55 Cen	tral Mississippi	FA FA
	Dudley, Steve n	L 6-	6 286 11 189	3/2		Jose State tern Oregon	FA
	England, ErnestL	B 6.		127	30/53 St.	lohn (Minn.)	FA
	Forme Por	R 6-		3/4	1/58 Flor	rida State	D-9
	Fowler, Dan	E 6-	5 236 4 256			nessee State	FA
	Glenn, Mike	L 6	3 257	71/		tucky 1 State	FA FA
	Grimmott District)L 6-)L 6- P 6- T 6-	2 195	1/2	25/57 East	ern Illinois	FA
i	Grinnell, Richard	T 6-	7 270	6/2	3/55 Illin	ois	FA
- 1	Adsoir, Martin D. Casson, Pat Casson, Pat Christian, Terrence W. C. Crowder, Dave C. Crowder, Dave C. Crowder, Dave C. Dearn, Roy W. Dickerson, Anthony L. Dickerson, Anthony L. Dickerson, Kricky C. Dudley, Steve D. England, Ermest L. Flowers, Jackie Flowers, Jackie Forge, Ron T. Fowler, Dan Sienn, Mike Cossett, Jeff Grimmett, Richard Grinnell, Elbert D. Hagen, Mike W. Harris, Mackel C. Helm, Mike L. Himid, Jim O. Hogan, Hoskin O. Diogan, Ho	R 6-		9/3	10/58 Win: 14/58 Cali	ston-Salem	FA FA
	Harris, Mackel C	B 6-	0 195	10/	9/57 Geor	fornia Lutheran rgia Tech	FÂ
	Helm, MikeL	B 6-	4 225	1/7	/57 Geor	rgia Tech	FA
i	Hogan, Hoskin	L 6-	5 244	10/	5/57 Wes	t Virginia	FA
1	Hogeboom, Gary D	B 6- B 6-	1 179	10/	24/57 Ft. H	lays (Kan.) tral Michigan	FA D-5
	Howlett, Jay	ĩ š	4 201 5 256	3/2	1/58 Cent 3/58 Holy	Cross	FA
	Mogan, Hoskin Q Hogeboom, Gary Q Howlett, Jay D Howlett, Jay D Johnson, Mike D Johnson, Mike D Johnson, Mike D Johnson, Johnes	B 5-	11 171	6/1	1/57 San.	Jose State	FA
Ī	Johnston, Mitchell o	L 6-	4 295 3 241	4/2	0/56 Kent	ucky State	FA FA
	ones, James R	B 5.	10 201		8/57 E. Ca 6/58 Miss	erolina Issippi State	D-3B
i	Celly Koven	B Ğ-	1 180	117	22/54 Norti	h Texas State	FA
i	conson, Mixe Dobinston, Mitchell O Chones, James R Chones, Mike D D Ceer, Bill O Cocklin, Ray Mancuso, Mike Q D Cocklin, Ray Mancuso, Mike Q Q McBrayer, Edward R McCail, Don D McCulloch, Robert P, Warphy Matt L L Vatale, Mike L L Vatale, Mike T L Warphy Marchy Marchy Marchy Mixer T Cocklin, Mixer Cocklin, Mixer Cocklin, Mixer Cocklin, Mixer Cocklin, Mixer Cocklin, Mixer Cocklin, Gary L L Wittard, Bob P, L Cocklin, Mixer Co	L 6-		4/1	9/58 Duke	1	FA FA
1	ocklin, Ray R	B 6	5 250 2 214	5/2 9/1	//5/ Colo: 2/57 New	rado State Mexico State	FA
i	Mancuso, MikeQ	B 6-	4 204	12/	26/57 Nebr	aska-Omaha	FÂ
i	McCall, Don	B 6-	D 184	4/2	2/57 Conc	ordia	FA
!	McCulloch, Robert P.	K 6-	11 192 3 210	3/1: 5/8	8/56 Wash /55 Arkar	nington State	FA FA
;	Murphy, MattL	B 6-	2 224	1/2	8/58 West	ern Michigan	FA
i	lewsome. Timmy	E 6-1	3 231	9/20	D/58 Mars	hall	FA
F	adjen, Gary L	B 6-1	1 227 2 241	5/1 7/2	7/58 Wins	ton-Salem na State	D-6 D-11
	etersen, Kurt 0	L 6-4	251	6/17			D-4
Ė	rather Guy	K 6-3	3 185	12/2	20/56 McM	urry	FA
8	luiller, Levell	8 6-1 8 5-1	1 226 11 189	3/2	8/58 Gram	bling	FA
R	ichardson, Mike	5.		1/20 6/23	3/58 Pacif 3/57 East	ic Texas State	FA FA
R	oss, Mark	6-3	3 230	2/6,	/58 Color	ado i	D-3A
Ř	oveto, John P.I ussell, Wayne Ri avage, Larry Li	5-1	0 169	11/2	2/57 N.E. (Oklahoma	FA
R	ussell, Wayne Ri	5.1 6-1 6-3	1 173 221	2/20 8/23	1/58 South	iwest Louisiana ney St.	FA FA
2	avage, LarryLE	6-3	221	6/18	3/57 Michi	gan State	D-8
Š	arage, Larry (1) ilverman, Craig (1) merek, Donaid (1) mith, Roosevelt (1) relman, Brad (1) treelman, Brad (1) trum John (1)	6-3	3 250	12/1	11/57 Nevai	da-Las Vegas	FA FA
Š	mith, Roosevelt Re	6-7 5-1		12/2 1/31	20/57 Nevat 1/58 Michi	da-Reno	FA FA
S	olomon, RolandDI	6-0	196	2/6/		gan	FA
T	ureelman, BradDi	6-4	237	4/15	i/58 USC	•	FA
Ť	eague, Matthew	5-1 6-4	1 197 231	10/2	25/58 Arkan 22/58 Prairi		FA 0-10
V	aughn, Mike Wi	5-1	0 176	11/1	2/57 South	E A 16 M F	FA
W.	ernon, Skip	5.9	179	10/1	2/56 New M	Mexico State	FA
W	ard, Herb no	6-3	240	3/29	/57 South	east Louisiana	FA
W	arren, Scott LR	5.1 6-2	1 191 211	11/1 4/11	2/57 USC /58 Florid	a State	FA FA
W	ebster, Stan WR	5-1	0 180	5/7/	'58 San Je		FA
w	eris, norm DL	6-5	261	9/8/	'57 North	western D	FA 1-12
Ŵ	ickam, Andre I n	6-4 6-2	249 216	2/2/ 8/1/	57 Washi	ngton in State	FA FA
W	illiams, Milton DB	6-D	183	6/18	/58 Norwi		FA
W	treelman, Brad Di stum, John RE sague, Matthew LE supphn, Mike Wi erron, Skip M. saker, Lyle Oi arren, Scott LB ebster, Stan Wi ells, Norm Di settund, Roger Oi ickam, Andre LB lilliams, Milton DB lillis, Sammy Wi lillis, Sammy Wi lillis, Sammy Wi lillis, Sammy Wi lillis, Sammy Wi lillis, Sammy Winston, Maurier DI	6-0 6-1	180	3/11	/57 Louisi	ana Tech	FA
W	inston, Maurier OL codward, Doug QB	6-5 6-3	236 193	3/4/	58 Maryla	and-Eastern Shore	FA
		0-3	123	9/12	/58 Pace		FA

Cowboys 1980 Veteran Roster

NO.	NAME	POS.	нт.	WT.	BIRTHDATE	COLLEGE	NFL YEAR
31	Barnes, Benny		6-1	195	3/3/51	Stanford	9
76	Bethea, Larry		6-5	254	7/21/56	Michigan State	3
53		LB	6-2	225	7/4/53	Arizona State	6
36	Brinson, Larry		6-0	214	6/6/54	Florida	4
59	Brown, Guy		6-4	228	6/1/55	Houston	4
18	Carano, Glenn	QB	6-3	202	11/18/55	Nevada-Las Vegas	4
63	Cole, Larry		6-5	252	11/15/46	Hawaii	13
61	Cooper, Jim	T	6-5	260	9/28/55	Temple	4
84	Cosbie, Doug	TE	6-6	230	3/27/56	Santa Clara	2
67	Donovan, Pat	T	6-4	250	7/1/53	Stanford	6
33	Dorsett, Tony		5-11	190	4/7/54	Pittsburgh	4
89	DuPree, Billy Joe .		6-4	229	3/7/50	Michigan State	8
78	Dutton, John	DL	6-7	265	2/6/51	Nebraska	7
62	Fitzgerald, John	<u>C</u>	6-5	260	4/16/48	Boston College	10
71	Frederick, Andy	<u>. T</u>	6-6	255	7/25/54	New Mexico	4
58	Hegman, Mike		6-1	225	1/17/53	Tennessee State	5
80	Hill, Tony		6-2	198	6/23/56	Stanford	4
42	Hughes, Randy		6-4	207	4/3/53	Oklahoma	6
57	Huther, Bruce		6-1	230	7/23/54	New Hampshire	4
86	Johnson, Butch	WR	6-1	192	5/28/54	UC-Riverside	5
72	Jones, Ed		6-9	270	2/23/51	Tennessee State	6
25	Kyle, Aaron	GB	5-11	185	4/6/54	Wyoming	5 6
35	Laidlaw, Scott		6-0	205	2/17/53	Stanford	6
66	Lawless, Burton		6-4	255	11/1/53	Florida	12
50	Lewis, D. D		6-1	215	10/16/45	Mississippi State	2
22 79	Manning, Wade		5-11 6-5	190	7/25/55	Ohio State	8
	Martin, Harvey			250	11/16/50	East Texas State	2
34 44	Mitchell, Aaron Newhouse, Robert		6-1 5-10	196	12/15/56	Nevada-Las Vegas	9
88	Pearson, Drew		6-0	215	1/9/50	Houston	8
26	Pearson, Preston		6-0 6-1	183	1/12/51	Tulsa	14
64	Rafferty, Tom		6-3	196 250	1/17/45	Illinois Penn State	5
87	Saldi, Jay		6-3	227	8/2/54	South Carolina	5
68	Scott, Herbert		6-2	252	10/8/54	Virginia Union	6
1	Septien, Rafael		5-9	252 171	1/18/53 12/12/53	SW Louisiana	4
52	Shaw, Robert		5-5 6-4	260	12/12/55	Tennessee	2
20	Springs, Ron		6-1	210	11/4/56	Ohio State	2
65	Stalls, Dave		6-4	255	9/19/55	Northern Colorado	
77	Thornton, Bruce		6-5	266	2/14/58	Illinois	2
32	Thurman, Dennis .		5-11	170	4/13/56	Southern Cal	3
41	Waters, Charlie		6-2	200	9/10/48	Clemson	10
11	White, Danny		6-2	192	2/9/52	Arizona State	5
54	White, Randy		6-4	250	1/15/53	Maryland	6
81	Wilson, Steve		5-10	192	8/24/57	Howard	2
					-,,		_

Cowboys Honors

PRO BOWL

- 1961-Jim Doran, WR (1st appearance).
- 1962-Dick Bielski, TE (1); Don Perkins, RB (1).
- 1963-Don Bishop, CB (1); Eddie LeBaron, QB (1); Bob Lilly, DE (1); Don Perkins, RB (2); Jerry Tubbs, LB (1).
- 1964-Sam Baker, K (1); Lee Folkins, TE (1); Don Perkins, RB (3).
- 1965-Bob Lilly, DT (2); Mel Renfro, S (1),
- 1966—Cornell Green, CB (1); Mel Renfro, S (2); Chuck Howley, LB (1); George Andrie, DE (1);
 Bob Lilly, DT (3); Bob Haves. WR (1).
- 1967-George Andrie, DE (2); Cornell Green, CB (2); Bob Hayes, WR (2); Chuck Howley, LB (2); Bob Lilly, DT (4); Dave Manders, C (1); Don Meredith, QB (1); Don Perkins, RB (4); Mel Renfro, S (3).
- 1968-George Andrie, DE (3); Cornell Green, CB (3); Bob Hayes, WR (3); Chuck Howley, LB (3); Lee Roy Jordan, LB (1); Bob Lilly, DT (5); Ralph Neely, T (1); Don Perkins, RB (5); Mel Renfro, S (4).
- 1969-George Andrie, DE (4); Chuck Howley, LB (4); Lee Roy Jordan, LB (2); Bob Lilly, DT (6); Don Meredith, QB (2); John Niland, G (1); Don Perkins, RB (6); Mel Renfro, S (5).
- 1970-George Andrie, DE (5); Calvin Hill, RB (1); Chuck Howley, LB (5); Lee Roy Jordan, LB (3); Bob Lilly, DT (7); Ralph Neely, T (2); John Niland, G (2); Mel Renfro, S (6).
- 1971-Bob Lilly, DT (8); John Niland, G (3); Mel Renfro, CB (7).
- 1972-Bob Lilly, DT (9); John Niland, G (4); Mel Renfro, CB (8); Cornell Green, S (4); Rayfield Wright, T (1); Roger Staubach, QB (1); Ron Widby, P (1); Chuck Howley, LB (6); Duane Thomas (1, injured).
- 1973-Bob Lilly, DT (10, injured); Mel Renfro, CB (9); Cornell Green, S (5); John Niland, G (5); Calvin Hill, RB (2); Rayfield Wright, T (2); Walt Garrison (1).
- 1974—Mel Renfro, CB (10); John Niland, G (6); Rayfield Wright, T (3); Bob Lilly, DT (11, injured); Lee Roy Jordan, LB (4, injured); Calvin Hill, RB (3, injured).
- 1975-Lee Roy Jordan, LB (5); Rayfield Wright, T (4); Calvin Hill, RB (4); Cliff Harris, S (1); Blaine Nye, G (1); Drew Pearson, WR (1).
- 1976-Cliff Harris, S (2); Rayfield Wright, T (5).
- 1977—Billy Joe DuPree, TE (1); Cliff Harris, S (3); Harvey Martin, DE (1); Blaine Nye, G (2); Drew Pearson, WR (2); Roger Staubach, QB (2); Charlle Waters, S (1); Rayfield Wright, I (6).
- 1978-Billy Joe DuPree, TE (2); Cliff Harris, S (4); Efren Herrera, K (1); Harvey Martin, DE (2); Drew Pearson, WR (3); Roger Staubach, QB (3); Charlie Waters, S (2); Randy White, DT (1).
- 1979—Tony Dorsett, RB (1); Billy Joe DuPree, TE (3); Cliff Harris, S (5); Thomas Henderson, LB (1); Tony Hill, WR (1); Harvey Martin, DE (3); Roger Staubach, QB (4); Charlie Waters, S (3); Randy White, DT (2).
- 1980-Bob Breunig, LB (1); Pat Donovan, T (1); Cliff Harris, S (6); Tony Hill, WR (2); Harvey Martin, DE (4); Herbert Scott, G (1); Roger Staubach, QB (5); Randy White, DT (3).

ALL-PRO

- 1962-Don Perkins, RB (1), (AP, NEA); Jerry Tubbs, LB (1), (Sporting News).
- 1963-Chuck Howley, LB (1), (Sporting News).
- 1964-Frank Clarke, TE-WR (1), (AP); Bob Lilly, DT (1), (AP, UPI, NEA); Jim Ridlon, DB (1), (Sporting News).
- 1965-Bob Lilly, DT (2), (AP, UPI, NEA, Sporting News); Mel Renfro, S (1), (NEA, Sporting News); Bob Hayes, WR (1), (Sporting News).

- 1966-Bob Hayes, WR (2), (AP, UPI, NEA, Sporting News); Bob Lilly, DT (3), (AP, UPI, NEA, Sporting News); Chuck Howley, LB (2), (AP, UPI, NEA); Cornell Green, CB (1), (AP, NEA, Sporting News); Dan Reeves, RB (1), (Sporting News); Ralph Neely, T (1), (Sporting News); Lee Roy Jordan, LB (1), (Sporting News).
- 1967—George Andrie, DE (1), (Sporting News); Cornell Green, CB (2), (NEA, UPI, AP, Sporting News); Bob Hayes, WR (3), (Sporting News); Chuck Howley, LB (3), (AP, Sporting News); Bob Lilly, DT (4), (NEA, UPI, AP, Sporting News); Ralph Neely, I (2), (UPI, AP, Sporting News); Mel Renfro, S (2), (Sporting News).
- 1968—Cornell Green, CB (3), (NEA); Bob Hayes, WR (4), (AP); Chuck Howley, LB (4), (AP, NEA); Bob Lilly, DT (5), (AP, UPI, NEA); Ralph Neely, T (3), (AP, UPI, NEA).
- 1969—Cornell Green, CB (4), (UPI); Calvin Hill, RB (1), (AP, UPI); Chuck Howley, LB (5), (AP, UPI, NEA); Bob Lilly, DT (6), (AP, NEA); Ralph Neely, T (4), (AP, UPI, NEA); John Niland, G (1), (AP); Mel Renfro, S (3), (NEA).
- 1970-Chuck Howley, LB (6), (PFWA, AP).
- 1971-Bob Lilly, DT (7), (AP, PFWA, NEA); Mel Renfro, CB (4), (NEA); John Niland, G (2), (AP, PFWA); Rayfield Wright, T (1), (AP, PFWA).
- 1972—Rayfield Wright, T (2), (PFWA, AP, UPI, NEA); John Niland, G (3), (AP); Blaine Nye, G (1), (NEA).
- 1973-Mel Renfro, CB (5), (NEA, PFWA); Rayfield Wright, T (3), (AP, PFWA); Lee Roy Jordan, LB (2), (NEA, PFWA); Calvin Hill, RB (2), (PFWA).
- 1974-Drew Pearson, WR (1), (AP, PFWA),
- 1975-Cliff Harris, S (1), (NEA); Rayfield Wright, T (4), (NEA).
- 1976-Cliff Harris, S (2), (AP, NEA, PFWA); Drew Pearson, WR (2), (AP, PFWA).
- 1977-Cliff Harris, S (3); (AP, NEA, PFWA); Efren Herrera, K (1), (AP, NEA, PFWA); Harvey Martin, DE (1), (AP, NEA, PFWA); Drew Pearson, WR (3), (AP, NEA, PFWA); Charlie Waters, S (1), (PFWA).
- 1978-Cliff Harris, S (4), (AP, PFWA); Charlie Waters, S (2), (NEA, PFWA); Randy White, DT, (1), (AP, NEA, PFWA).
- 1979-Randy White, DT (AP, NEA, PFWA).

Cowboys All-Time College Roster

Abilene Christian 1; Alabama 2; Amherst 1; Arizona 3; Arizona State 2; Auburn 2; Austin College 1; Austin Peay 1; Baylor 6; Bishop 1; Boise State 1; Boston College 2; Boston U. 1; California 1; California Poly 1; Cal-Riverside 1; Central Okla. State 1; Chattanooga 1; City College of Los Angeles 1; Clemson 4; Colorado 2; Colorado State 1; Dayton 1; Duke 1; East Carolina 1; East Texas State 1; Eastern Illinois 1; Elizabeth City State 1; Florida 2; Florida A&M 1; Florida State 2; Fort Valley State 1.

Georgia Tech 4; Hawaii 2; Heidelberg 1; Henderson J.C. 1; Houston 5; Howard 1; Humboldt State 1; Illinois 3; Indiana 1; Iowa 2; Iowa State 3; Jackson State 2; Johnson C. Smith 1; Kansas 1; Kansas State 1; Kentucky 1; Kutztown State 1; Lamar Tech 1; Langston, Okla. 1; Livingston State 1; Long Beach State 3; Louisiana State 2; Marquette 2; Maryland 4; Michigan 2; Michigan State 8; Minnesota 1; Mississippi 2; Mississippi State 2; Mississippi Valley 1; Montana State 1; Morgan State 1; Naval Academy 1; Nebraska 2; Nevada-Las Vegas 2; New Hampshire 1; New Mexico 3; New Mexico State 1.

North Alabama 1; North Carolina A&T 2; North Carolina State 2; North Texas State 2; Northern Arizona 1; Northern Colorado 1; Northwest Louisiana 1; Northwestern 2; Notre Dame 1; Ohio State 3; Oklahoma 7; Oklahoma State 1; Oregon 6; Oregon State 2; Ouachita Baptist 1; Pacific, Calif. 5; Pacific, Ore. 1; Pennsylvania 1; Penn State 2; Pittsburgh 2; Prairie View 1; Purdue 1; Redlands 1; Rice 6; San Jose State 1; Santa Clara 1; Seattle 1; South Carolina 2; Southern California 3; Southern Illinois 1; Southern Methodist 9; Southern Mississippi 2; Southern U. 2.

Southwestern Louisiana 2; Stanford 6; Syracuse 2; Temple 1; Tennessee 7; Tennessee State 2; Texas 3; Texas A&M 3; Texas Christian 2; Texas-El Paso 1; Texas Tech 2; Trinity, Tex. 1; Tulsa 5; UCLA 5; Utah 3; Utah State 3; Vanderbilt 2; Villanova 1; Virginia 2; Virginia Union 1; Wake Forest 1; Washington 5; Weber State 1; West Texas State 1; West Virginia 1; Western Illinois 1; Wisconsin 1; Wyoming 3; Yale 1.

Cowboys All-Time Draft

1961

(Drafted 2nd)

1. (A) NO CHOICE Choice traded along with sixth choice to Washington for EDDIE LEBARON.

1. (B) BOB LILLY Texas Christian University,
 242 - Choice from Cleveland for first round pick in 1962.

2. E. J. HOLUB LB, Texas Tech, 6-4, 218 (went

3. STEW BARBER G. Penn State, 6-3, 230 (went to

4. SONNY DAVIS

E. Baylor, 6-2, 210. 5. NO CHOICE

Choice traded to San Francisco for GENE BABB.
NO CHOICE

Choice traded, along with first choice, to Washington for Le-BARON. 7. ART GILMORE

HB, Oregon State, 6-0, 200. 8. DON TALBERT

I, Texas, 6-5, 220.

9. GLENN BREGORY HB, SMU, 6-2, 195.

Choice traded to Green Bay for FRED CONE. 11. NORRIS STEVENSON

HB, Missouri, 6-1, 205.

12. LOWNDES SHINGLER

QB, Clemson, 6-1, 205. DON GODDMAN

HB, Florida, 6-0, 200 BILL SHAW T. Georgia Tech, 6-3, 222 (went to AFL).

15. JULIUS VARNADO T. San Francisco State, 6-4, 220

(went to AFL).
16. JERRY STEFFEN HB. Colorado, 610, 190, 17. EVERETT CLOUD

HB, Maryland, 6-0, 190. 18. RANDY WILLIAMS

HB. Indiana, 6-3, 208 19. LYNN HOYEM

C. Long Beach State, 6-4, 225. 20. JERRY MORGAN QB, Iowa State, 6-3, 195.

1962 (Drafted 4th)

1. NO CHOICE Choice traded to Cleveland for first round pick in 1961 when Cowboys picked BOB LILLY.

2. SONNY GIBBS*

OB, TCU, 6-7, 225 3. (A) NO CHOICE Choice to Chicago for DON MER-

FDITH (B) BOBBY PLUMMER

G. TCU, 6-2, 235 — Choice from Cleveland for DUANE PUTNAM. NO CHOICE Choice to San Francisco for BILL HERCHMAN

5. NO CHOICE Choice to Los Angeles for JIMMY

6. (A) DONNIE DAVIS

E. Southern University, 6-2, 235.
6. (B) GEORGE ANDRIE E. Marquette, 6-7, 247 — Choice and ALLEN GREEN from New York for FRED DUGAN. 7. NO CHOICE Choice to Los Angeles for JOHN HOUSER.

8. KEN TUREAUD B. Michigan, 6-1, 198. NO CHOICE

Choice to Baltimore for DON PERKINS.

10. JOHN M. LONGMEYER

G. Southern Illinois, 6-3, 230.

E. Michigan State, 6-4, 208. 12. NO CHOICE

Choice to Green Bay for STEVE MEILINGER. ROBERT MOSES

E. Texas, 6-3, 211 HAROLD HAYS*

G. Southern Mississippi, 6-3, 218. 15. GUY REESE

T. SMU, 6-5, 238 16. ROBERT JOHNSTON

T, Rice, 6-4, 215. 17. RAY JACOBS

T, Howard Payne, 6-3, 265 (went to AFL).

18. DAVE CLOUTIER* B. Maine, 6-0, 195 (went to 19. PAUL HOLMES

T. Georgia, 6-5, 220. 20. AMOS BULLOCKS

B. Southern Illinois, 6-1, 197.

1963

(Drafted 6th) 1. LEE ROY JORDAN

LB, Alabama, 6-2, 210. 2. NO CHOICE Choice traded, along with ninth choice, to Chicago for CHUCK HOWLEY.

3. JIM PRICE

LB. Auburn, 6-3, 225. WHALEY HALL* G, Mississippi, 6-3, 230. 5. NO CHOICE

Choice traded to New York for DICK NOLAN.

6 NO CHOICE Choice traded to Green Bay for JOHN SUTRO.
7. MARY CLOTHIER

G. Kansas, 6-4, 220 8. ND CHOICE Choice traded to Green Bay for

9. NO CHOICE Choice traded to Chicago.

10. ROD SCHEYER

T. Washington, 6-2, 220, 11. RAY SCHOENKE

C. SMU, 6-3, 225 12. BILL PERKINS

B. Iowa, 6-2, 218 13. PAUL WICKER*

T. Fresno State, 6-5, 248. 14 LOU CICCI

LB. Boston College, 6-2, 225. 15. JERRY OVERTON

B. Utah, 6-2, 192. 16. DENNIS GOLDEN

T. Holy Cross. 6-4, 235. 17. ERNEST PARKS* G. McMurry, 6-4, 230 (went to

18. BILL FRANK

T. Colorado, 6-4, 250 19. JIM STIGER B. Washington, 5-11, 195. 20. TOMMY LUCAS

E, Texas, 6-3, 218. *Drafted as Future

1964

(Drafted 4th)

1. NO CHOICE Choice traded to Pittsburgh for BUDDY DIAL. 2. MEL RENFRO

B. Oregon, 6-0, 195. 3. ND CHOICE Choice traded to Los Angeles for BOB LONG and JOHN MEYERS. 4. PERRY LEE DUNN

B. Mississippi, 6-2, 205 NO CHOICE

Choice traded to Green Bay for GARY BARNES.

6. (A) BILLY LOTHRIDGE

QB, Georgia Tech, 6-1, 188. 6. (B) JIM CURRY

E. Cincinnati, 6-4, 215 - Choice from Cleveland for ANDY CVERC-

6. (C) JIMMY EVANS E. Texas Western, 6-1, 194— Choice from Green Bay for JERRY NORTON.

7. BOB HAYES* WR, Florida A & M, 5-11, 189. 8. AL GEVERINK

9. JAKE KUPP

E. Washington, 6-3, 215.

10. ROGER STAUBACH* QB, Navy, 6-2, 190. BOBBY CRENSHAW

G. Baylor, 6-3, 230 (went to

12. JOHNNY NORMAN E. Northwestern Louisiana 6-1

185. 13. JERRY RHOME QB, Tulsa, 6-0, 185. 14. JIM WORDEN

18. Wittenberg, 6-1, 230.

B. Tulsa, 5-11, 185, 16. PAUL CERCEL

C. Pittsburgh, 6-2, 222. HARRY ABELL E. Missouri, 6-3, 212 (went to AFL).

18. NO SELECTION Player chosen not eligible. 19. H. D. MURPHY

B. Oregon, 6-0, 190 20. JOHN HUGHES LB. SMU. 6-2, 220.

1965 (Drafted 5th)

1. CRAIG MORTON

QB. California, 6-4, 215. 2. MALCOLM WALKER

LB, Rice, 6-4, 245. 3. NO CHOICE Choice traded to Green Bay (who traded it to New York) for JOHN ROACH

4. (A) JIM SIDLE B. Auburn, 6-2, 215.

4. (B) BOB SVIHUS T, USC, 6-4, 240 (went to AFL) - Choice from Detroit for SON-

NY GIBBS.

5. ROGER PETTEE LB, Florida, 6-4, 230.

6. SONNY UTZ RB. VPI. 5-11, 215.

7. BRIG OWENS B. Cincinnati, 5-11, 183.

8. RUSSELL WAYT 18. Rice. 6-4, 235. 9. JIM ZANIOS

FB. Texas Tech. 6-0, 215. GAYLON McCOLLOUGH

C. Alabama, 6-3, 215 11. JETHRO PUGH

T, Elizabeth City, State, 6-6, 255. 12. ERNIE KELLERMAN

QB, Miami (Chio), 6-0, 175 13. JACK SCHRAUB

E. California, 6-6, 210

E. Tulsa, 6-3, 235 15. GENE FOSTER B. Arizona State, 6-0, 195 (went to AFL).

16. DOUG McDOUGAL

E. Oregon State, 6-4, 228. MITCH JOHNSON

T. UCLA, 6-4, 245. 18. MARTIN AMSLER T. Evansville, 6-5, 250

19 MARY RETTENMUND HB, Ball State, 5-10, 195. 20. RON BARLOW*

T. Kansas State, 6-2, 230.

1966

(Drafted 5th)

1. JOHN NILAND

G. Iowa, 6-3, 245.
2. WILLIE TOWNES*

DE, Tulsa, 6-5, 265. NB CHOICE Choice to San Francisco for LEON DONOHUE. NO CHOICE

Choice to Baltimore for RALPH NEELY.

5. (A) NO CHOICE Choice to San Francisco for J. D. SMITH.

5. (B) WALT GARRISON
AB. Oklahoma Stale, 6-0, 209 —
Choice from Baltimore thru Detroit for AMOS MARSH.

BOB DUNLEVY , West Virginia, 5-4, 195.

7. ART ROBINSON E. Florida A & M. 6-0. 208

DON KUNIT RB, Penn State, 6-2, 200.

9. DARRELL ELAM

FL, West Virginia Tech, 6-2, 189. 14. LEWIS TURNER

RB, Norfolk State, 6-2, 183 15. MARK GARTUNG*

DT, Oregon State, 6-4, 255. 16. TOM PIGGEE RB. San Francisco State, 5-11,

17. GEORGE ALLEN

T. West Texas State, 6-7, 245 (went to AFL). 18. STEVE ORR

DT, Washington, 6-4, 230. 19. BYRON JOHNSON

E. Central Washington State, 6-5.

20. LOU HUDSON FL. Minnesota, 6-5, 220.

1967

(Drafted 23rd)

1. NO CHOICE Choice given along with second and two fifths, to Houston for RALPH NEELY.

2. NO CHOICE

NEELY trade. 3. PHIL CLARK

DB, Northwestern, 6-2, 207. **CURTIS MARKER** G, Northern Michigan, 6-2, 253. 5. (A) NO CHOICE Choice and JIM STEFFEN from Washington for BRIG OWENS, MITCH JOHNSON & JAKE KUPP: NEELY trade.

5. (B) NO CHOICE Choice from Cleveland for IOE BOB ISBELL: NEELY trade. (C) NO CHOICE

Choice to Green Bay for HENRY

6. SIMS STOKES

ı

E. Northern Arizona, 6-1, 198. 7. RAYFIELD WRIGHT

T. Ft. Valley State, 6-7, 235. 8. STEVE LAUB

OB. Illinois Wesleyan, 6-1, 190. 9. BYRON MORGAN

DB, Findlay (Ohio), 6-3, 212.

RB. Tennessee A&I, 5-8, 210. 10. MASON MITCHELL

RB. Washington, 6-1, 170.

E. Tennessee, 6-2, 225. 12. (A) LES SHY RB. Long Beach State, 6-1, 200

-Choice from Pittsburgh for LEE FOLKINS

12. (B) CRAIG BAYNHAM*

RB. Georgia Tech. 6-1, 200. 13. RONNIE LAMB B, South Carolina, 6-2, 216.

E. Kentucky, 6-2, 205. 12. HAROLD DETERS

K. North Carolina State, 6-0, 200.

13. AL KERKIAN DE, Akron, 6-6, 235. 14. TOM BOYD

G. Tarleton State, 6-3, 250. LEAVIE DAVIS DB. Edward Waters College (Flor-ida), 6-4, 210

6-4, 16. PAUL BROTHERS

HB. Oregon State, 6-1, 195. 17. GEORGE ADAMS 1B. Morehead State (Kentucky), 6-2 218

1968

(Drafted Alternately 20th, 19th, 21st)

1. DENNIS HOMAN

FL. Alabama, 6-1, 181 2. DAVID McDANIELS

E. Mississipp: Valley, 6-4, 200. (A) NO CHOICE Choice to Minnesota for LANCE RENTZEL. (B) ED HARMON

LB. Louisville, 6-4, 246 — Choice from Chicago for AUSTIN DEN-NEY and MAC PERCIVAL.

4. (A) NO CHOICE

Choice to New Orleans for LAR-RY STEPHENS.

4. (B) JOHN DOUGLAS LB. Missouri, 6-2, 215 - Choice from New York for JIM COLVIN.

BLAINE NYE G. Stanford, 6-4, 255. 6. D. D. LEWIS

LB, Mississippi State, 6-1, 210.

7. BOB TAUCHER T, Nebraska, 6-4, 251 8. FRANK BROWN

DE, Albany (Ga.) State, 6-3, 249.

9. KEN KMIEC DB, Illinois, 6-2, 187. 10. BEN OLISON

FL, Kansas, 6-1, 170.

RON SHOTTS RB, Oklahoma, 6-0, 206. 12. WILSON WHITTY

18, Boston University, 6-3, 224. CARTER LORD

TE, Harvard, 6-2, 214. 14. RON WILLIAMS

DB. West Virginia, 6-2, 190. 15. TOMMY LUNCEFORD

P. Auburn, 6-2, 202. 16. LARRY COLE

DE, Hawaii, 6-5, 250. 17. GEORGE NORDGREN RB, Houston, 6-0, 200

1969

(Drafted Alternately 24th, 23rd, 22nd) 1. CALVIN HILL

RB, Yale, 6-3, 230.
2. RICHMOND FLOWERS WR. Tennessee, 6-0, 183. 3. (A) TOM STINCIC

LB, Michigan, 6-2, 226 (B) HALVOR HAGEN

DE. Weber State. 6-5, 250 — Choice from San Francisco for HAROLD HAYS.

4. NO CHOICE Choice to New Orleans for DAVE SIMMONS.

5. (A) NO CHOICE Choice to Baltimore for ANDY STYNCHULA.

5. (B) CHUCK KYLE

LB. Purdue, 6-1, 220 - Choice from Los Angeles for COY BACON.

6. RICH SHAW

FL, Arizona State, 6-4, 205. LARRY BALES

WR. Emory & Henry, 5-11, 185. 8. ELMER BENHARDT

18. Missouri, 6-2, 200. CLAXTON WELCH

RB. Oregon. 5-11. 2 STUART GOTTLIEB

G. Weber State, 6-5, 2 CLARENCE WILLIAMS DT, Prairie View A & M, 6-5, 250. BOB BELDEN

OB. Notre Dame. 6-2, 210. 13. RENE MATISON

WR. New Mexico, 6-0, 185. 14. GERALD LUTRI

T. Northern Michigan, 6-4, 256. 15. BILL JUSTUS

DB. Tennessee, 6-1, 180. 16. FLOYD KERR

DB. Colorado State, 6-3, 195. 17. BILL BAILEY DT. Lewis & Clark, 6-4, 260.

1970 (Drafted 23rd)

1. DUANE THOMAS RB. West Texas, 6-1, 220. 2. (A) BOB ASHER

T. Vanderbilt, 65, 250 - Choice from Chicago for CRAIG BAYN-HAM and PHIL CLARK. 2. (B) MARGENE ADKINS

WR. Henderson J. C., 5-1 3. (A) CHARLIE WATERS 5-10, 183.

CB, Clemson, 6-1, 193 — Choice from Houston through Cleveland for JERRY RHOME.

3. (B) STEVE KINER

LB. Tennessee, 6-1, 220—Choice from Cleveland for JERRY RHOME.

3. (C) DENTON FOX

S. Texas Tech. 6-2, 205.
4. JOHN FITZGERALD
T. Boston College, 6-4, 265.

5. NO CHOICE Choice to St. Louis for BOBBY JOE CONRAD.

- 6. PAT TOOMAY
- DE, Vanderbilt, 6-5, 230. 7. DON ABBEY
- LB. Penn State. 6-2, 252. 8. JERRY DOSSEY
- G. Arkansas, 6-4, 244. 9. ZENON ANDRUSYSHYN
- K UCLA, 6-2, 212. 10. PETE ATHAS
- 11. IVAN SOUTHERLAND
- DT. Clemson, 6-4, 245. 12. JOE WILLIAMS
- RB, Wyoming, 6-1, 193 13. MARK WASHINGTON
- CB, Morgan State, 5-11, 183. 14. JULIAN MARTIN
- WR, North Carolina Central, 6-3, 15. KEN DeLONG
- TE, Tennessee, 6-2, 223.
- 16. SEABERN HILL
- CB. Arizona State, 6-17. GLENN PATTERSON C. Nebraska, 6-3, 220.

1971

(Drafted 25th)

- 1. TODY SMITH DE, Southern California, 6-5, 250.
 2. ISAAC THOMAS
- CB, Bishep, 6-2, 190 3. (A) SAM SCARBER
- RB, New Mexico, 6-2, 235 Choice from St. Louis for JOHN WILBUR
- 3. (B) BILL GREGORY
- DE, Wisconsin, 6-5, 240. 4. (A) JDE CARTER TE. Grambling, 6-3, 219 - Choice from New Orleans for WILLIE from Ne
- 4. (B) BUDDY MITCHELL
- T. Mississippi, 6-5, 232. 5. RON KADZIEL
- 1 R Stanford, 6-3, 215 B. STEVE MAIER
- WR. Northern Arizona, 6-3, 192. 7. BILL GRIFFIN
- T-G. Catawba, 6-5, 250. 8. RON JESSIE WR. Kansas. 6-0. 183.
- 9. HONOR JACKSON WR. Pacific, 6-2, 190.
- 10. RODNEY WALLACE DT. New Mexico, 6-5, 260.
- 11. ERNEST BONWELL 18, lane College, 6-4, 225.
- 12. STEVE GOEPEL QB, Colgate, 6-11/2, 200.
- 13. JAMES FORD RB, Texas Southern, 6-0, 200.

 14. TYRONE COUEY
- DB, Utah State, 6-135, 194.
- 15. BOB YOUNG TE, Delaware, 6-5, 250.
- 16. JOHN BRENNAN T. Boston College, 6-21/2, 260.
- 17. JOHN BOMER C. Memphis State, 6-3, 230.

1972

(Drafted 26th)

- 1. BILL THOMAS
- RB. Boston College, 6-2, 225.

 2. (A) ROBERT NEWHOUSE

 RB. Houston, 5-10, 202 Choice
 from New England for HALVOR
 HAGEN and HONDR JACKSON.
- 2. (B) JOHN BABINECZ LB. Villanova, 6-1, 222 — Choice from New Orleans for MARGENE ADKINS

- 2. (C) CHARLES McKEE
- WR. Arizona, 5-2, 199. 3. (A) MIKE KELLER LB. Michigan, 64, 221 — Choice from New England for HALVOR HAGEN and HONOR JACKSON.

 3. (B) MARV BAYEMAN
- P.K. Utah, 6-4, 213.
 4. (A) TIM KEARNEY
 1B. Northern Michigan, 6-2, 225
 Choice from New Orleans for 10E WILLIAMS.
- 4. (B) ROBERT WEST WR, San Diego State, 6-4, 218

 — Choice from New England for STEVE KINER.
- 4. (C) CHARLES ZAPIEC
 LB, Penn State, 6-2, 2
 Choice from Detroit for
 JESSIE.
- 4. (D) NO CHOICE
- Choice to New Orleans for DON TALBERT. 5. NO CHOICE
- Choice to San Diego for TONY LISCIO.
- 6. CHARLES BOLDEN DB, Iowa, 6-3, 195. NO CHOICE
- Choice to Chicago for LEE ROY CAFFEY. 8. RALPH COLEMAN
- LB. North Carolina A&T, 6-4, 216. 9. ROY BELL
- RB. Oklahoma, 5-10, 208 10. RICHARD AMMAN
- DE, Florida State. 6-5, 234. 11. LONNIE LEONARD T.G. North Carolina A&T, 6-4,
- 12. JIMMY HARRIS
- WR. Ohio State, 5-10, 180. 13. JEAN FUGETT
- 14. ALAN THOMPSON
- RB. Wisconsin, 6-0. 225. 15. CARLOS ALVAREZ
- WR, Florida, 5-10, 184. 16. GORDON LONGMIRE
- OB. Utah, 6-1, 205. 17. ALFONSO CAIN DT, Bethune-Cookman, 6-3, 271.

1973

(Drafted Alternately 20th, 22nd and 21st)

- 1. BILLY JOE DUPREE TE. Michigan State. 6-4, 225.
- 2. (A) GOLDEN RICHARDS
 WR, Hawaii, 6-0. 172 Choice
 from Green Bay for RON WIDBY
 and IKE THOMAS.
- 2. (B) NO CHOICE Choice to Chicago as compensa-tion for signing JACK CONCAN NON
- 3. (A) HARVEY MARTIN DT, East Texas State, 6-5, 262

 — Choice from Houston through
 New Orleans for IOM STINCIC
- 3. (B) NO CHOICE Choice to New England for RON SELLERS.
- 4. DRANE SCRIVENER
- DB. Tulsa, 6-0, 176. 5. BRUCE WALTON
- T. UCLA, 6-6, 251 6. BOB LEYEN
- G. Yale, 6-4, 256 7. RODRIGO BARNES
- LB. Rice. 6-1, 215. 8. DAN WERNER QB, Michigan State, 6-4, 195.
- 9 MIKE WHITE CB. Minnesota, 6-0, 196.

- 10. CARL JOHNSON
- 18, Tennessee, 6-1, 225. 11. GERALD CASWELL
- G. Colorado State, 6-4, 250.
- 12. JIM ARNESON G, Arizona, 6-3, 236
- 13. JOHN SMITH WR. UCLA. 6-1, 187.
- 14. BOB THORNTON G.C. North Carolina. 6-3, 234.
- 15. WALT BAISY LB. Grambling, 6-2, 222.
- 16. JOHN CONLEY TE, Hawaii, 6-2, 228
- 17. LES STRAYHORN RB. East Carolina, 5-10, 205.

1974 (Drafted Alternately 22nd, 21st, 20th

- and 23rd)
- 1. (A) ED JONES
 DE. Tennessee State, 6-8, 260
 Choice from Houston for TODY
 SMITH and BILLY PARKS. (B) CHARLES YOUNG
- RB. North Carolina State, 6-1, 215
- 2. NO CHOICE Choice and RON SELLERS to Mi-ami for OTTO STOWE.
- 3. (A) DANNY WHITE OB. Arizona State, 6-2, 180 — Choice from Houston for TODY SMITH and BILLY PARKS.
- 3. (B) CALVIN PETERSON LB, UCLA, 6-3, 218.
- 4. (A) KEN HUTCHERSON LB. Livingston State, 6-1, 214

 — Choice from Oakland for GLOS-TER RICHARDSON.
- 4. (B) ANDY ANDRADE RB-DB, Northern Michigan, 5-11,
- 193 5. JOHN KELSEY T. Missouri, 6-6, 226.
- JIM BRIGHT DB. UCLA, 6-1, 210
- 7. RAYMOND NESTER LB. Michigan State, G-2, 224.
- 8. MIKE HOLT
- DB, Michigan State, 5-11, 176.
- 9. BILL DULIN T. Johnson C. Smith, 6-6, 244.
- 10. DENNIS MORGAN DB. Western Illinois, 5-11, 203.
- 11. HARVEY McGEE WR. Southern Mississippi, 6-2, 200
- 12. KEITH BOBO QB, Southern Methodist, 6-3, 196.
- 13. FRED LIMA
- K Colorado 5-9 202 14. DOUG RICHARDS
- DB. Brigham Young, 6-4, 185. 15. BRUCE CRAFT
- DT. Geneva, Pa., 6-4, 232 16. GENE KILLIAN
- T. Tennessee. 6-4, 225 17. LAWRIE SKOLROOD 1. North Dakota, 6-5, 230.

1975

(Drafted 18th)

- 1. (A) RANDY WHITE DE. Maryland, 6-4, 250. - Choice from N. Y. Giants for CRAIG MORTON.
- 1. (B) THOMAS HENDERSON 1B. Langston, 6-2, 214.

2. BURTON LAWLESS G. Florida, 6-4, 253.

3. BOR BREUNIS

18, Arizona State. 6-4. (A) PAT DONOVAN 6-2, 236. DE, Stanford, 6-5, 240 - Choice from Houston for MIKE MONTfrom Ho

4. (B) RANDY HUGHES

DB, Oklahoma, 6-4, 209. 5. (A) KYLE DAVIS C. Oklahoma, 6-3, 240 - Choice from Green Bay for JACK CON-CANNON

5. (B) NO CHOICE Choice to Cincinnati for CLINT LONGLEY.

6. ROLLY WOOLSEY DB. Boise State. 6-1, 175.
7. MICHAEL HEGMAN

LB. Tennessee State, 6-4, 220. 8. MITCH HOOPES

P. Arizona, 6-0, 210.
9. ED JONES
DB. Rutgers, 6-0, 193
10. DENNIS BOOKER

RB. Millersville State. 6-1, 235. 11. GREG KRPALEK

C. Oregon State, 6-5, 242. 12. CHUCK BLAND

DB, Cincinnati, 5-11, 188. 13. HERBERT SCOTT

G. Virginia Union, 6-2, 248 14. SCOTT LAIDLAW

RB, Stanford, 6-0, 206. 15. WILLIE HAMILTON

RB, Arizona, 5-11, 182. 16. PETE CLARK

TE. Colorado State, 6-4, 234. 17. JIM TESTERMAN TE. Dayton, 6-5, 225.

1976

(Drafted 27th)

1. AARON KYLE DB, Wyoming, 5-11, 183.

2. (A) JIM JENSEN RB, Iowa, 5-4, 226 — Choice from N.Y. Giants for CRAIG MORTON.

2. (B) JIM EIDSON G. Mississippi St., 6-4, 253.

3. (A) DUKE FERGERSON WR, San Diego St., 6-1, 186 -Choice from San Francisco for BOB HAYES

3. (B) JOHN SMITH RB, Boise State, 6-0. 191 — Choice from Denver for OTTO STOWE.

3. (C) BUTCH JOHNSON WR, UC-Riverside, 6-1, 175.

4. TOM RAFFERTY G Penn State, 6-3, 248, 5. WALLY PESUIT

T. Kentucky, 6-4, 260.

6. GREG McGUIRE

T, Indiana, 6-3, 265.
7. (A) GREG SCHAUM DT. Michigan State, 6-4, 246 – Choice from San Diego for KEN HUTCHERSON.

7. (B) DAVID WILLIAMS RB, Colorado, 6-2, 210.

8. HENRY LAWS

DB, South Carolina, 5-10, 171.
9. BEASLEY REECE
DB, North Texas, 6-1, 193.

10. LERDY COOK

DE, Alabama, 6-4, 212 11. CORNELIUS GREEN QB, Ohio, 5-11, 170.

LB, Cal Lutheran, 6-2, 211.

13. MARK DRISCOLL

OB. Colorado St., 6-1, 184. 14. LARRY MUSHINSKIE

TE, Nebraska, 6-3, 217. 15. DALE CURRY LB. UCLA, 6-2, 222.

16. RICH COSTANZO

T. Nebraska, 6-4, 260. 17. STAN WOODFILL K, Oregon, 6-0, 190.

1977

(Drafted Alternately 24th, 25th and 26th)

1. TONY DORSETT

RB. Pittsburgh. 5-11. 192 – Choice from Seattle for Cow boys' first-round choice and three second-round choices. 2. GLENN CARAND

QB. Nevada-Las Vegas, 6-3, 195
— Choice from Seattle for DUKE FERGERSON.

3. (A) TONY HILL WR, Stanford, 6-2, 196 — Choice from Philadelphia for JOHN NILAND.

3. (B) VAL BELCHER G. Houston, 6-3, 250.

4. GUY BROWN LB. Houston, 6-4, 215

5. ANDY FREDERICK OL, New Mexico, 6-6, 241.

6. JIM COOPER T, Temple, 6-5, 252. 7. DAVID STALLS

DT. Northern Colorado, 6-4, 236.

8. (A) AL CLEVELAND DL. Pacific. 6-4. 246 — Choice from San Diego for MITCH HOOPES.

8. (B) FRED WILLIAMS RB, Arizona State, 5-10, 189.

9. MARK CANTRELL C. North Carolina, 6-3, 252. 10. STEVE DeBERG

QB, San Jose State, 6-2, 205. 11. DON WARDLOW

TE, Washington, 6-6, 230. 12. GREG PETERS Ol, California, 6-5, 257.

1978 (Drafted 28th)

1. LARRY BETHEA DL, Michigan State, 6-5, 258.

2. TODD CHRISTENSEN RB-TE, Brigham Young, 6-3, 224. 3. DAVID HUDGENS

OL, Oklahoma, 6-5, 245. 4. ALOIS BLACKWELL

RB, Houston, 5-11, 194. 5. RICH ROSEN

G, Syracuse, 6-3, 242. 6. HAROLD RANDOLPH

LB, East Carolina, 6-1, 191. 7. TOM RANDALL

DT, lowa State, 6-5, 248. 8. HOMER BUTLER WR, UCLA, 5-1, 184.

9. RUSS WILLIAMS

DB, Tennessee, 6-1, 197. 10. BARRY TOMASETTI OL, Iowa, 6-3, 249.

11. DENNIS THURMAN S. Southern Cal. 5-11, 172.

12. LEE WASHBURN OL, Montana State, 6-6, 253.

1979 (Drafted 27th)

1. ROBERT SHAW

C. Tennessee, 6-4, 252, 2. AARON MITCHELL

CB, Nevada-Las Vegas, 6-1, 196. 3. DOUG COSBIE

TE, Santa Clara, 6-6, 230. Swapped choices with Seattle in BILL GREGORY trade.

4. RALPH DeLOACH

DE, California, 6-5 254. 5. (A) BOB HUKILL

OL, North Carolina, 6-5, 250. Choice from Chicago for GOLDEN

(B) CURTIS ANDERSON DE, Central State (0), 6-6, 240. Choice from Seattle for EFREN HERRERA.

(C) RON SPRINGS RB. Ohio State, 6-0, 197. 6. (A) TIM LAVENDER

CB. So. California, 6-3, 187. Choice from Seattle for BILL GREGORY.

(B) MIKE SALZANO OL, North Carolina, 5-3, 242. Choice from Denver for TIM JENSEN

(C) CHRIS DEFRANCE WR. Arizona St., 6-1, 205. 7. GREG FITZPATRICK

LB. Youngstown, 6-2, 227, 8. BRUCE THORNTON

DT, Illinois, 6-5, 266 9. GARRY COBB

LB, So. California, 6-2, 209. 10. MIKE CALHOUN DT, Notre Dame, 6-4 228.

12. QUENTIN LOWRY LB, Youngstown, 6-2, 225.

1980 (Drafted Alternately. 23rd, 24th and 25th)

1. NO CHOICE Choice given along with secondround choice to Baltimore for JOHN DUTION

2. NO CHOICE Choice given along with first round choice to Baltimore for JOHN DUTTON

3. (A) BILL ROE LB, Colorado, 6-3, 220. Choice from Chicago for GOLDEN

RICHARDS (B) JAMES JONES RB, Mississippi State, 5-10, 200

4. KURT PETERSEN DL. Missouri, 6-5, 255.

5. GARY HOGEBOOM QB, Central Michigan, 6-4, 195.

6. TIMMY NEWSOME RB. Winston-Salem St., 6-1, 228

7. LESTER BROWN RB. Clemson, 5-11, 176.

8. LARRY SAVAGE LB. Michigan State, 6-3, 225.

9. JACKIE FLOWERS WR, Florida State, 6-0, 194

10. MATTHEW TEAGUE DF Prairie View A & M 6-4 238

11. GARY PADJEN 18 Arizona State 6-1 238

12. NORM WELLS DT, Northwestern, 6-5, 249.

How The Cowboys Were Built

There were 47 players active with the Cowboys in 1979. Here's a look at how they came to Dallas:

FROM THE DRAFT:

- 1964-*Roger Staubach (10th, Navy).
- 1967—Rayfield Wright (7th, Fort Valley State).
- 1968—D. D. Lewis (6th, Mississippi State); Larry Cole (16th, Hawaii).
- 1970—John Fitzgerald (4th, Boston College).
- 1972-Robert Newhouse (2nd, Houston).
- 1973—Billy Joe DuPree (1st, Michigan State); Harvey Martin (3rd, East Texas State).
- 1974—Danny White (3rd, Arizona State).
- 1975—Randy White (1st, Maryland); Thomas Henderson (1st, Langston); Burton Lawless (2nd, Florida State); Bob Breunig (3rd, Arizona State); Pat Donovan (4th, Stanford); Randy Hughes (4th, Oklahoma); Mike Hegman (7th, Tennessee State); Herbert Scott (13th, Virginia Union); Scott Laidlaw (14th, Stanford).
- 1976—Aaron Kyle (1st, Wyoming); Butch Johnson (3rd, Cal-Riverside); Tom Rafferty (4th, Penn State).
- 1977—Tony Dorsett (1st, Pittsburgh); Glenn Carano (2nd, Nevada-Las Vegas); Tony Hill (3rd, Stanford); Guy Brown (4th, Houston); Andy Frederick (5th, New Mexico); Jim Cooper (6th, Temple); Dave Stalls (7th, Northern Colorado).
- 1978—Larry Bethea (1st, Michigan State); Alois Blackwell (4th, Houston); Dennis Thurman (11th, Southern California).
- 1979—Robert Shaw (1st, Tennessee); Aaron Mitchell (2nd, Nevada-Las Vegas); Doug Cosbie (3rd, Santa Clara); Ron Springs (5th, Ohio State); Bruce Thornton (8th, Illinois).

SIGNED AS FREE AGENTS:

- 1970-Cliff Harris (Quachita Baptist).
- 1972-Benny Barnes (Stanford).
- 1973-Drew Pearson (Tulsa).
- 1975—Preston Pearson (Illinois, after preseason release by Pittsburgh Steelers).
- 1976-Jay Saldi (South Carolina).
- 1977—Larry Brinson (Florida); Bruce Huther (New Hampshire).
- 1978—Rafael Septien (SW Louisiana, after pre-season release by Los Angeles Rams).
- 1979—Wade Manning (Ohio State); Steve Wilson (Howard).

OBTAINED IN TRADES:

- 1979—John Dutton (Nebraska, from Baltimore for Cowboys' 1st and 2nd round draft choices in 1980).
 - * Drafted as future.



THE OPPONENTS

HARVEY MARTIN

Atlanta Falcons

(Dallas Leads Series, 6-1)

Year	Site	Winner-Score	Att.
1966	Atlanta	Dallas, 47-14	56,990
1967	Dallas	Dallas, 37-7	54,751
1969	Atlanta	Dallas, 24-17	54,833
1970	Dallas	Dallas, 13-0	53,611
1974	Atlanta	Dallas, 24-0	52,322
1976		Atlanta, 17-10	54,972
1978	Dallas	Dallas, 27-20	60,338
†NFC	Divisional	Playoff	



Morrall, Pugh and Lilly in Super Bowl V.

Baltimore Colts

(Series Tied, 4-4)

Year	Site	Winner-Score	Att.
1960	Dallas	Balt., 45-7	25,500
1966*	Miami	Balt., 35-3	65,569
1967	Balt.	Balt., 23-17	60,238
1969	Dallas	Dallas, 27-10	63,191
1970+	Miami	Balt., 16-13	80,055
1972	Balt.	Dallas, 21-0	58,992
1976	Dallas	Dallas, 30-27	64,237
1978	Dallas	Dallas, 38-0	64,224
*Playo	ff Bowl	:5°:	171
†Super	Bowl Jai	n. 17, 1971	

Buffalo Bills

(Dallas Leads Series, 2-0)

Year	Site	Winner-Score	Att.
1971	Buffalo	Dallas, 49-37	46,206
1976	Dallas	Dallas, 17-10	51,779

Chicago Bears

(Dallas Leads Series, 6-3)				
Year	Site	Winner-Score	Att.	
1960 1962	Chicago Dallas	Chicago, 17-7 Chicago, 34-33	39,951 12,692	
1964	Chicago	Dallas, 24-10	47,527	
1968	Chicago	Dallas, 34-3	46,667	
1971	Chicago	Chicago, 23-19	55,049	
1973	Chicago	Dallas, 20-17	55,701	
1976	Dallas	Dallas, 31-21	61,346	
1977*		Dallas, 37-7	62,920	
1979 *NFC	Dallas Divisional	Dallas, 24-20 Playoff	64,056	

Cincinnati Bengals

(Dallas Leads Series, 2-0)

Year	Site	Winner-Score	Att.
1973	Dallas	Dallas, 38-10	58,802
1979	Dallas	Dallas, 38-13	63,179

Cleveland Browns

(Cleveland Leads Series, 15-7)

(Ci	everand	Leads Series,	15-7)
Year	Site	Winner-Score	Att.
1960	Dallas	Cleve., 48-7	28,500
1961	Cleve.	Cleve., 25-7	43,638
1961	Dallas	Cleve., 38-17	23,500
1962	Cleve.	Cleve., 19-10	44,040
1962	Dallas	Dallas, 45-21	24,226
1963	Dallas	Cleve., 41-24	28,710
1963	Cleve.	Cleve., 27-17	55.096
1964	Cleve.	Cleve., 27-6	72,062
1964	Dallas	Cleve., 20-16	37,456
1965	Cleve.	Cleve., 23-17	80,451
1965	Dallas	Cleve., 24-17	76.251
1966	Cleve.	Cleve., 30-21	84,721
1966	Dallas	Dallas, 26-14	80,259
1967	Cleve.	Dallas, 21-14	81,039
1967*	Dallas	Dallas, 52-14	70,786
1968	Dallas	Dallas, 28-7	68,733
1968*	Cleve.	Cleve., 31-20	81,497
1969	Cleve.	Cleve., 42-10	84.850
1969*	Dallas	Cleve., 38-14	69,321
1970	Cleve.	Dallas, 6-2	75,458
1974	Dallas	Dallas, 41-17	48,754
1979	Cleve.	Cleve., 26-7	80,123
*Easte	rn Confer	ence Championshi	p Game



White pressures Morton into Super Bowl XII interception.

Denver Broncos

(Dallas Leads Series, 3-0)

Year	Site	Winner-Score	Att.
1973	Denver	Dallas, 22-10	51,706
1977	Dallas	Dallas, 14-6	63,752
1978*	N. Orleans	Dallas, 27-10	76,400

1980 Sept. 14 at Denver *Super Bowl XII, Jan. 15, 1978

1	DENV	ER	BRONCOS
779	Results (10-	-6)	'80 Schedule
10 9 20 37 3 7 24 7 20 10 45 38 10 19 23 7 28	@ Oakland San Diego @ Kansas City @ Pittsburgh Kansas City New Orleans New England @ S. Fran. Oakland @ Buffalo @ Seattle @ San Diego	17 34 27 0 10 42 3 10 28 14 16 28	Sept. 7—@ Phila. Sept. 14—DALLAS Sept. 21—San Diego Sept. 29—@ N. Eng. Oct. 5—@ Cleveland Oct. 13—Washington Oct. 19—Kansas City Oct. 26—@ N.Y. G. Nov. 2—Houston Nov. 9—@ S. Diego Nov. 16—N.Y. Jets Nov. 23—Seattle Dec. 1—@ Oakland Dec. 7—@ K. City Dec. 14—Oakland Dec. 21—@ Seattle

Detroit Lions

(Dallas Leads Series, 6-1)

Year	Site	Winner-Score	Att.
1960	Detroit	Detroit, 23-14	43,272
1963	Dallas	Dallas, 17-14	27,264
1968	Dallas	Dallas, 59-13	61,382
1970*	Dallas	Dallas, 5-0	73.167
1972	Dallas	Dallas, 28-24	65.378
1975	Detroit	Dallas, 36-10	79,784
1977	Dallas	Dallas, 37-0	63,160
*Divis	ional Play		356055

Green Bay Packers

(Gr	een Bay	Leads Series,	8-2)
Year	Site	Winner-Score	Att.
1960	Green Bay	Gr. Bay, 41-7	32,294
1964	Dallas	Gr. Bay, 45-21	44,975
1965	Milw.	Gr. Bay, 13-3	48,311
1966*	Dallas	Gr. Bay, 34-27	75,504
1967*	Green Bay	Gr. Bay, 21-17	50,861
1968	Dallas	Gr. Bay, 28-17	74,604
1970	Dallas	Dallas, 16-3	67,182
1972	Milw.	Gr. Bay, 16-14	47,103
1975	Dallas	Gr. Bay, 19-17	64,934
1978	Milw.	Dallas, 42-14	55,256

1980 Sept. 28 at Milwaukee *NFL Championship Game

GREEN BAY PACKERS

'79	Results (5-1	1)	'80 Schedule
3	@ Chicago	6	Sept. 7-Chicago
28	N.O. (Milw.)	19	Sept. 14-Dtrt. (M.)
10	Tampa Bay	21	Sept. 21-@ L.A.
21	@ Minnesota	27	Sept. 28-DLS. (M)
27	N. England	14	Oct. 5-Cincinnati
7	@ Atlanta	25	Oct. 12-@ T. Bay
24	Detrt. (Milw.)	16	Oct. 19-@ Cleve.
3	@ Tampa Bay	21	Oct. 26-Minnesota
7	@ Miami	27	Nov. 2 -@ Pittsb.
22	N.Y. Jets	27	Nov. 9-S. Fran. (M)
19	Minn. (Milw.)	7	
12	@ Buffalo	19	Nov. 16-@ N.Y. G.
10	Philadelphia	21	Nov. 23—@ Minn.
21	@ Washington	38	Nov. 30-T. Bay (M)
14	Chicago	15	Dec. 7-@ Chicago
18	@ Detroit	13	Dec. 14—Houston
24	6	316	Dec. 21-@ Detroit

Houston Oilers

(Dallas Leads Series, 2-1)

			5.2
Year	Site	Winner-Score	Att.
1970	Dallas	Dallas, 52-10	50,504
1974	Houston	Dallas, 10-0	49,775
1979	Dallas	Houston, 30-24	63,897

Kansas City Chiefs

	(Serie		
Year	Site	Winner-Score	Att.
1970	Kan. City	Dallas, 27-16	51,158
1975	Dallas	Kan. City, 34-31	63,539

Los Angeles Rams

(Los Angeles Leads Series, 8-7) Year Site Winner-Score Att. 1960 Dallas L.A., 38-13 16,000 Dallas, 27-17 1962 L.A. 26,907 1967 Dallas L.A., 35-13 75,229 L.A., 24-23 L.A., 31-0 1969 L.A. 79,105 1969* Miami 31,151 1971 Dallas Dallas, 28-21 66,595 L.A., 37-31 1973 L.A. 81,428 1973+ Dallas Dallas, 27-16 64,291 Dallas, 18-7 Dallas, 37-7 1975 Dallas 49,091 1975± L.A. 84,483 1976† Dallas L.A., 14-12 62,436 L.A., 27-14 1978 65.749 1978± L.A. Dallas, 28-0 67,470 1979 Dallas Dallas, 30-6 64,462

L.A., 21-19

64,792

1980 Dec. 15 at Los Angeles *Playoff Bowl †Divisional Playoff Game ‡NFC Championship Game

1979† Dallas

ı		LOS A	NGE	LES RAMS
	'79	Results (9	-7)	'80 Schedule
	17 13 27 6 21 35 6 16 14 24 23 20 26 27 34	Oakland @ Denver S. Francisco @ Tampa Bay St. Louis @ N. Orleans @ DALLAS San Diego N.Y. Giants @ Seattle @ Chicago Atlanta @ S. Fran. Minnesota @ Atlanta	24 9 24 21 0	Sept. 7—Detroit Sept. 11—@ T. Bay Sept. 21—Green Bay Sept. 28—@ NY G. Oct. 5—S. Francisco Oct. 12—@ St. Louis Oct. 19—@ S. Fran. Oct. 26—@ Atlanta Nov. 2—N. Orleans Nov. 9—Miami Nov. 16—@ N. Eng. Nov. 24—@ N. Orl. Nov. 30—NY Jets Dec. 7—@ Buffalo
	14	New Orleans_	29	Dec. 15—DALLAS
	323		309	Dec. 21—Atlanta

Miami Dolphins

(Miami Leads Series, 2-1)

Year	Site	Winner-Score	Att.
1971*	N. Orleans	Dallas, 24-3	81.035
1973	Dallas	Miami, 14-7	64,100
1978	Miami	Miami, 23-16	69,414
*Super	Bowl VI.	lan. 16, 1972	5/



Septien hits field goal against Rams in 1979.

Minnesota Vikings

(Dallas Leads Series, 10-4)

Year	Site	Winner-Score	Att.
1961	Dallas	Dallas, 21-7	20,500
1961	Minn.	Dallas, 28-0	33,070
1966	Dallas	Dallas, 28-17	64,116
1968	Dallas	Dallas, 20-7	47,644
1968#	Miami	Dallas, 17-13	22,961
1970	Minn.	Minn., 54-13	47,900
1971*	Minn.	Dallas, 20-12	49,100
1973+	Dallas	Minn., 27-10	64,524
1974	Dallas	Minn., 23-21	57,847
1975*	Minn.	Dallas, 17-14	48,341
1977	Minn.	Dallas, 16-10 (OT)	47,678
1977+	Dallas	Dallas, 23-6	61,968
1978	Dallas	Minn., 21-10	61,848
1979	Minn.	Dallas, 36-20	47,572
*Divisi	onal Play		

*Divisional Playoff Game †NFC Championship Game ‡Playoff Bowl

New England Patriots

(Dallas Leads Series, 3-0)

,		
Site	Winner-Score	Att.
Dallas	Dallas, 44-21	65,708
N. Eng.	Dallas, 34-31	60,905
Dallas	Dallas, 17-10	63,263
	Site Dallas N. Eng.	Dallas Dallas, 44-21 N. Eng. Dallas, 34-31

New Orleans Saints

(Dallas Leads Series, 8-1)

Year	Site	Winner-Score	Att.
1967	Dallas	Dallas, 14-10	52,562
1967	N.O.	Dallas, 27-10	83,437
1968	N. O.	Dallas, 17-3	84,728
1969	N. O.	Dallas, 21-17	79,567
1969	Dallas	Dallas, 33-17	68,282
1971	N. O.	N. O., 24-14	83,088
1973	Dallas	Dallas, 40-3	53,972
1976	N. O.	Dallas, 24-6	61,413
1978	Dallas	Dallas, 27-7	57,920

New York Giants

(Dallas Leads Series, 26-9-2)

Site	Winner-Score	Att.
New York	Tie. 31-31	55,033
Dallas	New York, 31-10	41,500
New York	Dallas, 17-16	60,254
Dallas	New York, 41-10	45,668
New York	New York, 41-31	62,694
New York	New York, 37-21	62,889
Dallas	New York, 34-27	29,635
Dallas	Tie, 13-13	33,225
New York	Dallas, 31-21	63,031
Dallas	Dallas, 31-2	59,366
New York	Dallas, 38-20	62,871
Dallas	Dallas, 52-7	60,010
New York	Dallas, 17-7	62,735
Dallas	Dallas, 38-24	66,209
Dallas	New York, 27-21	72,163
New York	Dallas, 28-10	62,617
Dallas	Dallas, 25-3	58,964
	Co	ntinued
	New York Dallas New York Dallas New York New York Dallas New York	New York Dallas New York Dallas New York Dallas New York New York New York Dallas

NFW	YORK	GIANT	rs

'80 Schedule

'79 Results (6-10)

17	@ Phila.	23	Sept. 7-@ S. Louis
14	St. Louis	27	Sept. 14-Wash.
0	@ Wash.	27	Sept. 22-@ Phila.
13	Philadelphia	17	Sept. 28-L. Angeles
14	@ N. Orleans	24	Oct. 5-@ DALLAS
17	Tampa Bay	14	Oct. 12-Phila.
32	San Francisco	16	Oct. 19-@ S. Diego
21	@ Kansas City	17	Oct. 26—Denver
20	@ L. Angeles	14	Nov. 2-@ T. Bay
14	DALLAS	16	Nov. 9-DALLAS
24	Atlanta	3	1000
3	@ Tampa Bay	31	Nov. 16-Green Bay
3 14	Washington		Nov. 23—@ S. F.
7	@ DALLAS	28	Nov. 30-St. Louis
20	@ St. Louis	29	Dec. 7-@ Seattle
7	Baltimore	31	Dec. 13—@ Wash.
23	7 -	323	Dec. 21—Oakland



Amos Marsh breaks loose against the Giants in 1962.

New York Giants Cont.

New	TOTK Glants	Cont.	
1970	Dallas	Dallas, 28-10	57,236
1970	New York	New York, 23-20	62,938
1971	Dallas	Dallas, 20-13	68,378
1971	New York	Dallas, 42-14	62,815
1972	New York	Dallas, 23-14	62,725
1972	Dallas	New York, 23-3	64,602
1973	Dallas	Dallas, 45-28	64,898
1973	N. Haven	Dallas, 23-10	70,128
1974	Dallas	New York, 14-6	46,353
1974	N. Haven	Dallas, 21-7	61,191
1975	New York	Dallas, 13-7	56,511
1975	Dallas	Dallas, 14-3	53,329
1976	New York	Dallas, 24-14	76,042
1976	Dallas	Dallas, 9-3	58,870
1977	Dallas	Dallas, 41-21	64,215
1977	New York	Dallas, 24-10	74.532
1978	New York	Dallas, 34-24	73,265
1978	Dallas	Dallas, 24-3	64,869
1979	New York	Dallas, 16-14	76,490
1979	Dallas	Dallas, 28-7	63,787
1000	Oat E at	Delles	

1980 Oct. 5 at Dallas 1980 Nov. 9 at New York

New York Jets

(Dallas Leads Series, 3-0)

Site	Winner-Score	Att.
Dallas	Dallas, 52-10	66,689
New York	Dallas, 31-21	37,279
New York	Dallas, 30-7	52,532
	Dallas New York	Dallas Dallas, 52-10 New York Dallas, 31-21

Oakland Raiders

(Oakland Leads Series, 1-0) Year Site Winner-Score Att. 1974 Oakland Oakland, 27-23 45.850

Dec. 7 at Oakland 1980

OAKLAND RAIDERS '79 Results (9-7) '80 Schedule 24 @ L. Angeles 17 Sept. 7-@ K. City 10 @ San Diego 30 | Sept. 14-@ S. D. @ Seattle 10 Sept. 21-Wash. @ Seattle 27 @ Kans. City 35 Sept. 28-@ Buffalo Denver 27 Oct. 5-Kans. City 13 Miami Oct. 12-San Diego 50 Atlanta 19 Oct. 20-@ Pitts. 19 @ N.Y. Jets 28 Oct. 26—Seattle Nov. 2—Miami 45 San Diego 22 23 San Francisco 10 @ Houston 31 Kansas City 24 @ Denver 10 Nov. 9-Cincinnati 17 Nov. 17-@ Seattle 21 Nov. 23-@ Phila. 14 Dec. 1-Denver 42 @ N. Orleans 35 Dec. 7-DALLAS 19 Cleveland 14 24 Seattle 29 Dec. 14-@ Denver 365 337 Dec. 21-@ NY G.

Philadelphia Eagles

(Dallas Leads Series, 26-13)

(-	Janas	Leads ochies, L	,
Year	Site	Winner-Score	Att.
1960	Dallas	Phil., 27-25	18,500
1961	Dallas	Phil., 43-7	25,000
1961	Phil.	Phil., 35-13	60,127
1962	Dallas	Dallas, 41-19	18,645
1962	Phil.	Phil., 28-14	58,070
1963	Phil.	Phil., 24-21	60,671
1963	Dallas		23,694
1964	Dallas		55,972
1964	Phil.	Phil., 24-14	60,671
1965	Dallas		56,249
1965	Phil.	Dallas, 21-19	54,714
1966	Dallas	Dallas, 56-7	69,372
1966	Phil.	Phil., 24-23	60,658
1967	Phil.	Phil., 21-14	60,740
1967	Dallas	Dallas, 38-17	55,834
1968	Phil.	Dallas, 45-13	60,858
1968	Dallas		72,083
1969	Phil.	Dallas, 38-7	60,658
1969	Dallas	Dallas, 49-14	71,509
1970	Phil.	Dallas, 17-7	59,728
1970	Dallas	Dallas, 21-17	55,736
1971	Phil.	Dallas, 42-7	65,358
1971	Dallas	Dallas, 20-7	60,178
1972	Dallas	Dallas, 28-6	55,850

Continued



Reeves leaps for TD against Eagles at Franklin Field in 1966.

Philadelphia Eagles Cont.

1972	Phil.	Dallas, 28-7	65,720
1973	Phil.	Phil., 30-16	65,954
1973	Dallas	Dallas, 31-10	61,985
1974	Phil.	Phil., 13-10	64.088
1974	Dallas	Dallas, 31-24	43,586
1975	Phil.	Dallas, 20-17	64,889
1975	Dallas	Dallas, 27-17	57,893
1976	Dallas	Dallas, 27-7	54,052
1976	Phil.	Dallas, 26-7	55,072
1977	Phil.	Dallas, 16-10	65,507
1977	Dallas	Dallas, 24-14	60,289
1978	Dallas	Dallas, 14-7	60,525
1978	Phil.	Dallas, 31-13	64,667
1979	Dallas	Phil., 31-21	62,417
1979	Phil.	Dallas, 24-17	71,434

Oct. 19 at Philadelphia 1980 1980 Dec. 21 at Dallas

PHILADELPHIA EAGLES

'79	Results (11	-5)	'80 Schedule
23	N.Y. Giants	17	Sept. 7-Denver
10	Atlanta	14	Sept. 14-@ Minn.
26	@ N. Orleans	14	Sept. 22-N.Y. Gts.
17	@ N.Y. Giants	13	Sept. 28-@ St. L.
17	Pittsburgh	14	Oct. 5-Washington
28	@ Wash.	17	Oct. 12-@ N.Y. G
24	@ St. Louis	20	Oct. 19 DALLAS
7	Washington	17	Oct. 26-Chicago
13	@ Cincinnati	37	Nov. 2-@ Seattle
19	Cleveland	24	Nov. 9 -@ N. O.
31	@ DALLAS	21	Nov. 16—@ Wash.
16	St. Louis	13	
21	@ Green Bay	10	Nov.23—Oakland
44	Detroit	7	Nov. 30-@ S. Diego
17	DALLAS	24	Dec. 7-Atlanta
26	@ Houston	20	Dec. 14-St. Louis
339		282	Dec. 21-@ DALLAS

Pittsburgh Steelers

(Pittsburgh Leads Series, 11-10)

		,	
Year	Site	Winner-Score	Att.
1960	Dallas	Pitts., 35-28	30.000
1961	Dallas	Dallas, 27-24	23,500
1961	Pitts.	Pitts., 37-7	17,519
1962	Dallas	Pitts., 30-28	19,478
1962	Pitts.	Dallas, 42-27	23,106
1963	Pitts.	Pitts., 27-21	19,047
1963	Dallas	Pitts., 24-19	24,136
1964	Pitts.	Pitts., 23-17	35,594
1964	Dallas	Dallas, 17-14	35,271
1965	Pitts.	Pitts., 22-13	37,804
1965	Dallas	Dallas, 24-17	57,293
1966	Dallas	Dallas, 52-21	58,453
1966	Pitts.	Dallas, 20-7	42,185
1967	Pitts.	Dallas, 24-21	39,641
1968	Dallas	Dallas, 28-7	55,069
1969	Pitts.	Dallas, 10-7	24,990
1972	Dallas	Dallas, 17-13	65,682
1975*	Miami	Pitts., 21-17	80.187
1977	Pitts.	Pitts., 28-13	49,761
1978+	Miami	Pitts., 35-31	78,656
1979	Pitts.	Pitts., 14-3	50,199
*0	D I V	1- 10 1070	

*Super Bowl X, Jan. 18, 1976 †Super Bowl XIII, Jan. 21, 1979

St. Louis Cardinals (Dallas Leads Series, 21-14-1)

Year Site Winner-Score Att. 1960 St. Louis St. Louis, 12-10 23.128 St. Louis, 31-17 St. Louis, 31-13 1961 20,500 Dallas 1961 St. Louis 15.384 1962 Dallas St. Louis, 28-24 16.027 1962 St. Louis St. Louis, 52-20 14.201 1963 St. Louis, 34-7 Dallas 36,432 Dallas, 28-24 1963 St. Louis 12,695 1964 Dallas St. Louis, 16-6 36,605 1964 St. Louis Dallas, 31-13 28,253 1965 St. Louis St. Louis, 20-13 32.034 1965 Dallas Dallas, 27-13 38,499 St. Louis Tie. 10-10 1966 50.673 1966 Dallas Dallas, 31-17 76,965 Dallas, 46-21 1967 Dallas 68.787 1968 Dallas Dallas, 27-10 48.296 1969 Dallas Dallas, 24-3 62,134 1970 St. Louis St. Louis, 20-7 50.780

St. Louis, 38-0

1970

Dallas

69,323 Continued



Staubach, protected by Fitzgerald, fires a pass against the Cardinals.

St. Louis Cardinals Cont.

St. LC	ouis Cardir	iais Cont.	
1971	St. Louis	Dallas, 16-13	50,486
1971	Dallas	Dallas, 31-12	66,672
1972	Dallas	Dallas, 33-24	65,218
1972	St. Louis	Dallas, 27-6	49,787
1973	Dallas	Dallas, 45-10	64,729
1973	St. Louis	Dallas, 30-3	43,946
1974	St. Louis	St. Louis, 31-28	49,885
1974	Dallas	Dallas, 17-14	64.146
1975	Dallas	Dallas, 37-31	52,417
1975	St. Louis	St. Louis, 31-17	49,701
1976	St. Louis	St. Louis, 21-17	50,317
1976	Dallas	Dallas, 19-14	62,498
1977	St. Louis	Dallas, 30-24	50,129
1977	Dallas	St. Louis, 24-17	64,038
1978	Dallas	Dallas, 21-12	62,760
1978	St. Louis	Dallas, 24-21 OT	48,991
1979	St. Louis	Dallas, 22-21	50,855
1979	Dallas	Dallas, 22-13	64,300

1980 Nov. 2 at St. Louis 1980 Nov. 16 at Dallas

ST. LOUIS CARDINALS

	SI. LUU	113	CARDINALS
'79	Results (4-1	2)	'80 Schedule
21	DALLAS		Sept. 7-N.Y. Giants
17	@ N.Y. Giants	14	Sept. 14-@ S. F.
21	Pittsburgh	24	Sept. 21-@ Detroit
7	Washington	17	Sept. 28 -Phila.
0	@ Los Angeles	21	Oct. 5—@ N.O.
24	@ Houston	17	Oct. 12-L. Angeles
20	Philadelphia	24	
13	@ DALLAS	22	Oct. 26-@ Balt.
10	Cleveland	38	Nov. 2-DALLAS
37	Minnesota	7	Nov. 9-Atlanta
27	@ Washington	28	Nov. 16—@ Dallas
13	@ Phila.	16	
28	@ Cincinnati	34	Nov. 23—Kans. City
13	San Francisco	10	Nov. 30-@ N.Y. G
29	N.Y. Giants	20	Dec. 7-Detroit
6	@ Chicago	42	Dec. 14-@ Phila.
207		250	Dec 21 Wash

San Diego Chargers

(Dallas Leads Series, 1-0) Year Site Winner-Score Att. 1972 San Diego Dallas, 34-28 54,476

1980 Oct. 26 at Dallas

'79 Results (12-4) 33 @ Seattle 16 30 Oakland 10	'80 Schedule Sept. 7—@ Seattle
	Sent 7 @ Seattle
27 Buffalo 19 21 @ N. England 27 31 San Francisco 9 0 @ Denver 7 20 Seattle 10 40 @ L. Angeles 16 22 @ Oakland 45 20 @ Kans. City 14 26 @ Cincinnati 24 35 Pittsburgh 7 28 Kansas City 7 28 Kansas City 7 28 Kansas City 7 28 Kansas City 7 28 Konsas City 7 28 Kansas City 7 29 Kansas City 7 20 Kansas City 7 20 Kansas City 7 21 Control 17 22 Control 18 23 Denver 7 2411	Sept. 14—Oakland Sept. 21—@ Denver Sept. 28—@ K. City Oct. 5—Buffalo Oct. 12—@ Oakland Oct. 19—N.Y. Giants Oct. 26—@ DALLAS Nov. 2—@ Cinci. Nov. 9—Denver Nov. 16—Kans. City Nov. 20—@ Miami Nov. 30—Phila. Dec. 7—@ Wash. Dec. 13—Seattle

San Francisco 49ers

(Dallas Leads Series, 7-4-1) Year Site Winner-Score Att. San Fran., 26-14 1960 Dallas 10.000 San Fran., 31-24 29,563 1963 San Fran. 1965 Dallas Dallas, 39-31 39,677 1967 San Fran., San Fran., 24-16 27,182

Continued

	SAN FR	ANC	ISCO 49ers
'79	Results (2-1	4)	'80 Schedule
22	@ Minnesota	28	Sept. 7-@ N.O.
13	DALLAS	21	Sept. 14-St. Louis
24	@ Los Angeles	27	Sept. 21-@ N.Y. J
21	New Orleans	30	Sept. 28—Atlanta
9	@ San Diego	31	Oct. 5-@ L. A.
24	Seattle	38	Oct. 12- @ DAL.
16	@ N.Y. Giants	32	Oct. 19-L. Angeles
20	Atlanta	15	Oct. 26-T. Bay
27	Chicago	28	Nov. 2-@ Detroit
10	@ Oakland	23	Nov. 9G. Bay (M)
20	@ N. Orleans	31	Nov. 16—@ Miami
28	Denver	38	
20	Los Angeles	26	Nov. 23—N.Y. Gts.
10	@ St. Louis	13	Nov. 30-N. Eng.
23	Tampa Bay	7	Dec. 7N. Orleans
21	@ Atlanta	31	Dec. 14@ Atlanta
308	7	116	Dec. 21—Buffalo



Chargers close in on Garrison in 1972.

San F	rancisco 49	9ers Cont.	
1969	Dallas	Tie, 24-24	62,348
970*	San Fran.	Dallas, 17-10	59,625
1971+	Dallas	Dallas, 14-3	66,311
1972	Dallas	San Fran., 31-10	65,124
1972*	San Fran.	Dallas, 30-28	61,214
1974	Dallas	Dallas, 20-14	50,018
1977	San Fran.	Dallas, 42-35	55,848
1979	San Fran.	Dallas, 21-13	56,728

1980 Oct. 12 at Dallas *Divisional Playoff Game †NFC Championship Game

1

Seattle Seahawks

(Dallas Leads Series, 1-0) Year Site Winner-Score Att. 1976 Seattle Dallas, 28-13 62,027

1980 Nov 27 at Dallas

SEATTLE SEAHAWKS '79 Results (9-7) '80 Schedule San Diego 16 33 Sept. 7-San Diego Sept. 14—@ K. City Sept. 21—N. Eng. Sept. 28—@ Wash. @ Miami 10 19 Oakland 27 10 34 @ Denver 37 Oct. 5-@ Houston 6 Kansas City 24 Oct. 12—Cleveland 35 @ S. Fran. 24 @ San Diego 10 20 Oct. 19-@ N.Y. J Oct. 26-@ Oakland 34 Houston 14 31 @ Atlanta 28 Nov. 2-Philadelphia 0 Los Angeles 24 Nov. 9-Kans. City 29 @ Cleveland 24 Nov. 17-Oakland 38 New Orleans 24 Nov. 23-@ Denver N.Y. Jets 30 @ Kans. City 37 Nov. 27-@ DAL. 21 28 Denver 23 Dec. 7-N.Y. Giants 29 @ Oakland 24 Dec. 13-@ S. D. Dec. 21-Denver 378 372

Tampa Bay Buccaneers

(Dallas Leads Series, 1-0)

Year Site Winner-Score Att. 1977 Dallas Dallas, 23-7 55,316

1980 Sept. 21 at Dallas

TAMPA BAY BUCCANEERS '79 Results (10-6) '80 Schedule 31 Detroit 16 Sept. 7—@ Cinci. Sept. 11—L. Angeles Sept. 11—L. Angeles Sept. 21—@ DAL. 21 Los Angeles 6 Sept. 21—@ DAL. 31 Gent. 31 Oct. 6—@ Chicago Oct. 31 O Green Bay 3 | Oct. 26-@ S. Fran. 21 12 @ Minnesota 10 Nov. 2-N. Y. Giants @ Atlanta 17 | Nov. 9—Pittage. @ Atlanta 14 | Nov. 16—@ Minn. 14 16 31 N.Y. Giants 22 Minnesota 23 Nov. 30-G.B. (M) Chicago 14 23 Dec. 7—Minnesota 0 Dec. 14—@ Detroit @ S. Fran. Kansas City 3 237 Dec. 20 - Chicago

Washington Redskins

(Dallas Leads Series, 22-16-2)

Year	Site	Winner-Score	Att.
1960	Wash.	Wash., 26-14	21.142
1961	Dallas	Tie, 28-28	17,500
1961	Wash.	Wash., 34-24	21,451
1962	Dallas	Tie, 35-35	15,730
1962	Wash.	Dallas, 38-10	49,888
1963	Wash.	Wash., 21-17	40,101
1963	Dallas	Dallas, 35-20	18,838
1964	Dallas	Dallas, 24-18	25,158
1964	Wash.	Wash., 28-16	49,219
1965	Dallas	Dallas, 27-7	61,577
1965	Wash.	Wash., 34-31	50,205
1966	Wash.	Dallas, 31-30	50,927
1966	Dallas	Wash., 34-31	64,198
1967	Wash.	Dallas, 17-14	50,566
1967	Dallas	Wash., 27-20	75,538
1968	Wash.	Dallas, 44-24	50,816
1968	Dallas	Dallas, 29-20	66,076
1969	Wash.	Dallas, 41-28	50,474
1969	Dallas	Dallas, 20-10	56,924
1970	Wash.	Dallas, 45-21	50,415

Continued



Dallas stops Washington's John Riggins in 1978 Monday nighter.

Washington	Redskins	Cont.
------------	----------	-------

1970	Dallas	Dallas, 34-0	57,936
1971	Dallas	Wash., 20-16	72,000
1971	Wash.	Dallas, 13-0	53,041
1972	Wash.	Wash., 24-20	53.039
1972	Dallas	Dallas, 34-24	65,136
1972*	Wash.	Wash., 26-3	53,129
1973	Wash.	Wash., 14-7	54,314
1973	Dallas	Dallas, 27-7	64,458
1974	Wash.	Wash., 28-21	54.395
1974	Dallas	Dallas, 24-23	63.243
1975	Wash.	Wash, 30-24 (OT)	55.004
1975	Dallas	Dallas, 31-10	61,091
1976	Wash.	Dallas, 20-7	55.004
1976	Dallas	Wash., 27-14	59,916
1977	Dallas	Dallas, 34-16	62,115
1977	Wash.	Dallas, 14-7	55,031
1978	Wash.	Wash., 9-5	55,031
1978	Dallas	Dallas, 37-10	64,905
1979	Wash.	Wash., 34-20	55,031
1979	Dallas	Dallas, 35-34	62,867

1980 Sept. 8 at Washington 1980 Nov. 23 at Dallas *NFC Championship Game

WASHINGTON REDSKINS

	TTASTITITO		1 ILLDSICITO
'79	Results (10-	6)	'80 Schedule
27	Houston	29	Sept. 8-DALLAS
27	@ Detroit	24	Sept. 14-@ N.Y. G
27	N.Y. Giants	0	Sept. 21-@ Oak.
17	@ St. Louis	7	Sept. 28-Seattle
16	@ Atlanta	7	Oct. 5-@ Phila.
17	Philadelphia	28	Oct. 13-@ Denver
13	@ Cleveland	9	Oct. 19-St. Louis
17	@ Phila.	7	Oct. 26-N. Orleans
10	New Orleans	14	Nov. 2-Minnesota
7	@ Pittsburgh	38	Nov. 9-@ Chicago
28	St. Louis	27	Nov. 16—Phila.
34	DALLAS	20	
6	@ N.Y. Giants	14	Nov. 23—@ DAL.
38	Green Bay	21	Nov. 30—@ Atlanta
28	Cincinnati	14	Dec. 7—San Diego
34	@ DALLAS	35	Dec. 13-N.Y. Gts.
348		295	Dec. 21-@ St. L.

The 1979 Season At A Glance

Cowboys 22, Cardinals 21

At St. Louis, September 2	
DALLAS 3 7 3 9-2 ST LOUIS 0 7 7 7-2	2
	2
Cowboys — FG Septien 37	
Cowboys — Newhouse 4 run (Septien kick)	
Cardinals — Chandler 2 pass from Hart (Wood kick)	t
Cowboys - FG Septien 24	
Cardinals - Tilley 18 pass from Hart (Wood kick)	
Cowboys — Hill 30 pass from Springs (kick failed)	
Cardinals — Anderson 76 run (Wood kick)	

Team Statistics

Cowboys - FG Septien 27 Attendance - 50,855

	Cowboys	Cardinals
First Downs	24	17
Total Net Yards	455	342
Net Yards Rushing	161	237
Net Yards Passing	294	105
Passes	21-35	12-29
Passes Intercented	By 2	0
Passes Intercepted Punts-Average	5-39.0	6-38.1
Fumbles-Lost	1-1	0-0
Penalties-Yards	6.35	6-50
Penalties-raids		

Rushing

Cowboys - Newhouse 18 for 108, 1 touchdown; Springs 15 for 30; Brinson 2 for 9; Hill 1 for 6; Staubach 1 for 9; P. Pearson 1 for 0; Laidlaw 2 for 0; Coldi 1 for 9; Saldi 1 for -1. Cardinals - Anderson 21 for 193,

touchdown; Morris 10 for 41; Harrell 1 for 3.

Passing

Cowboys - Staubach, 20 of 34 for 269 yards; Springs, 1 of 1 for 30 yards, 1 touchdown.

Cardinals - Hart, 12 of 29 for 112 yards, 2 touchdowns, 2 interceptions.

Receiving

Cowboys - D. Pearson, 5 for 99; Hill, 5 for 113, 1 touchdown; DuPree, 3 for 32; Springs 2 for 10; P. Pearson 2 for 19; Cosbie, 2 for 12; Newhouse, 1 for 9; Saldi, 1 for 5.

Cardinals - Morris, 4 for 28; Chandler, 4 for 21, 1 touchdown; Gray, 2 for 32; Tilley, 2 for 31, 1 touchdown.

Cowboys 21, 49ers 13

At San Francisco, September 9

49ers — FG Wersching 30 Cowboys - FG Septien 23 Cowboys - FG Septien 51 49ers - Simpson 1 run (Wersching kick) Cowboys - D. Pearson 22 pass from Staubach (Septien kick) Cowboys - DuPree 13 pass from Staubach (kick failed) 49ers - FG 44 Wersching Cowboys - Martin tackles DeBerg in end zone for safety Attendance - 56.728

Team Statistics

	Cowboys	
First Downs	19	16
Total Net Yards		294
Net Yards Rushing	98	63
Net Yards Passing	249	231
Passes	20-33	19-33
Passes Intercepted		0
Punts-Average	6-40.7	5-36.6
Fumbles-Lost	2-1	1-1
Penalties-Yards	14-125	8-64

Rushing

Cowboys - Dorsett 19 for 54; Newhouse, 13 for 39; Laidlaw, 3 for 7; Staubach, 1 for -2.
49ers - Simpson, 14 for 43; Hogan, 3 for 8; Jackson, 5 for 7; Elliot, 1 for 3; Owens, 1 for 2.

Passing

Cowboys - Staubach, 20 of 33 for 259 yards, 2 touchdowns. 49ers - DeBerg, 19 of 33 for 239 yards, 1 interception.

Receiving

Cowboys - Hill, 6 for 96; D. Pearson, 4 for 62, 1 touchdown; DuPree, 3 for 44, 1 touchdown; P. Pearson, 3 for 38: Dorsett, 2 for 6; Cosbie, 1 for 10; Newhouse, 1 for 3.

49ers - Shumann, 4 for 44; Solomon, 3 for 57; Francis, 2 for 32; Elliott, 2 for 32; Hogan, 2 for 26; Jackson, 2 for 26; Bruer, 2 for 18; Simpson, 2 for 4.

Cowboys 24, Bears 20

At Dallas, September 16

CHICAGO 7 - 20 7 - 24 3 DALLAS 7 Bears — Evans 6 run (Thomas kick) Cowboys - Hill 42 pass from Staubach (Septien kick)

Cowboys — FG Septien 46 Bears - Richards 52 pass from Evans (kick blocked)

Cowboys - DuPree 11 pass from Staubach (Septien kick)

Bears - Scott 64 pass from Evans (Thomas kick)

Cowboys - Hill 22 pass from Staubach (Septien kick) Attendance — 64.056

Team Statistics

	Bears	Cowboys
First Downs	14	26
Total Net Yards	318	420
Net Yards Rushing	200	214
Net Yards Passing	. 118	206
Passes		18-31
Passes Intercepted By		1
Punts-Average	7-40.4	5.41.4
Fumbles-Lost	1-1	3-3
Penalties-Yards		4.35

Rushing

Bears - Payton, 22 for 134; Williams, 12 for 43; Evans, 2 for 23, 1 touchdown

Cowboys - Dorsett, 20 for 108; Laidlaw, 12 for 52; Staubach, 4 for 21; Newhouse, 9 for 17; D. Pearson, 1 for 16.

Passing

Bears - Evans, 5 of 16 for 155 yards, 2 touchdowns, 1 interception. Cowboys - Staubach, 18 of 31 for 222 yards, 3 touchdowns.

Receiving

Bears — Richards, 3 for 79, 1 touchdown; Scott, 2 for 76, 1 touchdown. Cowboys — Hill, 5 for 91, 2 touchdowns; D. Pearson, 3 for 38; P. Pearson, 2 for 36; Saldi, 2 for 22; Springs, 3 for 20; DuPree, 2 for 12, 1 touchdows down; Dorsett, 1 for 3.

Browns 26, Cowboys 7

At Cleveland, September 24

DALLAS	. 7	0	0	0	7
CLEVELAND	. 20	0	0	6	26
Browns — Logan	23 pa	ss fr	om	Sipe	
(kick failed)				-	
Browns — Newsor	ne 48	pass	s fro	m Sip	e

(Cockroft kick) Browns - Darden 39 pass interception

(Cockroft kick)

Cowboys - Hill 48 pass from Staubach (Septien kick)

Browns - M. Pruitt 2 run (kick blocked) Attendance - 80,123

Team Statistics

	Cowboys	Browns
First Downs	20	15
Total Net Yards	394	311
Net Yards Rushing	123	82
Net Yards Passing	271	229
Passes	21-39	15-28
Passes Intercepted	Bv 1	2
Punts-Average	5-42.8	8-36.4
Fumbles-Lost	3-3	1.0
Penalties-Yards	5-52	2-19

Rushing

Cowboys - Dorsett, 14 for 64: Laid-

law, 13 for 49; Staubach, 2 for 11; Du-Pree, 1 for -1.

Browns - M. Pruitt, 14 for 31, 1 touchdown; C Hill, 7 for 24; G. Pruitt, 6 for 15; Sipe, 1 for 1; C. Miller, 2 for 7; Moriarty, 2 for 5; Feacher, 1 for -1.

Passing

Cowboys - Staubach, 21 of 39 for 303 yards, 1 touchdown, 2 interceptions.

Browns - Sipe, 15 of 28 for 239 yards, 2 touchdowns, 1 interception.

Receiving

Cowboys — D. Pearson, 5 for 109; Hill, 3 for 70, 1 touchdown; Laidlaw, 3 for 9; DuPree, 3 for 29; P. Pearson, 5 for 34; Cosbie, 1 for 7; Dorsett, 1 for 9; Saldi, 1 for 15; Wilson, 1 for 21. Browns — Rucker, 5 for 57; Newsome, 3 for 53, 1 touchdown; C. Miller, 3 for 55; Logan, 2 for 42, 1 touchdown; G. Pruitt, 1 for 27; M. Pruitt, 1 for 5.

Cowboys 38, Bengals 13

At Dallas, September 30

CINCINNATI DALLAS 10 Bengals – FG Bahr 48 Cowboys – Laidlaw 3 run (Septien kick)

Cowboys - Laidlaw 1 run (Septien kick) Cowboys - DuPree 3 pass from

Staubach (Septien kick)

Bengals — FG Bahr 38
Bengals — Bass 10 pass from Anderson (Bahr kick)

Cowboys — FG Septien 26

Cowboys - Hill 9 pass from Staubach (Septien kick)

Cowboys - Springs 1 run (Septien kick) Attendance - 63.179

Team Statistics

	Bengale	Cowboys
First Downs	20	24
Total Net Yards		370
Net Yards Rushing		194
Net Yards Passing	181	176
Passes		13-26
Passes Intercepted E	3y . 1	3
Punts-Average	5-49.8	4-48.7
Fumbles-Lost		0.0
Penalties-Yards		10-70

Rushing

Bengals — Alexander, 9 for 34; Johnson, 9 for 33; Griffin, 8 for 24; Anderson, 2 for 13.

Cowboys -Dorsett, 20 for Springs, 7 for 30, 1 touchdown; Laid-law, 8 for 26, 2 touchdowns; Brinson, 5 for 13; Staubach, 2 for 6.

Passing

Bengals — Anderson, 17 of 33 for 187 yards, 1 touchdown, 2 interceptions; Thompson, 2 of 3 for 22 yards, 1 interception.

Cowboys __ Staubach 12 of 25 for 164 yards, 2 touchdowns, 1 interception; D. White, 1 of 1 for 12 yards.

Receiving

Bengals — Bass, 8 for 108, 1 touch-down; Griffin, 4 for 32; Kreider, 3 for 20; Ross, 1 for 18; Curtis, 1 for 14; Corbett, 1 for 10; Alexander, 1 for 7. Cowboys – Hill, 5 for 71, 1 touchdown; D. Pearson, 3 for 65; Dorsett, 2 for 26; DuPree, 3 for 14, 1 touchdown.

Cowboys 36, Vikings 20

At Minnesota, October 7

..... 3 20 6 - 36DALLAS MINNESOTA 7 3 10 0 — Cowboys — FG Septien 34 Vikings — Tucker 2 pass from Kramer MINNESOTA 3 10 0 - 20

(Danmeier kick)

Cowboys - Dorsett 5 run (Septien kick) Cowboys - Dorsett 3 run (Septien kick) Cowboys - Barnes 33 fumble return (kick blocked)

Vikings - FG Danmeier 37 Vikings - FG Danmeier 35

Vikings - S. White 28 pass from Kramer (Danmeier kick)

Cowboys - Dorsett 30 run (Septien kick)

Cowboys - P. Pearson 6 run (kick blocked)

Attendance - 47.572

Team Statistics

	Cowboys	Vikings
First Downs	25	14
Total Net Yards	446	240
Net Yards Rushing		61
Net Yards Passing	167	179
Passes	15-23	18-34
Passes Intercepted	By 0	0
Punts-Average	4-38.8	5-38.0
Fumbles-Lost	5-2	2-2
Penalties Yards	4-53	2-25

Rushing

Cowboys — Dorsett, 21 for 145, 3 touchdowns; Laidlaw, 8 for 15; Newhouse, 4 for 14; Springs, 2 for 19; Staubach, 3 for 2; D. White, 1 for 25; Brinson, 4 for 22; DuPree, 1 for 20; P. Pearson, 2 for 17, 1 touchdown. Vikings — Foreman, 10 for 19; Young, 9 for 29; R. Miller, 2 for 12; Kramer, 1 for 1.

1 for 1.

Passing

Cowboys - Staubach, 15 of 23 for 174 yards.

Vikings ... Kramer, 18 of 34 for 206 yards, 2 touchdowns.

Receiving

Cowboys — Dorsett, 5 for 47; Du-Pree, 2 for 34; Johnson, 1 for 13; P. Pearson, 2 for 27; Laidlaw, 1 for 11; Springs, 2 for 4; D. Pearson, 1 for 18; Hill, 1 for 20.

Vikings — Rashad, 4 for 42; S. White, 7 for 131, 1 touchdown; Tucker, 2 for 6, 1 touchdown; Young, 4 for 19; Foreman, 1 for 8.

Cowboys 30, Rams 6

At Dallas, October 14

LOS ANGELES ... 0 DALLAS 17 Cowboys — Hill 18 pass from Staubach

(kick failed) Cowboys — Dorsett 3 pass from Staubach (Septien kick)

Staubach (Septien Kick)
Rams – FG Corral 42
Rams – FG Corral 41
Cowboys – Saldi 23 pass from
Staubach (Septien kick)
Cowboys – FG Septien 32
Cowboys – Dorsett 1 run (Septien kick)

Attendance - 64,462

Team Statistics

First Downs Total Net Yards Net Yards Rushing Net Yards Passing Passes Passes Intercepted By Punts-Average	. 158 59 99 10-30 0 -43.4	Cowboys 23 403 201 202 15-22 5-50.0
	-43.4 . 1-1	

Rushing

Rams - Tyler, 8 for 34; Bryant, 5 for 16; Peacock, 2 for 9. Cowboys — Dorsett, 24 for 103, 1 touchdown; Staubach, 5 for 45; Newhouse, 9 for 22; Laidlaw, 6 for 21: Springs, 6 for 10.

Passing

Rams — Hayden, 9 of 26 for 122 yards, 1 interception; Ferragamo, 1 of 4 for 14 yards, 1 interception.

Cowboys — Staubach, 13 of 18 for 176 yards, 3 touchdowns; D. White, 2 of 3 for 62 yards; Springs, 0 of 1.

Receiving

Rams — Dennard, 5 for 82; R. Smith, 3 for 33; Tyler, 2 for 21.
Cowboys — Saldi, 4 for 66, 1 touchdown; Hill, 4 for 63, 1 touchdown; Wilsson, 1 for 45; D. Pearson, 2 for 27; Johnson, 1 for 14; P. Pearson, 1 for 12; DuPree, 1 for 8; Dorsett, 1 for 3, 1 touchdown.

Cowbovs 22. Cardinals 13

At Dallas, October 21

ne Danas,	-			,
ST. LOUIS	6	7	0	0 _ 13
DALLAS	3	14	ž	3 - 22
Cowboys — FG Sep				
Cardinals — FG Litt				
Cardinals — FG Litt				
Cowboys — DuPree			fron	n
Staubach (Septie				
Cowboys — Hill 10	pas	s froi	m St	aubach
(Septien kick)				
Cardinals — R. Gree	n :	106 k	ickot	f return
(Little kick)				
Cowboys — Safety,		l sna	pped	out of
end zone on pun				
Cowboys _ FG Sep				
Attendance — f	ι Δ 3	വ		

Team Statistics

Cardinals	s Cowboys
First Downs	3 12
Total Net Yards235	319
Net Yards Rushing 137	
Net Yards Passing 98	3 164
Passes 16-38	
Passes Intercepted By 2	2 0
Punts-Average5-49.8	6.43.3
Fumbles-Lost 4-2	
Penalties-Yards 4-36	6-55

Rushing

Cardinals — Anderson, 20 for 105; Morris, 8 for 23; Brown, 3 for 9; Hart, 1 for 0; Little, 1 for 0.

Cowboys — Dorsett, 20 for 111; Newhouse, 6 for 21; Laidlaw, 4 for 12; Staubach, 1 for 9; P. Pearson, 1 for 2.

Passing

Cardinals - Hart, 16 of 38 for 156

Cowboys - Staubach, 11 of 25 for 164 yards, 2 touchdowns, 2 interceptions.

Receiving

Cardinals — Anderson, 5 for 39; Childs, 2 for 26; Tilley, 1 for 24; Parris, 2 for 18; Gray, 2 for 17; Stief, 1 for 11; Brown, 1 for 11; Morris, 2 for 10. Cowboys — DuPree, 3 for 48, 1 touchdown; Hill, 2 for 30, 1 touchdown; Dearson, 1 for 29; Johnson, 1 for 28; Dorsett, 2 for 16; Saldi, 1 for 12; Laidlaw, 1 for 12

law, 1 for 1.

Steelers 14, Cowboys 3

At Pittsburgh, October 28

DALLAS	0	3	0	0 _	3
PITTSBURGH	0	7	7		14
Steelers - Harris 1	run	(Ba	hr ki	ck)	
Cowboys - FG Septien 32					
Steelers Harris 48 run (Bahr kick)					
Attendance - 50,199					

Team Statistics

First Downs		Steelers 16
Total Net Yards Net Yards Rushing Net Yards Passing	79	288 173 115
Passes Intercepted	By 0	11-25
Punts-Average Fumbles-Lost Penalties-Yards	0.0	9-38.6 0-0 4-45

Rushing

Cowboys - Dorsett, 19 for 73; New-house, 2 for 2; Laidlaw, 1 for 0; Staubach, 1 for 4.

Steelers – Harris, 18 for 102, 2 touchdowns; Thornton, 14 for 68; Bleier, 1 for 8; Bradshaw, 2 for –5.

Passing

Cowboys - Staubach, 11 of 25 for 113 yards; White, 7 of 17 for 95 yards, 1 interception.

Steelers _ Bradshaw, 11 of 25 for 126 yards.

Receiving

Cowboys - DuPree, 5 for 53; Laidlaw, 1 for 5; D. Pearson, 5 for 89; Dorsett, 3 for 8; P. Pearson, 1 for 9; Springs, 3 for 44.

Steelers - Stallworth, 7 for Swann, 3 for 29: Harris, 1 for -1.

Cowboys 16, Giants 14

At New York, November 4

NEW YORK 0 Cowboys — FG Septien 26 Giants — Perkins 32 pass from Simms (Danelo kick) Cowboys - FG Septien 37 Giants - Taylor 23 pass from Simms

(Danelo kick) Cowboys - D. Pearson, 32 pass from

Staubach (Septien kick) Cowboys - FG Septien 22 Attendance - 76,490

Team Statistics

Passes Intercepted By 1 1 Punts-Average 5-42.8 5-42.8 Fumbles-Lost 1-1 2
Penalties-Yards 4-30 4-5

Rushing

Cowboys - Dorsett, 16 for 36; Laid-law, 2 for 15; Newhouse, 9 for 24; Staubach, 4 for 19; Hill, 1 for 12. Giants - Taylor, 21 for 68; Kotar, 9

for 19; Simms, 2 for 29.

Passing

Cowboys - Staubach, 20 of 30 for 266 yards, 1 touchdown.
Giants — Simms, 10 of 16 for 150
yards, 2 touchdowns, 1 interception.

Receiving

Cowboys _ Springs, 3 for 32; Dorsett, 6 for 68; Laidlaw, 2 for 6; D. Pearson, 6 for 124, 1 touchdown; Hill, 2 for 17; Johnson, 1 for 19.

Giants — Perkins, 2 for 34, 1 touchdown; Gray, 2 for 33; Taylor, 2 for 29, 1 touchdown; Shirk, 3 for 47; Scales, 1 for 7.

Eagles 31, Cowboys 21

At Dallas, November 12

PHILADELPHIA . . 7 10 14 - 210 DALLAS Cowboys - Hill 48 pass from Staubach

(Septien kick) Eagles - Carmichael 32 pass from Jaworski (Franklin kick)

Eagles - Smith 29 pass from Walton (Franklin kick)

Eagles - FG Franklin 59 Eagles - Carmichael 13 pass from

Jaworski (Franklin kick) Cowboys - Hill 75 pass from Staubach (Septien kick)

Cowboys _ DuPree 5 pass from Staubach (Septien kick) Eagles - Montgomery 37 run

(Franklin kick) Attendance - 62,417

Team Statistics

Team otationed	
Eagles	Cowboys 17
First Downs	
Total Net Yards 328	408
Total Net Tarus	
Net Yards Rushing170	123
158	285
Net Yards Passing158	
Passes14-35	19-35
nasses teterenated Dv 1	0
Passes Intercepted By 1	
Punts-Average 8-39.0	7-40.6
Fullts-Average	2-2
Fumbles-Lost0-0	
Penalties-Yards 3-28	4-25
Penalties-Talus	-1 LU

Rushing

Eagles – Montgomery, 25 for 127, 1 touchdown; Harris, 5 for 26; Giamona, 4 for 11; Jaworski, 1 for 4; Barnes, 2 for 3; Campfield, 1 for -1.

Cowboys - Dorsett, 13 for 53; Staubach, 4 for 31; Newhouse, 5 for 16; Laidlaw, 3 for 12; Springs, 1 for 6; D. Pearson, 1 for 5.

Passing

Eagles – Jaworski, 12 of 29 for 145 yards, 2 touchdowns; Walton, 2 of 6 for 41 yards, 1 touchdown.

Cowboys – Staubach, 17 of 28 for 308 yards, 3 touchdowns; D. White, 2 of 6 for 14 yards, 1 interception; Springs, 0 of 1 for 0 yards.

Receiving

Eagles — Carmichael, 4 for 69, 2 touchdowns; Smith, 4 for 54, 1 touchdown; Krepfle, 1 for 24; Montgomery, 2 for 19; Campfield, 1 for 12; Harris, 2 for 8.

Cowboys _ Hill, 7 for 213, 2 touch-downs; Dorsett, 7 for 64; Springs, 2 for 22; Laidlaw, 1 for 12; D. Pearson, 1 for 6; DuPree, 1 for 5, 1 touchdown

Redskins 34, Cowboys 20

At Washington, November 18

DALLAS 3 7 WASHINGTON . . . 7 10 10 - 34 Redskins - McDaniels 4 pass from

Theismann (Moseley kick)
Cowboys — FG Septjen 34
Redskins — Riggins 3 run (Moseley kick)
Cowboys — FG Septjen 37

Redskins - Harmon 10 pass from Theismann (Moseley kick)

Redskins - FG Moseley 46 Cowboys - D. Pearson 19 pass from

Staubach (Septien kick)
Redskins – Thompson 11 pass from

Theismann (Moseley kick)
Cowboys _ D. Pearson 9 pass from D.
White (Septien kick)

Redskins - FG Moseley 45 Attendance - 55,031

Team Statistics

	Cowboys	Redskins
First Downs	27	19
Total Net Yards		306
Net Yards Rushing	85	104
Net Yards Passing	299	202
Passes	29-49	15-24
Passes Intercepted	By 0	3
Punts-Average	2-35.0	5-41.6
Fumbles Lost	3-2	1.0
Penalties-Yards	7-60	8-99

Rushing

Cowboys - Newhouse, 6 for 18; Dorsett, 14 for 43; Staubach, 2 for 4; Laidlaw, 3 for 17; Springs, 2 for 6; P. Pearson, 1 for -3.

Redskins - Riggins. Redskins - Riggins, 12 for 40, 1 touchdown; Malone, 14 for 21; Theismann, 2 for 6; Harmon, 4 for 22; Forte. 1 for 15.

Passing

Cowboys - Staubach, 23 of 38 for 276 yards, 1 touchdown, 3 interceptions; D. White, 6 of 11 for 74 yards, touchdown.

Redskins - Theismann, 15 of 24 for 210 yards, 3 touchdowns.

Receiving

Cowboys D Pearson, 8 for 134, 2 touchdowns; Dorsett, 8 for 61; Hill, 6 for 92; Springs, 2 for 18; Laidlaw, 2 for 11; P. Pearson, 1 for 7; DuPree, 1 for 21; Newhouse, 1 for 6.

Redskins - Buggs, 5 for 111; Mc-Daniel, 2 for 5, 1 touchdown; Thompson, 3 for 49, 1 touchdown; Forte, 2 for 24; Harmon, 2 for 14, 1 touchdown; Warren, 1 for 7.

Oilers 30, Cowboys 24

At Dallas, November 22

HOUSTON 7 10 6 7 – 30 DALLAS 14 7 0 3 – 24)
Cowboys - D. Pearson 56 pass from	•
Staubach (Septien kick) Oilers — Campbell 61 run (Fritsch kick)	
Cowboys — Newhouse 21 pass from	
Staubach (Septien kick)	
Oilers — FG Fritsch 27 Cowboys — Dorsett — 1 run (Septien	
kick)	
Oilers _ Campbell 27 run (Fritsch kick)	
Oilers - Renfro 47 pass from Pastorini (kick failed)	
Cowboys – FG Septien 44	
Oilers — Burrough 32 pass from	
Pastorini (Fritsch kick)	
Attendance — 63 897	

Team Statistics

C	Dilers	Cowboys 20
First Downs	17	20
Total Net Yards		371
Net Yards Rushing	224	92
Net Yards Passing	. 154	279
Passes	9-17	21-30
Passes Intercepted By	2	0
Punts-Average 4	-44.5	3-36.6
Fumbles-Lost	1-0	2-1
Penalties-Yards	4-45	5-42

Rushing

Oilers - Campbell, 33 for 195, 2 touchdowns; T. Wilson, 4 for 17; Carpenter, 3 for 14; Pastorini, 1 for -2. Cowboys - Dorsett, 12 for 54, 1 touchdown; Newhouse, 12 for 30; D. Pearson, 1 for 6; Staubach, 4 for 3; Laidlaw, 1 for -1.

Passing

Oilers - Pastorini, 9 of 17 for 163 yards, 2 touchdowns.

Cowboys — Staubach, 21 of 30 for 287 yards, 2 touchdowns, 2 interceptions.

Receiving

Oilers — Burrough, 3 for 55, 1 touchdown; Renfro, 2 for 53, 1 touchdown; Caster, 1 for 29; Barber, 2 for 16; Carpenter, 1 for 10.

Cowboys - D. Pearson, 5 for 118, 1 touchdown; Dorsett, 5 for 36; Newhouse, 2 for 36, 1 touchdown; Hill, 2 for 26; DuPree, 1 for 19; P. Pearson, 3 for 16; Cosbie, 1 for 7.

Cowboys 28, Giants 7

At Dallas, December 2

8

NEW YORK / 0 0 0-
DALLAS 0 7 14 7-2
Giants — Taylor 2 run (Danelo kick)
Cowboys - D. Pearson 7 pass from
Staubach (Septien kick)
Cowboys — D. Pearson 8 pass from
Staubach (Septien kick)
Cowboys - D. Pearson 44 pass from
Staubach (Septien kick)
Cowboys - Dorsett 1 run (Septien kick)
Attendance — 63,787

Team Statistics

	Cinner	Cowboys
First Downs	14	21
Total Net Yards	197	316
Net Yards Rushing .	99	166
Net Yards Passing	98	150
Passes	9-15	11-19
Passes Intercepted B	y 0	1
Punts-Average	6.38.5	3-38.3
Fumbles-Lost	2-2	1-0
Penalties-Yards		4-30

Rushing

Giants - Taylor, 24 for 69, 1 touchdown; Johnson, 6 for 27, Simms, 1

Cowboys - Dorsett, 29 for 108, 1 touchdown; Newhouse, 10 for 48; Springs, 2 for 6; Brinson, 2 for 3; Laidlaw, I for 1.

Passing

Giants - Simms, 9 of 15 for 130 yards, 1 interception. Cowboys — Staubach, 10 of 18 for 164 yards, 3 touchdowns; D. White, 1 of 1 for 10 yards.

Receiving

Giants — Shirk, 2 for 66; Taylor, 3 for 20; Robinson, 2 for 20; Johnson, 1 for 15; Gray, 1 for 9. Cowboys — D. Pearson, 5 for 88, 3 touchdowns; Springs, 1 for 27; Saldi, 2 for 21; Dorsett, 1 for 17; Hill, 1 for 11; Wilson, 1 for 10.

Cowboys 24, Eagles 17

At Philadelphia, December 8

DALLAS PHILADELPHIA .. 3 0 Cowboys - Laidlaw 1 run (Septien kick) Eagles — FG Franklin 27 Cowboys — FG Septien 40

Eagles - Montgomery 14 pass from Jaworski (Franklin kick) Cowboys - Newhouse 17 run (Septien kick)

Cowboys — Johnson 17 pass from Staubach (Septien kick) Eagles - Montgomery 1 run (Franklin

kick) Attendance — 71.434

Team Statistics

	Cowboys	Eagles
First Downs	19	18
Total Net Yards	279	284
Net Yards Rushing	185	180
Net Yards Passing	94	204
Passes		13.36
Passes Intercepted	Bv 1	0
Punts-Average	4-41.3	5.40.6
Fumbles-Lost		1-0
Penalties-Yards		2-6

Rushing

Cowboys - Newhouse, 12 for 68. touchdown; Laidlaw, 2 for 10; Dorsett, 9 for 36; Springs, 12 for 62; P. Pearson, 2 for -2; Staubach, 3 for 10; Brinson, 1 for 1.

Eagles - Harris, 5 for 15; Montgomery, 23 for 65, 1 touchdown.

Passing

Cowboys - Staubach, 11 of 21 for 105 yards, 1 touchdown.
Eagles — Jaworski, 13 of 36 for 216

yards, 1 touchdown, 1 interception.

Receiving

Cowboys — Hill, 3 for 33; P. Pearson, 3 for 27; Newhouse, 2 for 1; Dorsett, 1 for 11; Springs, 1 for 16; Johnson, 1 for 17, 1 touchdown.

Eagles — Krepfle, 3 for 31; Montgomery, 4 for 93, 1 touchdown; Campfield, 2 for 23; Carmichael, 1 for 34; Fitzkee, 2 for 24; Harris, 1 for 11.

Cowboys 35. Redskins 34

At Dallas, December 16

WASHINGTON IU	,	υ	1/ - 34
DALLAS 0		7	14 - 35
Redskins - FG Mosele	y 24		
Redskins - Theismann	1 ru	n (M	loseley
kick)			
Redskins - Malone 55			m
Theismann (Moseley	/ kick)	

Cowboys - Springs 1 run (Septien kick) Cowboys - P. Pearson 26 pass from

Staubach (Septien kick) Cowboys - Newhouse 2 run (Septien

Redskins - FG Moseley 24

Redskins - Riggins 1 run (Moseley

Redskins – Riggins 66 run (Moseley kick)

Cowboys — Springs 26 pass from Staubach (Septien kick)

Cowboys - Hill 7 pass from Staubach (Septien kick)

Attendance — 62.867

Team Statistics

	Redskins	Cowboys
First Downs	21	27
Total Net Yards	373	434
Net Yards Rushing	206	110
Net Yards Passing	167	324
Passes	12-23	24-42

Passes Intercepted By 1	0
Punts-Average5-38.0	5-42.4
Fumbles-Lost3-1	3.2
Penalties-Yards5-43	5-74

Rushing

Redskins — Riggins, 22 for 151, 2 touchdowns; Malone, 7 for 20; Theismann, 5 for 16, 1 touchdown; Harmon, 3 for 10; Forte, 2 for 9.
Cowboys — Springs, 21 for 75, 1 touchdown; Newhouse, 9 for 22, 1

Passing

touchdown; Newhouse, 9 for touchdown; Johnson, 1 for 13.

Redskins - Theismann, 12 of 23 for 200 yards, 1 touchdown.

Cowboys - Staubach, 24 of 42 for 336 yards, 3 touchdowns, 1 interception.

Receiving

Redskins — Malone, 1 for 55, 1 touchdown; Buggs, 2 for 49; Harmon, 2 for 31; McDaniel, 2 for 19; Thompson, 2 for 19; Forte, 1 for 14; Warren, 1 for 9; Hammond, 1 for 4.

Cowboys — Hill, 8 for 113, 1 touchdown; P. Pearson, 5 for 108, 1 touchdown; Springs, 6 for 58, 1 touchdown; D. Pearson, 1 for 20; Johnson, 1 for 14; Saldi, 1 for 14; DuPree, 1 for 5; Laidlaw, 1 for 4.

1979 Team Statistics

		-
	DALLAS	OPP.
TOTAL FIRST DOWNS .	339	259
Rushing	122	105
Rushing	195	135
Penalty	22	133
Penalty	120/241	80/228
TOTAL NET YARDS	5069	4586
Avg. Per Game	373.0	286.6
Total Plays	1122	
Avg. Per Play	52	978
		4.7
NET YARDS RUSHING	1494	2115
Avg. Per Game	148.4	132.2
Total Rushes	5/8	500
Avg. Per Rush	4-1	4.2
NET YARDS PASSING .	3593	2471
Avg. Per Game	224.6	154.4
Avg. Per Game Tackled/Yards Lost	.41/290	43/362
Gross Yards Attempts/Completions	3883	2833
Attempts/Completions	503/287	435/207
Pct. of Completions .	57.1	47.6
Had Intercepted	13	13
PUNTS/AVERAGE	.76/41.7	96/40.8
PUNT RETURNS/AVG.	51/6.5	34/7.4
KICKOFF RETURNS/AVG	. 68/19.4	68/23.2
PENALTIES/YARDS		70/704
FUMBLES/BALL LOST	33/21	20/10
TOUCHDOWNS		38
Rushing		15
Passing	20	
Returns	23	21
EXTRA POINTS/ATMPTS		34/38
FIELD GOALS/ATMPTS.		17/27
TOTAL POINTS	371	313

Dallas Cowboys Final 1979 Statistics

namas countries i ili	iai Tava aranging
RESULTS AND ATTENDANCE (11-5)	RUSHING
COWBOYS OPPONENTS	Player Att. Yds. Avg. Lg. TD Dorsett250 1107 4.4 41 6
(W) 22 @ St. Louis (50,855) 21 (W) 21 @ San Francisco (56,728) 13	Dorsett 250 1107 4.4 41 6 Newhouse124 449 3.6 21 3
(W) 24 CHICAGO(64,056) 20	Newhouse124 449 3.6 21 3 Springs 67 248 3.7 15 2
(L) 7 @ Cleveland(80,123) 26	Springs 67 248 3.7 15 2 Laidlaw 69 236 3.4 15 3 Staubach 37 172 4.5 20 0
(W) 38 CINCINNATI(63,179) 13	Staubach 37 172 4.5 20 0
(W) 36 @ Minnesota (47,572) 20 (W) 30 LOS ANGELES (64,462) 6	Brinson 14 48 3.6 10 0
(W) 30 LOS ANGELES (64,462) 6 (W) 22 ST. LOUIS (64,300) 13	D. Pearson 3 27 9.0 16 0
(L) 3 @ Pittsburgh(50.199) 14	D. White 1 25 25.0 25 0 DuPree 2 19 9.5 20 0
(W) 16 @ New York (76.490) 14	Hill 2 18 9.0 12 0
(L) 21 PHILADELPHIA(62,417) 31	P. Pearson 7 14 2.0 11 1
(L) 20 @ Washington (55,031) 34	Johnson 1 13 13.0 13 0
(L) 24 HOUSTON (63,897) 30 (W) 28 NEW YORK (63,787) 7	Saldi 1 -1 -1.0 -1 0 Total578 2375 4.1 41 15
(W) 24 @ Philadelphia(71,434) 17	Total 578 2375 4.1 41 15 Opp. Total . 500 2115 4.2 76t 15
(W) 35 WASHINGTON (62,867) 34	INTERCEPTIONS
SCORE BY QUARTERS	Player No. Yds. Avg. Lg. TD
1 2 3 4 Tot	Hughes 2 91 45.5 68 0
COWBOYS73 102 87 109 - 371	Harris 2 35 17.5 20 0
Opponents . 87 88 60 78 – 313	Barnes 2 20 10.0 11 0
FIELD GOALS	Lewis 2 8 4.0 5 0
1-19 20-29 30-39 40-49 50+ COWBOYS0-0 7-7 7-11 3-8 2-3	Kyle 2 0 0.0 0 0 Mitchell 1 36 36.0 36 0
COWBOYS0-0 7-7 7-11 3-8 2-3 Opponents . 0.0 4-4 4-6 7-13 2-4	Thornton 1 3 3.0 3 0
(Septien: 37, 50M, 24, 72): (23, 51): (46	Thurman 1 0 0.0 0 0
43M); (34B, 47M); (26); (34); (32); (51,	Total
47M, 29); (32, 32M); (26, 37, 22); (47M);	
Opponents 10-0 4-4 4-6 7-13 2-4 (Septien: 37, 50M, 24, 72); (23, 51); (46, 43M); (34B, 47M); (26); (34); (32); (51, 47M, 29); (32, 32M); (26, 37, 22); (47M); (34, 37); (44); (34M, 31M, 46M); (40); (0-0).	PUNTING
(0.0).	Player No. Yds. Avg. TB in 20 Lg.
RECEIVING Player No. Yds. Avg. Lg. TD	Player No. Yds. Avg. TB 1n 20 Lg. D. White . 76 3168 41.7 9 21 73 Total . 76 3168 41.7 9 21 73 Opp. Total . 96 3921 40.8 8 17 72
Player No. Yds. Avg. Lg. TD Hill .60 1062 17.7 75t 10	Opp. Total .96 3921 40.8 8 17 72
D Doorson EE 1006 10.7 ECt 0	
D. Pearson 55 1026 18.7 56t 8	PUNT RETURNS
Dorsett 45 375 8.3 32 1	PUNT RETURNS Player No. FC Yds. Avg. Lg. TD
Dorsett	Wilson35 12 236 6.8 13 0
Dorsett 45 375 8.3 32 1 DuPree 29 324 11.2 33 5 P. Pearson 26 333 12.8 26t 1	Wilson 35 12 236 6.8 13 0 Manning 10 2 55 5.5 17 0 Hill 6 1 43 7.2 12 0
Dorsett .45 375 8.3 32 1 DuPree .29 324 11.2 33 5 P. Pearson .26 333 12.8 26t 1 Springs .25 251 10.0 27 1	Wilson35 12 236 6.8 13 0 Manning .10 2 55 5.5 17 0 Hill
Dorsett .45 375 8.3 32 1 DuPree .29 324 11.2 33 5 P. Pearson .26 333 12.8 26t 1 Springs .25 .251 10.0 .27 1 Saldi .14 .181 12.9 .23t 1 Laidlaw .12 .59 4.9 12 0	Wilson35 12 236 6.8 13 0 Manning10 2 55 5.5 17 0 Hill 6 1 43 7.2 12 0
Dorsett .45 375 8.3 32 1 DuPree .29 324 11.2 33 5 P. Pearson .26 333 12.8 26t 1 Springs .25 .251 10.0 .27 1 Saldi .14 .181 12.9 .23t 1 Laidlaw .12 .59 4.9 12 0	Wilson35 12 236 6.8 13 0 Manning10 2 55 5.5 17 0 Hill 6 1 43 7.2 12 0 Total51 15 334 6.5 17 0 Opp.Total 34 18 252 7.4 31 0
Dorsett .45 375 8.3 32 1 DuPree .29 324 11.2 33 5 P. Pearson .26 333 12.8 26t 1 Springs .25 .251 10.0 27 1 Saldi .14 181 12.9 23t 1 Laidlaw .12 59 4.9 12 0 Newhouse .7 .55 7.9 21t 1 Johnson .6 105 17.5 28 1	Wilson 35 12 236 6.8 13 0 Manning 10 2 55 5.5 17 0 Hill 6 1 43 7.2 12 0 Total 51 15 334 6.5 17 0 Opp. Total 34 18 252 7.4 31 0 SCORING
Dorsett .45 375 8.3 32 1 DuPree .29 324 11.2 33 5 P. Pearson .26 333 12.8 26t 1 Springs .25 .251 10.0 27 1 Saldi .14 181 12.9 23t 1 Laidlaw .12 59 4.9 12 0 Newhouse .7 .55 7.9 21t 1 Johnson .6 105 17.5 28 1	Wilson35 12 236 6.8 13 0 Manning .10 2 55 5.5 17 0 Hill 6 1 43 7.2 12 0 Total51 15 334 6.5 17 0 Opp.Total 34 18 252 7.4 31 0 SCORING Player TDR TDP TDR FG PAT TP
Dorsett .45 375 8.3 32 1 DuPree .29 324 11.2 33 5 P. Pearson .26 333 12.8 26t 1 Springs .25 .251 10.0 .27 1 Saldi .14 181 12.9 .23t 1 Laidlaw .12 .59 .49 .12 0 Newhouse .7 .55 .7.9 .21t 1 Johnson .6 .105 17.5 .28 1 Cosbie .5 .36 .7.2 .12 0 Wilson .3 .76 .25.3 .45 0	Wilson35 12 236 6.8 13 0 Manning .10 2 55 5.5 17 0 Hill6 1 43 7.2 12 0 Total51 15 334 6.5 17 0 Opp.Total 34 18 252 7.4 31 0 SCORING Player TDR TDP TDR FG PAT TP Septien 0 0 0 19-29 40-44 97
Dorsett 45 375 8.3 32 1 DuPree 29 324 11.2 33 5 P. Pearson 26 333 12.8 26t 1 Springs 25 251 10.0 27 1 Saldi 14 181 12.9 23t 1 Laidlaw 12 59 4.9 12 0 Newhouse 7 55 7.9 21t 1 Johnson 6 105 17.5 28 1 Cosbie 5 36 7.2 12 0 Wilson 3 76 25.3 45 0	Wilson .35 12 236 6.8 13 0 Manning .10 2 55 5.5 17 0 Hill 6 1 43 7.2 12 0 Opp. Total .51 15 334 6.5 17 0 Opp. Total 34 18 252 7.4 31 0 SCORING Player TDR TDP TDR FG PAT TP Septien . 0 0 0 19-29 40-44 97 Hill 0 10 0 0-0 0-0 60 D. Pearson 0 8 0 0-0 0-0 48
Dorsett .45 375 8.3 32 1 DuPree .29 324 11.2 33 5 P. Pearson .26 333 12.8 26t 1 Springs .25 .251 10.0 .27 1 Saldi .14 181 12.9 .23t 1 Laidlaw .12 .59 .49 .12 0 Newhouse .7 .55 .7.9 .21t 1 Johnson .6 .105 17.5 .28 1 Cosbie .5 .36 .7.2 .12 0 Wilson .3 .76 .25.3 .45 0	Wilson35 12 236 6.8 13 0 Manning .10 2 55 5.5 17 0 Hill6 1 43 7.2 12 0 Total51 15 334 6.5 17 0 Opp.Total 34 18 252 7.4 31 0 **SCORING** Player **TDR TDP TDR **FG** PAT TP Septien0 0 0 19-29 40-44 97 Hill0 10 0 0-0 0-0 60 D. Pearson 0 8 0 0-0 0-0 40 Dorsett6 1 0 0-0 0-0 42
Dorsett .45 375 8.3 32 1 DuPree .29 324 11.2 33 5 P. Pearson .26 333 12.8 26t 1 Springs .25 .251 10.0 .27 1 Saldi .14 181 12.9 .23t 1 Laidlaw .12 .59 4.9 .12 0 Newhouse .7 .55 .7.9 .21t 1 Johnson .6 105 17.5 .28 1 Cosbie .5 .36 .7.2 .12 0 Wilson .3 .76 .25.3 .45 0 Total .287 .3883 13.5 .75t .29 Opp. Total .207 .2833 13.7 .64t .21 KICKOFF RETURNS Player No. Yds. Avg. Lg. TD	Wilson .35 12 236 6.8 13 0 Manning .10 2 55 5.5 17 0 Hill 6 1 43 7.2 12 0 Total .51 15 334 6.5 17 0 Opp.Total 34 18 252 7.4 31 0 SCORING Player TDR TDP TDR FG PAT TP Septien .0 0 0 19-29 40-44 97 Hill 0 10 0 00 00 00 60 D. Pearson 0 8 0 00 00 48 Dorsett .6 1 0 0.0 0.0 48 Durree .0 5 0 00 0.0 32
Dorsett .45 375 8.3 32 1 DuPree .29 324 11.2 33 5 P. Pearson .26 333 12.8 26t 1 Springs .25 .251 10.0 27 1 Saldi .14 181 12.9 23t 1 Laidlaw .12 59 4.9 12 0 Newhouse .7 .55 .7.9 21t 1 Johnson .6 105 17.5 28 1 Cosbie .5 36 7.2 12 0 Wilson .3 76 25.3 45 0 Total .287 3883 13.5 75t 29 Opp. Total .207 2833 13.7 64t 21 KICKOFF RETURNS No. Yds. Avg. Lg. TD Springs .38 780 20.5 70 0	Wilson .35 12 236 6.8 13 0 Manning .10 2 55 5.5 17 0 Hill 6 1 43 7.2 12 0 Opp.Total .51 15 334 6.5 17 0 Opp.Total .34 18 252 7.4 31 0 SCORING Player TDR TDP TDR FG PAT TP Septien .0 0 0 19-29 40-44 97 Hill 0 10 0 00 0-0 60 D. Pearson 0 8 0 0-0 0-0 48 Dorsett .6 1 0 0-0 0-0 42 DuPree .0 5 0 0-0 0-0 42 DuPree .0 5 0 0-0 0-0 23 Newhouse .3 1 0 0-0 0-0 24 Laidlaw .3 0 0 0-0 0-0 18
Dorsett .45 375 8.3 32 1 DuPree .29 324 1.2 33 5 P. Pearson .26 333 12.8 26t 1 Springs .25 .251 10.0 27 1 Saldi .14 181 12.9 23t 1 Laidlaw .12 59 4.9 12 0 Newhouse .7 .55 7.9 21t 1 Johnson .6 105 17.5 28 1 Cosbie .5 36 7.2 12 0 Wilson .3 .76 25.3 45 0 Total .287 3883 13.5 75t 29 Opp. Total .207 233 13.7 64t 21 KICKOFF RETURNS Player No. Yds. Avg. 70 0 Wilson .19 <td>Wilson .35 12 236 6.8 13 0 Manning .10 2 55 5.5 17 0 Hill 6 1 43 7.2 12 0 Opp.Total 34 18 252 7.4 31 0 SCORING Player TDR TDP TDR FG PAT TP Septien .0 0 0 19-29 40-44 97 Hill 0 10 0 0-0 0-0 60 D. Pearson 0 8 0 0-0 0-0 48 Dorsett .6 1 0 0-0 0-0 48 DuPree .0 5 0 0-0 0-0 42 DuPree .0 5 0 0-0 0-0 24 Laidlaw .3 0 0 0-0 0-0 18 Springs .2 1 0 0-0 0-0 18</td>	Wilson .35 12 236 6.8 13 0 Manning .10 2 55 5.5 17 0 Hill 6 1 43 7.2 12 0 Opp.Total 34 18 252 7.4 31 0 SCORING Player TDR TDP TDR FG PAT TP Septien .0 0 0 19-29 40-44 97 Hill 0 10 0 0-0 0-0 60 D. Pearson 0 8 0 0-0 0-0 48 Dorsett .6 1 0 0-0 0-0 48 DuPree .0 5 0 0-0 0-0 42 DuPree .0 5 0 0-0 0-0 24 Laidlaw .3 0 0 0-0 0-0 18 Springs .2 1 0 0-0 0-0 18
Dorsett .45 375 8.3 32 1 DuPree .29 324 11.2 33 5 P. Pearson .26 333 12.8 26t 1 Springs .25 251 10.0 27 1 Saldi .14 181 12.9 23t 1 Laidlaw .12 59 4.9 12 0 Newhouse .7 55 7.9 21t 1 Johnson .6 105 17.5 28 1 Cosbie .5 36 7.2 12 0 Wilson .3 .76 25.3 45 0 Total .287 3833 13.7 64t 21 KICKOFF RETURNS Player No. Yds. Avg. Lg. TD Springs .38 780 20.5 70 0 Wilson .19 328	Wilson .35 12 236 6.8 13 0 Manning .10 2 55 5.5 17 0 Hill 6 1 43 7.2 12 0 Opp.Total 34 18 252 7.4 31 0 SCORING Player TDR TDP TDR FG PAT TP Septien .0 0 0 19-29 40-44 97 Hill 0 10 0 0-0 0-0 60 D. Pearson 0 8 0 0-0 0-0 48 Dorsett .6 1 0 0-0 0-0 48 DuPree .0 5 0 0-0 0-0 42 DuPree .0 5 0 0-0 0-0 24 Laidlaw .3 0 0 0-0 0-0 18 Springs .2 1 0 0-0 0-0 18
Dorsett .45 375 8.3 32 1 DuPree .29 324 1.2 33 5 P. Pearson .26 333 12.8 26t 1 Springs .25 .251 10.0 27 1 Saldi .14 181 12.9 23t 1 Laidlaw .12 59 4.9 12 0 Newhouse .7 .55 7.9 21t 1 Johnson .6 105 17.5 28 1 Cosbie .5 36 7.2 12 0 Wilson .3 .76 25.3 45 0 Total .287 3883 13.5 75t 29 Opp. Total .207 2833 13.7 64t 21 KICKOFF RETURNS Player No. Yds. Avg. Lg. TD Sprinson .19 <t< td=""><td>Wilson .35 12 236 6.8 13 0 Manning .10 2 55 5.5 17 0 Hill 6 1 43 7.2 12 0 Total .51 15 334 6.5 17 0 Opp. Total 34 18 252 7.4 31 0 SCORING Player TDR TDP TDR FG PAT TP Septien .0 0 0 19-29 40-44 97 Hill 0 10 0 0-0 0-0 48 Dorsett .6 1 0 0-0 0-0 48 Dorsett .6 1 0 0-0 0-0 48 DuPree .0 5 0 0-0 0-0 30 Newhouse .3 1 0 0-0 0-0 24 Laidlaw .3 0 0 0-0 0-0 18 Springs .2 1 0 0-0 0-0 18 P. Pearson 1 1 0 0-0 0-0 18 P. Pearson 1 1 0 0-0 0-0 6 Barnes .0 0 1 0-0 0-0 6</td></t<>	Wilson .35 12 236 6.8 13 0 Manning .10 2 55 5.5 17 0 Hill 6 1 43 7.2 12 0 Total .51 15 334 6.5 17 0 Opp. Total 34 18 252 7.4 31 0 SCORING Player TDR TDP TDR FG PAT TP Septien .0 0 0 19-29 40-44 97 Hill 0 10 0 0-0 0-0 48 Dorsett .6 1 0 0-0 0-0 48 Dorsett .6 1 0 0-0 0-0 48 DuPree .0 5 0 0-0 0-0 30 Newhouse .3 1 0 0-0 0-0 24 Laidlaw .3 0 0 0-0 0-0 18 Springs .2 1 0 0-0 0-0 18 P. Pearson 1 1 0 0-0 0-0 18 P. Pearson 1 1 0 0-0 0-0 6 Barnes .0 0 1 0-0 0-0 6
Dorsett 45 375 8.3 32 1 DuPree 29 324 11.2 33 5 P. Pearson 26 333 12.8 26t 1 Springs .25 251 10.0 27 1 Saldi .14 181 12.9 23t 1 Laidlaw .12 59 4.9 12 0 Newhouse .7 55 7.9 21t 1 Johnson .6 105 17.5 28 1 Cosbie .5 36 7.2 12 0 Wilson .3 .76 25.3 45 0 Total .287 3883 13.5 75t 29 Opp. Total .207 2833 13.7 64t 21 KICKOFF RETURNS Player No. Yds. Avg. Lg. TD Springs .38 780	Wilson .35 12 236 6.8 13 0 Manning .10 2 55 5.5 17 0 Hill 6 1 43 7.2 12 0 Total .51 15 334 6.5 17 0 Opp.Total 34 18 252 7.4 31 0 SCORING Player TDR TDP TDR FG PAT TP Septien .0 0 0 19-29 40-44 97 Hill 0 10 0 00 00 00 60 D. Pearson 0 8 0 00 00 00 48 Dorsett .6 1 0 00 00 00 42 DuPree .0 5 0 00 00 00 42 DuPree .0 5 0 00 00 00 24 Laidlaw .3 0 0 00 00 00 18 Springs .2 1 0 00 00 00 00 18 Springs .2 1 0 00 00 00 00 18 Springs .2 1 0 00 00 00 00 18 Springs .2 1 0 00 00 00 00 18 Springs .2 1 0 00 00 00 00 18 Springs .2 1 0 00 00 00 00 00 18 Springs .2 1 0 00 00 00 00 00 00 00 00 00 00 00 00
Dorsett .45 375 8.3 32 1 DuPree .29 324 1.2 33 5 P. Pearson .26 333 12.8 26t 1 Springs .25 .251 10.0 27 1 Saldi .14 181 12.9 23t 1 Laidlaw .12 59 4.9 12 0 Newhouse .7 .55 7.9 21t 1 0 Wilson .6 .105 17.5 28 1 1 0 0 0 1 0 1 0 1 0 1 0 1 0 1 0 1 0 1 0 0 1 0 0 1 0 0 1 0 1 0 0 1 0 0 0 0 1 0 0 1 0 0 0 1	Wilson .35 12 236 6.8 13 0 Manning .10 2 55 5.5 17 0 Hill .6 1 43 7.2 12 0 Total .51 15 334 6.5 17 0 Opp.Total 34 18 252 7.4 31 0 SCORING Player TDR TDP TDR FG PAT TP Septien .0 0 0 19-29 40-44 97 Hill 0 10 0 0-0 0-0 60 D. Pearson 0 8 0 0-0 0-0 48 Dorsett .6 1 0 0-0 0-0 42 DuPree .0 5 0 0-0 0-0 30 Newhouse .3 1 0 0-0 0-0 24 Laidlaw .3 0 0 0-0 0-0 18 Springs .2 1 0 0-0 0-0 6 Saldi .0 1 0 0-0 0-0 6 Saldi .0 1 0 0-0 0-0 6 Saldi .0 1 0 0-0 0-0 6 Total .15 29 1 19-29 40-45 371
Dorsett 45 375 8.3 32 1 DuPree 29 324 11.2 33 5 P. Pearson 26 333 12.8 26t 1 Springs 25 251 10.0 27 1 Saldi 14 181 12.9 23t 1 Laidlaw 12 59 4.9 12 0 Newhouse 7 55 7.9 21t 1 Cosbie 5 36 7.2 12 0 Wilson 3 76 25.3 45 0 Total 287 3883 13.5 75t 29 Opp. Total 207 283 13.7 64t 21 KICKOFF RETURNS Player No. Yds. Avg. Lg. TD Springs 38 780 20.5 70 0 Wilson 19 328	Wilson 35 12 236 6.8 13 0 Manning 10 2 55 5.5 17 0 Hill 6 1 43 7.2 12 0 Total 51 15 334 6.5 17 0 Opp. Total 34 18 252 7.4 31 0 SCORING Player TDR TDP TDR FG PAT TP Septien 0 0 0 19-29 40-44 97 Hill 0 10 0 0-0 0-0 60 D. Pearson 0 8 0 0-0 0-0 48 Dorsett 6 1 0 0-0 0-0 48 DuPree 0 5 0 0-0 0-0 42 DuPree 0 5 0 0-0 0-0 24 Laidlaw 3 0 0 0-0 0-0 18 Springs 2 1 0 0-0 0-0 18 Springs 2 1 0 0-0 0-0 18 Springs 1 0 0-0 0-0 18 Springs 1 0 0-0 0-0 18 P. Pearson 1 1 0 0-0 0-0 18 P. Pearson 1 1 0 0-0 0-0 6 Johnson 0 1 0 0-0 0-0 6 Saldi 0 1 0 0-0 0-0 6 Saldi 0 1 0 0-0 0-0 6 Total 15 29 1 19-29 40-45 371 Opp. Total 16 21 2 17-27 34-38 313
Dorsett .45 375 8.3 32 1 DuPree .29 324 11.2 33 5 P. Pearson .26 333 12.8 26t 1 Springs .25 .251 10.0 .27 1 Saldi .1 181 12.9 .23t 1 Laidlaw .12 59 4.9 12 0 Newhouse .7 .55 7.9 .21t 1 Johnson .6 105 17.5 28 1 Cosbie .5 36 .7.2 12 0 Wilson .3 .76 .25.3 .45 0 Total .287 .3883 13.5 .75t .29 Opp. Total .207 .283 13.7 .64t .21 KICKOFF RETURNS Player No. Yds. Avg. Lg. TD Springs	Wilson .35 12 236 6.8 13 0 Manning .10 2 55 5.5 17 0 Hill .6 1 43 7.2 12 0 Total .51 15 334 6.5 17 0 Opp.Total 34 18 252 7.4 31 0 SCORING Player TDR TDP TDR FG PAT TP Septien .0 0 0 19-29 40-44 97 Hill 0 10 0 0-0 0-0 60 D. Pearson 0 8 0 0-0 0-0 48 Dorsett .6 1 0 0-0 0-0 48 Dorsett .6 1 0 0-0 0-0 42 DuPree .0 5 0 0-0 0-0 34 DuPree .0 5 0 0-0 0-0 34 Laidlaw .3 0 0 0-0 0-0 12 Springs .2 1 0 0-0 0-0 18 Springs .2 1 0 0-0 0-0 12 Barnes .0 0 1 0-0 0-0 6 Saldi .0 1 0 0-0 0-0 6 Saldi .0 1 0 0-0 0-0 6 Saldi .0 1 0 0-0 0-0 6 Total .15 29 1 19-29 40-45 371 Opp.Total 16 21 2 17-27 34-38 313
Dorsett .45 375 8.3 32 1 DuPree .29 324 11.2 33 5 P. Pearson .26 333 12.8 26t 1 Springs .25 251 10.0 27 1 Saldi .14 181 12.9 23t 1 Laidlaw .12 59 4.9 12 0 Newhouse .7 55 7.9 21t 1 Johnson .6 105 17.5 28 1 Cosbie .5 36 7.2 12 0 Wilson .3 76 25.3 45 0 Total .287 3883 13.5 75t 29 Opp. Total .207 2833 13.7 64t 21 KICKOFF RETURNS Player No. Yds. Avg. Lg. TD Springs .38 780 20.5 70 0 Wilson .19 328 17.2 26 0 Manning .7 145 20.7 47 0 Hill .1 32 32.0 32 0 Brinson .2 29 14.5 17 0 Huther .1 8 8.0 8 0 Total .68 1322 19.4 70 0 Opp. Total .68 1580 23.2 106t 1 PASS	Wilson .35 12 236 6.8 13 0 Manning .10 2 55 5.5 17 0 Hill 6 1 43 7.2 12 0 Total .51 15 334 6.5 17 0 Opp. Total 34 18 252 7.4 31 0 SCORING Player TDR TDP TDR FG PAT TP Septien . 0 0 0 19-29 40-44 97 Hill 0 10 0 0-0 0-0 60 D. Pearson 0 8 0 0-0 0-0 48 Dorsett 6 1 0 0-0 0-0 48 Dorsett 6 1 0 0-0 0-0 24 Laidlaw 3 0 0 0-0 0-0 24 Laidlaw 3 0 0 0-0 0-0 18 Springs 2 1 0 0-0 0-0 18 Springs 2 1 0 0-0 0-0 18 P. Pearson 1 1 0 0-0 0-0 12 Barnes 0 0 1 0-0 0-0 6 Johnson 0 1 0 0-0 0-0 6 Johnson 0 1 0 0-0 0-0 6 Saldi 0 1 0 0-0 0-0 6 Saldi 15 29 1 19-29 40-45 371 Opp. Total 16 21 2 17-27 34-38 313 ING
Dorsett	Wilson .35 12 236 6.8 13 0 Manning .10 2 55 5.5 17 0 Hill 6 1 43 7.2 12 0 Total .51 15 334 6.5 17 0 Opp. Total 34 18 252 7.4 31 0 SCORING Player TDR TDP TDR FG PAT TP Septien .0 0 0 19-29 40-44 97 1111 0 10 0 00 0-0 60 60 D. Pearson 0 8 0 0-0 0-0 48 Dorsett .6 1 0 0-0 0-0 48 Dorsett .6 1 0 0-0 0-0 48 Dorsett .6 1 0 0-0 0-0 24 Laidlaw .3 0 0 0-0 0-0 18 Springs .2 1 0 0-0 0-0 18 P. Pearson 1 1 0 0-0 0-0 6 Soldi .0 1 0 0-0 0-0 6 Total .15 29 1 19-29 40-45 371 Opp. Total 16 21 2 17-27 34-38 313 ING Pct. TD TD Int. Pct. TD TD Int. Int. Lg. Lost/Att. Rating 27 5 9 11 1 Mc. Lost/Att. Rating 27 5 9 11 1 44 75† 36/240 92.4
Dorsett	Wilson .35 12 236 6.8 13 0 Manning .10 2 55 5.5 17 0 Hill .6 1 43 7.2 12 0 Total .51 15 334 6.5 17 0 Opp. Total 34 18 252 7.4 31 0 SCORING Player TDR TDP TDR FG PAT TP Septien .0 0 0 19-29 40-44 97 Hill 0 10 0 0-0 0-0 48 Dorsett .6 1 0 0-0 0-0 48 Dorsett .6 1 0 0-0 0-0 48 DuPree .0 5 0 0-0 0-0 48 DuPree .0 5 0 0-0 0-0 24 Laidlaw .3 0 0 0-0 0-0 24 Laidlaw .3 0 0 0-0 0-0 18 Springs .2 1 0 0-0 0-0 18 Springs .2 1 0 0-0 0-0 18 P. Pearson 1 1 0 0-0 0-0 18 P. Pearson 1 1 0 0-0 0-0 18 P. Pearson 1 1 0 0-0 0-0 6 Saldi 0 1 1 0 0-0 0-0 6 Saldi 0 1 1 0 0-0 0-0 6 Total .15 29 1 19-29 40-45 371 Opp. Total 16 21 2 17-27 34-38 313 ING Pct. TD TD Int. 27 5.9 11 Lg. Lost/Att. Rating 27 5.9 11 2.4 75t 36/240 92.4 The TD TD Int. 2.5 1 45 4/46 58-6
Dorsett	Wilson .35 12 236 6.8 13 0 Manning .10 2 55 5.5 17 0 Hill 6 1 43 7.2 12 0 Opp.Total .51 15 334 6.5 17 0 Player TDR TDP TDR FG PAT TP Septien .0 0 0 19.29 40.44 97 Hill 0 10 0 0.0 0.0 0.0 60 D. Pearson 0 8 0 0.0 0.0 0.0 48 Dorsett .6 1 0 0.0 0.0 0.0 48 DuPrec .0 5 0 0.0 0.0 0.0 42 DuPrec .0 5 0 0.0 0.0 0.0 18 Springs 2 1 1 0 0.0 0.0 0.0 0.0 18 Springs 2 1 1 0 0.0 0.0 0.0 0.0 0.0 0.0 0.0 0.0 0
Dorsett	Wilson .35 12 236 6.8 13 0 Manning .10 2 55 5.5 17 0 Hill .6 1 43 7.2 12 0 Total .51 15 334 6.5 17 0 Opp. Total 34 18 252 7.4 31 0 SCORING Player TDR TDP TDR FG PAT TP Septien .0 0 0 19-29 40-44 97 Hill 0 10 0 0-0 0-0 48 Dorsett .6 1 0 0-0 0-0 48 Dorsett .6 1 0 0-0 0-0 48 DuPree .0 5 0 0-0 0-0 48 DuPree .0 5 0 0-0 0-0 24 Laidlaw .3 0 0 0-0 0-0 24 Laidlaw .3 0 0 0-0 0-0 18 Springs .2 1 0 0-0 0-0 18 Springs .2 1 0 0-0 0-0 18 P. Pearson 1 1 0 0-0 0-0 18 P. Pearson 1 1 0 0-0 0-0 18 P. Pearson 1 1 0 0-0 0-0 6 Saldi 0 1 1 0 0-0 0-0 6 Saldi 0 1 1 0 0-0 0-0 6 Total .15 29 1 19-29 40-45 371 Opp. Total 16 21 2 17-27 34-38 313 ING Pct. TD TD Int. 27 5.9 11 Lg. Lost/Att. Rating 27 5.9 11 2.4 75t 36/240 92.4 The TD TD Int. 2.5 1 45 4/46 58-6

Divisional Playoff

DALLAS, Dec. 30 — The Cowboys were eliminated from a chance at their sixth Super Bowl appearance of the '70s when the Los Angeles Rams scored on three long passes, the winner coming with only 2:06 to play.

The Cowboys fought back from a 14-5 halftime deficit to take a 19-14 lead early in the fourth quarter. But with a first down at midfield and 2:16 remaining, Rams quarterback Vince Ferragamo tossed a pass over the middle that was tipped by Dallas linebacker Mike Hegman but still caught at the 27 by Billy Waddy, who outran the Cowboys defense to the end zone.

Dallas took an early 2-0 lead on a safety when Randy White chased down Ferragamo in the end zone. But early in the second quarter Wendell Tyler got loose down the sideline for a 32-yard touchdown pass

that sent Los Angeles ahead.

After Rafael Septien's 33-yard field goal brought the Cowboys within 7-5 with 52 seconds left in the half, the Rams moved 70 yards in four plays to take a 14-5 lead, the TD coming on a 43-yard Ferragamo pass in the end zone to Ron Smith with three seconds left.

Ron Springs' one-yard plunge capped a 54-yard Dallas TD drive in the third quarter that cut the Rams' lead to 14-12. On the Rams' next series Dallas got the ball back on Cliff Harris' interception and 22-yard return to the Dallas 43. The Cowboys took advantage of the turnover and temporarily regained the lead on Roger Staubach's two-yard scoring pass to Jay Saldi at the end of the 57-yard drive.

Rams 21, Cowboys 19

At Dallas, December 30

LOS ANGELES . 0 14 0 7-21 DALLAS 2 3 7 7-19 Cowboys - Safety, R. White tackled Ferragamo in end zone
Rams - Tyler 32 pass from Ferragamo
(Corral kick)
Cowboys - FG Septien 33 Rams - Smith 43 pass from Ferragamo
Rams - Smith 43 pass from Ferragamo
(Corral kick)
Cowboys - Springs I run (Septien kick)
Cowboys - Saldi 2 pass from Staubach
(Septien kick)
Los Angeles — Waddy 50 pass from
Ferragamo (Corral kick)
Attendance — 64,792

Team Statistics

Rams	Cowboys
First Downs 16	16
Total Net Yards 361	280
Net Yards Rushing159	156
Net Yards Passing 202	124
Passes9-21	12-29
Passes Intercepted By 1	. 2
Punts-Average 5-40.6	8-36.8
Fumbles-Lost0-0	_0-0
Penalties-Yards6-44	7-55

Rushing

Rams - W. Tyler, 19 for 82; Bryant, 17 for 67; Cromwell, 1 for 7; Waddy, 1 for 3; Ferragamo, 1 for 0.

Cowboys - Dorsett, 19 for 87; Du-Pree, 1 for 27; Newhouse, 7 for 21; Springs, 5 for 20, 1 touchdown; Staubach, 1 for 3; P. Pearson, 1 for -2.

Passing

Rams - Ferragamo, 9-of-21 for 210 yards, 3 touchdowns, 2 interceptions.

Cowboys — Staubach, 12-of-28 for 124 yards, 1 touchdown, 1 interception; Springs, 0-of-1 for 0 yards.

Receiving

Rams — Waddy, 3 for 97, 1 touch-down; Smith, 2 for 55, 1 touchdown; Tyler, 2 for 40, 1 touchdown; Dennard, 1 for 15; Bryant, 1 for 3.

Cowboys - D. Pearson, 3 for 61; Du-Pree, 2 for 26; Saldi, 2 for 17, 1 touchdown; P. Pearson, 2 for 15; Johnson, 1 for 3; Springs, 1 for 2; Hill, 1 for 0.

THE RECORDS

HALL OF FAMER BOB LILLY

Cowboys All-Time Leaders

RU	SHING				
Player	Att.	Yds.	Avg.	Long	TD
1. Perkins, Don (1961-68)	1.500	6,217	4.1	59	42
2. Hill, Calvin (1969-74)	1,166	5,009	4.3	55	39
3. Newhouse, Robert (1972-79)			4.1	54	24
4. Garrison, Walt (1966-74)			4.3	41	30
5. Dorsett, Tony (1977-79)		3,439	4.6	84	25
6. Staubach, Roger (1969-79)	410	2,264	5.5	33	20
7. Marsh, Amos (1961-64)		2,065	4.8	71	14
8. Reeves, Dan (1965-72)	535		3.7	67	25
9. Thomas, Duane (1970-71)	326	1,596	4.9	56	16
PA	SSING				
Player Att.	Comp.	Pct. Yds		Int. F	Rating
1. Staubach, R. (1969-79) 2,958	1.685	57.0 22,70	00 153	109	83.5
2. Morton, C. (1965-74) 1,308	685	52.4 10.27	79 80	73	75.5
3. Meredith, D. (1960-68) .2,308	1,170 !	50.7 17,19	99 135	111	74.7
4. LeBaron, E. (1960-63) 692	359	5 1.9 5,33	31 45	52	67. 8
REG	CEIVING				
Player	No.	Yds.	Avg.	Long	; TD
1. Hayes, Bob (1965-74)	365	7,295	20.0	95	71
2. Pearson, Drew (1973-79)	335	5,713	17.1	67	31
3. Clarke, Frank (1960-67)	281	5,214	18.6	80	50
4. DuPree, Billy Joe (1973-79)	200	2,856	14.3	42	29
5. Rentzel, Lance (1967-70)	183	3,521	19.2	86	31
6. Garrison, Walt (1966-74)	182	1,794	9.9	53	9
7. Pearson, Preston (1975-79)	169	2,061	12.2	49	9
8. Howton, Billy (1960-63)	161	2,368	14.7	69	17
9. Perkins, Don (1961-68)	146	1,310	9.0	39	3
10. Hill, Calvin (1969-74)	139	1,359	9.8	39	6
PL	INTING				
Player	No	o. Av	g. i	Long	Bik.
1. Baker, Sam (1962-63)	12	8 45	.1	72	0
2. Sherer, Dave (1960)			.5	67	1
3. Widby, Ron (1968-71)	24	7 41	.8	84	2
4. Lothridge, Billy (1964)	6	2 40	.3	7 5	1
4. Villanueva, Danny (1965-67)			.3	58	1
6. White, Danny (1976-79)).1	73	3
7. Carrell, Duane (1974)			8.0	59	0
8. Hoopes, Mitch (1975)	6	8 39	.4	55	1
9. Bateman, Marv (1972-74)	13	9 39	.3	62	2
10. Green, Allen (1961)	_	36	i.7	53	1

INTERCEPTIONS

Player	No.	Yds.	Avg.	Long	TD
1. Renfro, Mel (1964-77)	52	626	12.0	90	3
2. Green, Cornell (1962-74)	34	552	16.2	59	2
3. Waters, Charlie (1970-78)		485	14.7	56	2
4. Jordan, Lee Roy (1963-76)	32	472	14.8	49	3
5. Harris, Cliff (1970-79)		281	9.7	60	1
6. Howley, Chuck (1961-73)		395	16.5	58	2
7. Bishop, Don (1960-65)	22	364	16.5	57	0
8. Gaechter, Mike (1962-69)	21	420	20.0	100	1
9. Tubbs, Jerry (1960-67)		176	11.7	44	0
PUNT RETURNS			_	_	
Player	No.	Yds.	Avg.	Long	TD
1. Hayes, Bob (1965-74)	104	1,158	11.1	90	3
2. Johnson, Butch (1976-79)	146	1,313	9.0	55	0
3. Richards, Golden (1973-78)	62	501	8.1	46	1
4. Renfro, Mel (1964-77)	109	842	7.7	69	1
5. Harris, Cliff (1970-79)		418	6.3	35	0
KICKOFF RETUR			_		
Player	No.	Yds.	Avg.	Long	TD
1. Renfro, Mel (1964-77)	85	2,246	26.4	100	2
2. Harris, Cliff (1970-79)	63	1,622	25.7	77	0 1
 Marsh, Amos (1961-64) Johnson, Butch (1976-79) 	65	1,561	24.0	101 74	0
5. Garrison, Walt (1966-74)	. 79	1,832	23.2		Ö
·		813	19.8	36	U
sc	ORING				_
SC	ORING) PAT			Total
SCO Player 1. Hayes, Bob (1965-74)	ORING TI	PAT	F	-G	Total 456
SCOPlayer 1. Hayes, Bob (1965-74) 2. Clark, Mike (1968-71, 1973)	ORING TI 	PAT - 180	F	-G 	Total 456 387
Player 1. Hayes, Bob (1965-74) 2. Clark, Mike (1968-71, 1973) 3. Fritsch, Toni (1971-73, 1975)	ORING TI	PAT 5 — 180 - 119	F	-G 	Total 456 387 317
Player 1. Hayes, Bob (1965-74) 2. Clark, Mike (1968-71, 1973) 3. Fritsch, Toni (1971-73, 1975) 4. Clarke, Frank (1960-67)	ORING TI	PAT 5 — 180 - 119	F	-G 	Total 456 387 317 306
Player 1. Hayes, Bob (1965-74) 2. Clark, Mike (1968-71, 1973) 3. Fritsch, Toni (1971-73, 1975) 4. Clarke, Frank (1960-67) 5. Perkins, Don (1961-68)	ORING TI	PAT 5 — 180 - 119 1 — 5 —	F	G 69 66	Total 456 387 317 306 270
Player 1. Hayes, Bob (1965-74) 2. Clark, Mike (1968-71, 1973) 3. Fritsch, Toni (1971-73, 1975) 4. Clarke, Frank (1960-67) 5. Perkins, Don (1961-68) 5. Hill, Calvin (1969-74)	ORING TI	PAT 5 — 180 - 119 1 — 5 —	F	G 69 66	Total 456 387 317 306
Player 1. Hayes, Bob (1965-74) 2. Clark, Mike (1968-71, 1973) 3. Fritsch, Toni (1971-73, 1975) 4. Clarke, Frank (1960-67) 5. Perkins, Don (1961-68) 5. Hill, Calvin (1969-74) 7. Villanueva, Danny (1965-67)	DRING TI	PAT 5 — 180 - 119 1 — 5 — - 134	F	69 66 42	Total 456 387 317 306 270 270
Player 1. Hayes, Bob (1965-74) 2. Clark, Mike (1968-71, 1973) 3. Fritsch, Toni (1971-73, 1975) 4. Clarke, Frank (1960-67) 5. Perkins, Don (1961-68) 5. Hill, Calvin (1969-74) 7. Villanueva, Danny (1965-67) 8. Reeves, Dan (1965-72)	DRING TI	PAT 5 — 180 - 119 1 — 5 — - 134	F	69 66 42	Total 456 387 317 306 270 270 260
Player 1. Hayes, Bob (1965-74) 2. Clark, Mike (1968-71, 1973) 3. Fritsch, Toni (1971-73, 1975) 4. Clarke, Frank (1960-67) 5. Perkins, Don (1961-68) 5. Hill, Calvin (1969-74) 7. Villanueva, Danny (1965-67) 8. Reeves, Dan (1965-72) FIELD	TI 70 70 55 44 42 42 6 GOALS	PAT 5 — 180 - 119 1 — 5 — 5 - 134 2 1	(run)	69 66 	Total 456 387 317 306 270 270 260 253
Player 1. Hayes, Bob (1965-74) 2. Clark, Mike (1968-71, 1973) 3. Fritsch, Toni (1971-73, 1975) 4. Clarke, Frank (1960-67) 5. Perkins, Don (1961-68) 5. Hill, Calvin (1969-74) 7. Villanueva, Danny (1965-67) 8. Reeves, Dan (1965-72) FIELD Player 1. Clark, Mike (1968-71, 1973)	ORING TI 70 51 41 42 GOALS Att.	PAT 5 — 180 - 119 1 — 5 — - 134 2 1 Made	(run)	FG 69 66 42 t.	Total 456 387 317 306 270 270 260 253
Player 1. Hayes, Bob (1965-74) 2. Clark, Mike (1968-71, 1973) 3. Fritsch, Toni (1971-73, 1975) 4. Clarke, Frank (1960-67) 5. Perkins, Don (1961-68) 5. Hill, Calvin (1969-74) 7. Villanueva, Danny (1965-67) 8. Reeves, Dan (1965-72) FIELD Player 1. Clark, Mike (1968-71, 1973) 2. Fritsch, Toni (1971-73, 75)	ORING TI 70	PAT 5 — 180 - 119 1 — 5 — 5 - 134 2 1	(run)	FG 69 66 66 642 642 643 630	Total 456 387 317 306 270 270 260 253
Player 1. Hayes, Bob (1965-74) 2. Clark, Mike (1968-71, 1973) 3. Fritsch, Toni (1971-73, 1975) 4. Clarke, Frank (1960-67) 5. Perkins, Don (1961-68) 5. Hill, Calvin (1969-74) 7. Villanueva, Danny (1965-67) 8. Reeves, Dan (1965-72) FIELD Player 1. Clark, Mike (1968-71, 1973) 2. Fritsch, Toni (1971-73, 75) 3. Herrera, Efren (1974, 1976-77)	ORING TI	D PAT 6 — 180 - 119 1 — 5 — 134 2 1 Made 69 66 44	(run) Pcc .58 .61	69 66 	Total 456 387 317 306 270 253 Long 50 54 52
Player 1. Hayes, Bob (1965-74) 2. Clark, Mike (1968-71, 1973) 3. Fritsch, Toni (1971-73, 1975) 4. Clarke, Frank (1960-67) 5. Perkins, Don (1961-68) 5. Hill, Calvin (1969-74) 7. Villanueva, Danny (1965-67) 8. Reeves, Dan (1965-72) FIELD Player 1. Clark, Mike (1968-71, 1973) 2. Fritsch, Toni (1971-73, 75) 3. Herrera, Efren (1974, 1976-774, Villanueva, Danny (1965-67) 4. Villanueva, Danny (1965-67)	DRING TI	PAT 6 — 180 - 119 1 — 5 — 134 2 1 Made 69 66 44 42	(run) Pc .58 .61	69 66 66 	Total 456 387 317 306 270 270 260 253 Long 50 54 52 41
Player 1. Hayes, Bob (1965-74) 2. Clark, Mike (1968-71, 1973) 3. Fritsch, Toni (1971-73, 1975) 4. Clarke, Frank (1960-67) 5. Perkins, Don (1961-68) 5. Hill, Calvin (1969-74) 7. Villanueva, Danny (1965-67) 8. Reeves, Dan (1965-72) FIELD Player 1. Clark, Mike (1968-71, 1973) 2. Fritsch, Toni (1971-73, 75) 3. Herrera, Efren (1974, 1976-73) 4. Villanueva, Danny (1965-67) 5. Septien, Rafael (1978-79)	ORING TI	PAT 6 — 180 119 1 — 5 — 134 2 1 Made 69 66 44 42 35	(run) Pc .58 .61 .67 .51	69 66 66 	Total 456 387 317 306 270 270 260 253 Long 50 54 51
Player 1. Hayes, Bob (1965-74) 2. Clark, Mike (1968-71, 1973) 3. Fritsch, Toni (1971-73, 1975) 4. Clarke, Frank (1960-67) 5. Perkins, Don (1961-68) 5. Hill, Calvin (1969-74) 7. Villanueva, Danny (1965-67) 8. Reeves, Dan (1965-72) FIELD Player 1. Clark, Mike (1968-71, 1973) 2. Fritsch, Toni (1971-73, 75) 3. Herrera, Efren (1974, 1976-774, Villanueva, Danny (1965-67) 5. Septien, Rafael (1978-79) 6. Baker, Sam (1962-63)	ORING TI 70 51 41 42 GOALS Att. 119 107 7) 65 81 55 47	PAT 6 — 180 119 1 — 5 — 134 2 1 Made 69 66 44 42 35 23	(run) Pc .58 .61 .67 .51	69 66 66 42 42 t. 30 77 77 9 36 39	Total 456 387 317 306 270 270 260 253 Long 50 54 52 41 51 53
Player 1. Hayes, Bob (1965-74) 2. Clark, Mike (1968-71, 1973) 3. Fritsch, Toni (1971-73, 1975) 4. Clarke, Frank (1960-67) 5. Perkins, Don (1961-68) 5. Hill, Calvin (1969-74) 7. Villanueva, Danny (1965-67) 8. Reeves, Dan (1965-72) FIELD Player 1. Clark, Mike (1968-71, 1973) 2. Fritsch, Toni (1971-73, 75) 3. Herrera, Efren (1974, 1976-7) 4. Villanueva, Danny (1965-67) 5. Septien, Rafael (1978-79) 6. Baker, Sam (1962-63) 7. Van Raaphorst, Dick (1964) 8. Cone. Fred (1960)	DRING TI	PAT 6 — 180 119 1 — 5 — 134 2 1 Made 69 66 44 42 35	(run) Pc .58 .61 .67 .51	69 666 	Total 456 387 317 306 270 270 260 253 Long 50 54 51
Player 1. Hayes, Bob (1965-74) 2. Clark, Mike (1968-71, 1973) 3. Fritsch, Toni (1971-73, 1975) 4. Clarke, Frank (1960-67) 5. Perkins, Don (1961-68) 5. Hill, Calvin (1969-74) 7. Villanueva, Danny (1965-67) 8. Reeves, Dan (1965-72) FIELD Player 1. Clark, Mike (1968-71, 1973) 2. Fritsch, Toni (1971-73, 75) 3. Herrera, Efren (1974, 1976-73) 4. Villanueva, Danny (1965-67) 5. Septien, Rafael (1978-79) 6. Baker, Sam (1962-63) 7. Van Raaphorst, Dick (1964) 8. Cone, Fred (1960) 9. Bielski, Dick (1961)	DRING TI	PAT 6 — 180 119 1 — 155 — 134 2 1 Made 69 66 44 42 35 23 14 6 6	(run) Pc .58 .61 .67 .51 .63	t. 339 33 33 32 32	Total 456 387 317 306 270 260 253 Long 50 54 51 53 43 45 42
Player 1. Hayes, Bob (1965-74) 2. Clark, Mike (1968-71, 1973) 3. Fritsch, Toni (1971-73, 1975) 4. Clarke, Frank (1960-67) 5. Perkins, Don (1961-68) 5. Hill, Calvin (1969-74) 7. Villanueva, Danny (1965-67) 8. Reeves, Dan (1965-72) FIELD Player 1. Clark, Mike (1968-71, 1973) 2. Fritsch, Toni (1971-73, 75) 3. Herrera, Efren (1974, 1976-73) 4. Villanueva, Danny (1965-67) 5. Septien, Rafael (1978-79) 6. Baker, Sam (1962-63) 7. Van Raaphorst, Dick (1964)	DRING TI	PAT 6 — 180 119 1 — 5 — 134 2 1 Made 69 66 44 42 35 23 14 6	(run) Pc .58 .61 .63 .48 .48	t. 30 33 33 33 33 35 25 57	Total 456 387 317 306 270 270 260 253 Long 50 54 51 51 53 43 45

Individual Season Records

RUSHING

Most Yards Gained 1,325 — Tony Dorsett 1978 Most Carries 290 — Tony Dorsett 1978 Best Avg. (Min. 50 carries) 5.6 — Amos Marsh 1962 Most Touchdowns 12 — Tony Dorsett 1977 PASSING Most Attempts 461 — Roger Staubach 1979 Most Completions 267 — Roger Staubach 1979 Most Yards Gained 3,586 — Roger Staubach 1979 Most Touchdowns 27 — Roger Staubach 1979 Best Percentage 62.6 — Roger Staubach 1973 Best Avg. Gain Per Attempt 8.9 — Roger Staubach 1971 Most Interceptions 25 — Eddie LeBaron 1960 Poorest Percentage 37.7 — Don Heinrich 1960
RECEIVING
Most Receptions65 — Frank Clarke1964Most Yards Gained1,232 — Bob Hayes1966Most Touchdowns14 — Frank Clarke1962Best Avg. (Min. 14 receptions)26.1 — Bob Hayes (34 receptions)1970
SCORING
Most Points 107 — Danny Villanueva 1966 Most Touchdowns 16 — Dan Reeves 1966 Most PATs 56 — Danny Villanueva 1966 Most Field Goals 22 — Toni Fritsch 1975 Most PAT Attempts 56 — Danny Villanueva 1966 Most FG Attempts 36 — Mike Clark 1969 Toni Fritsch 1972
DEFENSE
Most Unassisted Tackles100 — Lee Roy Jordan1975Most Assisted Tackles101 — Jerry Tubbs1960Most Tackles, Combined163 — Lee Roy Jordan1973Most Intercepted Passes10 — Mel Renfro1969Most Yds Ret. Int. Passes211 — Cornell Green (seven int.)1963Most Kickoff Returns40 — Mel Renfro1964Most Yds. on Kickoff Returns1,017 — Mel Renfro1964Most Punt Returns51 — Butch Johnson1978Most Yards Punt Returns489 — Butch Johnson1976

Cowboys Leaders By Years

	_				-			
		Dile	HING					NFL/
Year	Player		tt.	Yds.	Avg.	Long	TD	NFC Rank
1960	Dupre, L. G	10)4	362	3.5	18	3	20
1961	*Perkins, Don			815	4.1	47	4	6
1962 1963	Perkins, Don Perkins, Don	22		945 614	4.3 4.1	35 19	7	5 10
1964	Perkins, Don			768	4.4	59	7 6	5
1965	Perkins, Don	17	77	690	3.9	43	0	7
1966 1967	Reeves, Dan Perkins, Don	17		757 823	4.3	67	8	6
1968	Perkins, Don	19	91	836	4.1 4.4	30 28	6 4	6 6
1969	*Hill, Calvin	20)4	942	4.6	55	8	2
1970 1971	*Thomas, Duane Thomas, Duane	15	51 75	803 793	5.3	47	5 11	8/5
1972	Hill, Calvin			,036	4.5 4.2	56 26	6	11/7 7/3
1973	Hill, Calvin	27	73 1	142	4.2	21	6	3/2
1974 1975	Hill, Calvin Newhouse, Robert	18	35	844	4.6	27	7	8/3
1976	Dennison, Doug		53	930 542	4.4 3.5	29 14	2 6 :	9/4 35/18
1977	*Dorsett, Tony	20	08 1,	,007	4.8	84	12	9/4
1978 1979	Dorsett, Tony Dorsett, Tony	29		,325	4.6	63	7	3/2
13/3	Dorsett, Tony		JO 1	,107	4.4	41	6	11/8
		PAS	SING					NFL/ NFC
Year	Player Att.	Comp.	Pct.	Yds.	TD	Int.	Rating	
1960 1961	LeBaron, E. 225	111	49.3	1,736	12	25	53.4	8
1962	LeBaron, E. 236 LeBaron, E. 166	120 95	50.8 57.2	1,741 1.436	14 16	16 9	66.5 95.3	9 3
1963	Meredith, D. 310	167	53.9	2,381	17	18	73.2	10
1964 1965	Meredith, D. 323 Meredith, D. 305	158	48.9	2,143	9	16	67.3	15
1966	Meredith, D. 344	141 177	46.2 51.5	2,415 2,805	22 24	13 12	79.7 87.7	8 4
1967	Meredith, D. 255	128	50.2	1,834	16	16	68.6	8
1968 1969	Meredith, D. 309	171	55.3	2,500	21	12	88.3	2
1970	Morton, C 302 Morton, C 207	162 102	53.6 49.3	2,619 1,819	21 15	15 7	85.4 89.7	5 5/4
1971	Staubach, R. 211	126	59.7	1,882	15		104.8	1/1
1972 1973	Morton, C. 339 Staubach, R. 286	185	54.6	2,396	15	21	65.9	15/7
1974	Staubach, R. 286 Staubach, R. 360	179 190	62.6 52.8	2,428 2,552	23 11	15 15	94.6 68.5	1/1 14/7
1975	Staubach, R. 348	198	56.9	2,666	17	16	78.6	8/2
1976 1977	Staubach, R. 369	208	56.4	2,715	14	11	79.9	8/5
1978	Staubach, R. 361 Staubach, R. 413	210 231	58.2 55.9	2,620 3,190	18 25	9 16	87.1 84.9	2/1 1/1
1979	Staubach, R. 461	267	57.9	3,586	25 27	11	92.4	1/1
								NFL/
Year	Player	RECE No.	IVING					NFC
1960	<u> </u>				Avg.	Long	TD	Rank
1961	Doran, Jim Howton, Billy				7.9 4.0	15 53	3 4	21 6
1962	Howton, Billy	49	70	06 1	4.4	69	6	15
1963 1964		43 65	83 97		9.4	75	10	3
1965	*Hayes, Bob		1.00	-	.5.0 !1.8	49 82	5 12	13
1966		64	1,23		9.3	95	13	4
	*Rookie							

Leader	s By Years (Cont.)	RECEIVIN	G (Cor				NFL/ NFC
Voor	Player	No.	Yds.	It.) Δνα	Long	TD	Rank
Year 1967 1968 1969 1970 1971 1972 1973 1974 1975 1976 1977 1978	Player Rentzel, Lance Rentzel, Lance Rentzel, Lance Hayes, Bob Garrison, Walt Hill, Calvin Hill, Calvin Pearson, Drew Pearson, Drew Pearson, Drew Pearson, Drew Pearson, Drew Pearson, Drew Pearson, Preston Hill, Tony	58 54 43 34 40 43 32 62 46 58 48	996 1,009 960 889 396 364 290 1,087 822 806 870 256 1,062	Avg. 17.2 18.7 22.3 26.1 9.9 8.5 9.1 17.9 13.9 18.1 11.2	67 34	8 6 12 10 1 3 0 2 8 6 2 0	6 3 20 45/26 23/10 18/9 36/21 3/2 16/9 4/1 9/3 26/15 12/6
		PUNTI				Had	NFL/ NFC
Year 1960 1961 1962 1963 1964 1965 1966 1967 1970 1971 1972 1973 1974 1975 1976 1977 1978	*Lothridge, Billy Villanueva, Danny Villanueva, Danny Villanueva, Danny Widby, Ron Widby, Ron Widby, Ron Widby, Ron *Bateman, Marv Bateman, Marv *Carrell, Duane *Hoopes, Mitch *White, Danny White, Danny White, Danny		51 57 571 560 565 569 569 551 555 550 760 760 760 761	Avg. 42.5 45.4 44.2 40.3 41.8 39.2 40.9 41.6 39.8 41.6 39.4 39.4 41.6 39.4 41.7	Long 67 57 57 67 57 67 57 67 58 57 86 59 59 59 59 59 59 57 57 57 57 57 57 57 57 57 57 57 57 57	1 1 0 0 1 0 0 1 1 0 0 0 1 1 0 0 0 1 1 0 0 0 1 1 0 0 0 1 1 1 0 0 0 1 1 1 0 0 0 1 1 1 0 0 0 1 1 1 0 0 0 1 1 1 0 0 0 1 1 1 0 0 0 0 0 1 1 1 0 0 0 0 0 1 1 1 0 0 0 0 0 1 1 1 0 0 0 0 0 1 1 1 0 0 0 0 0 1 1 1 0 0 0 0 0 1 1 1 0 0 0 0 0 1 1 1 0 0 0 0 0 1 1 1 0 0 0 0 0 0 1 1 1 0 0 0 0 0 0 1 1 1 0 0 0 0 0 0 1 1 1 0	7 14 3 7 15 10 13 9 5 2 10/2 8/3 24/13 11/7 11/5 20/9 12/8 8/5 4/2 NFL/
		SCORI					NFC
Year 1960 1961 1962 1963 1964 1965 1966 1967 1968 1969 1970 1971 1972	*VanRaaphorst, Dick Villanueva, Danny Villanueva, Danny Hayes, Bob Reeves, Dan Clark, Mike Clark, Mike Clark, Mike Clark, Mike		9 0 0 0 11 11 0 0	PAT 21 050 38 28 37 56 0 543 35 47 36	FG 6 0 14 9 14 16 17 0 17 20 18 13 21	Tot. 39 54 92 65 70 85 107 66 105 103 89 86 99	Rank 27 22 6 14 13 10 2 T16 T16 2 12/8 13/7 7/3

^{*}Rookie

^{**}Did Not Qualify (Minimum 14 returns required).

Player TD PAT FG Tot. Rank	Leaders By Years (Cont.)						NFL/	
1973			SCOF	RING (Co	nt.)			
1974 *Herrera, Efren 0 33 8 57 26/9 1975 Fritsch, Toni 0 38 22 104 3/2 1976 Herrera, Efren 0 34 18 88 6/4 1977 Herrera, Efren 0 34 18 88 6/4 1978 Septien, Rafael 0 40 19 97 8/3 1978 Septien, Rafael 0 40 19 97 8/3 1979 Septien, Rafael 0 40 19 97 8/3 1970 Septien, Rafael 0 40 19 97 8/3 1970 Septien, Rafael 0 40 19 97 8/3 1970 Franckhauser, Tom 26 526 20.2 46 0 19 1961 *Marsh, Amos 29 725 25.0 101 1 10 1962 Marsh, Amos 29 725 25.0 101 1 10 1963 *Stiger, Jim 18 432 24.0 66 0 12 1964 *Renfro, Mel 40 1,017 25.4 65 0 7 1965 Renfro, Mel 21 630 30.0 100 1 4 1966 Renfro, Mel 19 487 25.6 87 1 9 1967 Garrison, Walt 20 366 18.3 36 0 23 1968 Baynham, Craig 23 590 25.7 40 0 7 1969 *Flowers, Richmond 11 283 25.7 30 0 29 1970 *Thomas, Duane 19 416 21.9 33 0 23/10 1971 Harris, Cliff 29 823 28.4 77 0 4/4 1972 Harris, Cliff 26 615 23.7 44 0 23/11 1973 **Montgomery, Mike 6 175 29.2 63 0 DNQ 1976 *Johnson, Butch 28 693 24.8 74 0 11/5 1977 Johnson, Butch 29 603 20.8 56 0 27/12 1978 Johnson, Butch 29 603 20.8 56 0 27/12 1968 Baker, Sam 20 9 450 53 12 1969 Villanueva, Danny 27 16 593 41 7 1960 Cone, Fred 13 6 667 42 13 1961 Bielski, Dick 9 6 667 42 13 1963 Baker, Sam 20 9 450 53 12 1964 *VanRaaphorst, Dick 29 14 483 43 8 1965 Villanueva, Danny 27 16 593 41 7 1968 Baker, Sam 20 9 450 53 12 1964 *VanRaaphorst, Dick 29 17 586 50 7 1970 Clark, Mike 29 17 586 50 7 1971 Clark, Mike 29 17 586 50 7 1972 Fritsch, Toni 36 2		Player		TD	PAT	FG	Tot.	Rank
1975		Fritsch, Toni		0				
Herrera, Efren								
1977 Herrera, Efren								
1978 Septien, Rafael 0 46 16 94 5/2								
NFL/								
Year Player No. Yds. Avg. Long TD Rank								
Vear Player No. No. Yds. Avg. Long TD Rank	19/9	Septien, Rafael	· · · · •	0	40	19	97	8/3
Year Player No. Yds. Avg. Long TD Rank 1960 Franckhauser, Tom 26 526 20.2 46 0 19 1961 *Marsh, Amos 26 667 25.7 79 0 13 1962 Marsh, Amos 29 725 25.0 101 1 10 1963 *Stiger, Jim 18 432 24.0 66 0 12 1964 *Renfro, Mel 40 1,017 25.4 65 0 7 1965 Renfro, Mel 21 630 30.0 100 1 4 1966 Renfro, Mel 19 487 25.6 18.3 36 0 23 1967 Garrison, Walt 20 366 18.3 36 0 23 1968 Baynham, Craig 23 590 25.7 40 0 7 1967 Harris, Cliff 29								
1960	Voor							
1961 *Marsh, Amos		•			_	_		
1962 Marsh, Amos 29 725 25.0 101 1 10 1963 *Stiger, Jim 18 432 24.0 66 0 12 1964 *Renfro, Mel 40 1,017 25.4 65 0 7 1965 Renfro, Mel 19 487 25.6 87 1 9 1966 Renfro, Mel 19 487 25.6 87 1 9 1967 Garrison, Walt 20 366 18.3 36 0 23 1968 Baynham, Craig 23 590 25.7 40 0 7 1969 *Flowers, Richmond 11 283 25.7 30 0 29 29 29 29 20 20 20								
1963								
1964								
1965 Renfro, Mel 21 630 30.0 100 1 4 1966 Renfro, Mel 19 487 25.6 87 1 9 1967 Garrison, Walt 20 366 18.3 36 0 23 1968 Baynham, Craig 23 590 25.7 40 0 7 1969 *Flowers, Richmond 11 283 25.7 30 0 29 29 27 29 32 28.4 77 0 4/4 1972 Harris, Cliff 29 823 28.4 77 0 4/4 1972 Harris, Cliff 26 615 23.7 44 0 23/11 1973 **Montgomery, Mike 6 175 29.2 63 0 DNQ 1974 *Morgan, Dennis 35 823 23.5 43 0 21/11 1975 Pearson, Preston 16 391 24.4 42 0 13/7 1976 *Johnson, Butch 28 693 24.8 74 0 11/5 1977 Johnson, Butch 22 536 24.4 64 0 9/5 1978 Johnson, Butch 29 603 20.8 56 0 27/12 1979 *Springs, Ron 38 780 20.5 70 0 25/12 1979 *Springs, Ron 38 780 20.5 70 0 25/12 1960 Cone, Fred 13 6 462 45 12 1961 Bielski, Dick 9 6 667 42 13 13 1963 Baker, Sam 27 14 519 53 3 1963 Baker, Sam 27 14 519 53 3 1963 Baker, Sam 20 9 450 53 12 1964 *VanRaaphorst, Dick 29 14 483 43 8 1965 Villanueva, Danny 27 16 593 41 7 1966 Villanueva, Danny 27 16 593 41 7 1966 Clark, Mike 29 17 586 50 7 1969 Clark, Mike 29 17 586 50 7 1969 Clark, Mike 27 18 667 43 7/4 1970 Clark, Mike 27 18 667 43 7/4 1971 Clark, Mike 27 18 667 43 7/4 1971 Clark, Mike 27 18 667 43 7/4 1974 *Herrera, Efren 13 8 613 520 48 19/9 1972 Fritsch, Toni 36 21 583 54 18/8 1974 *Herrera, Efren 13 8 621 583 54 18/8 1977 Herrera, Efren 29 18 621 52 22/1 1978 Septien, Rafael 26 16 615 48 17/9 1978 17/9 18/76		*Pontro Mol	18					
1966		Penfro Mol	40					, A
1967 Garrison, Walt 20 366 18.3 36 0 23 1968 Baynham, Craig 23 590 25.7 40 0 7 1969 *Flowers, Richmond 11 283 25.7 30 0 29 1970 *Thomas, Duane 19 416 21.9 33 0 23/10 1971 Harris, Cliff 29 823 28.4 77 0 4/4 1972 Harris, Cliff 26 615 23.7 44 0 23/11 1973 **Montgomery, Mike 6 175 29.2 63 0 DNQ 1974 *Morgan, Dennis 35 823 23.5 43 0 21/11 1975 Pearson, Preston 16 391 24.4 42 0 13/7 1976 *Johnson, Butch 28 693 24.8 74 0 11/5 1977 Johnson, Butch 22 536 24.4 64 0 9/5 1978 Johnson, Butch 29 603 20.8 56 0 27/12 1979 *Springs, Ron 38 780 20.5 70 0 25/12 **NFL/* Year Player FIELD GOALS Year Player Att. Made Pct. Long Rank 1960 Cone, Fred 13 6 .462 45 12 1961 Bielski, Dick 9 6 .667 42 13 1962 Baker, Sam 27 14 .519 53 3 1963 Baker, Sam 27 14 .519 53 3 1963 Baker, Sam 20 9 .450 53 12 1964 *VanRaaphorst, Dick 29 14 .483 43 8 1965 Villanueva, Danny 27 16 .593 41 7 1966 Villanueva, Danny 27 16 .593 41 7 1966 Villanueva, Danny 31 17 .548 37 8 1967 Villanueva, Danny 27 16 .593 41 7 1969 Clark, Mike 29 17 .586 50 7 1969 Clark, Mike 27 18 .667 43 7/4 1971 Clark, Mike 25 13 .520 48 19/9 1972 Fritsch, Toni 36 21 .583 54 18/8 1973 Fritsch, Toni 38 .615 39 11/5 1975 Fritsch, Toni 35 22 .629 43 14/8 1976 Herrera, Efren 23 18 .621 52 12/1 1977 Herrera, Efren 29 18 .621 52 12/1 1978 Septien, Rafael 26 16 .615 48								ă
1968 Baynham, Craig 23 590 25.7 40 0 7 1969 *Flowers, Richmond 11 283 25.7 30 0 29 29 1970 *Thomas, Duane 19 416 21.9 33 0 23/10 1971 Harris, Cliff 29 823 28.4 77 0 4/4 1972 Harris, Cliff 26 615 23.7 44 0 23/11 1973 *Montgomery, Mike 6 175 29.2 63 0 DNQ 1974 *Morgan, Dennis 35 823 23.5 43 0 21/11 1975 Pearson, Preston 16 391 24.4 42 0 13/7 1976 *Johnson, Butch 28 693 24.8 74 0 11/5 1977 Johnson, Butch 22 536 24.4 64 0 9/5 1978 Johnson, Butch 29 603 20.8 56 0 27/12 1979 *Springs, Ron 38 780 20.5 70 0 25/12 1979 *Springs, Ron 38 780 20.5 70 0 25/12 1961 Bielski, Dick 9 6 667 42 13 1962 Baker, Sam 27 14 519 53 3 1963 Baker, Sam 27 14 519 53 3 1963 Baker, Sam 20 9 450 53 12 1964 *VanRaaphorst, Dick 29 14 483 43 8 1965 Villanueva, Danny 27 16 593 41 7 1966 Villanueva, Danny 27 16 593 41 7 1966 Clark, Mike 29 17 586 50 7 7 1969 Clark, Mike 29 17 586 50 7 1969 Clark, Mike 27 18 667 43 7/4 1971 Clark, Mike 25 13 520 48 19/9 1972 Fritsch, Toni 36 21 583 54 18/8 1973 Fritsch, Toni 35 22 629 43 14/8 1975 Herrera, Efren 13 8 615 39 11/5 1976 Herrera, Efren 23 18 621 52 12/1 1978 Septien, Rafael 26 16 615 48 17/9								
## Flowers, Richmond								
1970		*Flowers Richmond	11					
1971	1970	*Thomas Duane	19					
1972	1971	Harris, Cliff	29					
1973 **Montgomery, Mike	1972	Harris, Cliff	26					
1974		**Montgomery, Mike	6			63	Ó	DNO
1976 *Johnson, Butch 28 693 24.8 74 0 11/5 1977 Johnson, Butch 22 536 24.4 64 0 9/5 1978 Johnson, Butch 29 603 20.8 56 0 27/12 1979 *Springs, Ron 38 780 20.5 70 0 25/12 *Springs, Ron 38 780 20.5 70 0 25/12 **Springs, Ron 38 780 20.5 56 0 27 **Springs, Ron 38 780 20.5 74 5 16		*Morgan, Dennis	35	823	23.5	43	0	21/11
1977 Johnson, Butch 22 536 24.4 64 0 9/5 1978 Johnson, Butch 29 603 20.8 56 0 27/12 1979 *Springs, Ron 38 780 20.5 70 0 25/12		Pearson, Preston	16	391	24.4	42	0	13/7
1978		*Johnson, Butch	28	693	24.8	74		
Pick								
FIELD GOALS Year Player Att. Made Pct. Long Rank 1960 Cone, Fred 13 6 .462 45 12 1961 Bielski, Dick 9 6 .667 42 13 1962 Baker, Sam 27 14 .519 53 3 1963 Baker, Sam 20 9 .450 53 12 1964 *VanRaaphorst, Dick 29 14 .483 43 8 1965 Villanueva, Danny 27 16 .593 41 7 1966 Villanueva, Danny 31 17 .548 37 8 1967 Villanueva, Danny 23 9 .391 34 14 1968 Clark, Mike 29 17 .586 50 7 1969 Clark, Mike 29 17 .586 50 7 1970 Clark, Mike 27 18 <								
Year Player Att. Made Pct. Long Rank 1960 Cone, Fred 13 6 .462 45 12 1961 Bielski, Dick 9 6 .667 42 13 1962 Baker, Sam 27 14 .519 53 3 1963 Baker, Sam 20 9 .450 53 12 1964 *VanRaaphorst, Dick 29 14 .483 43 8 1965 Villanueva, Danny 27 16 .593 41 7 1966 Villanueva, Danny 31 17 .548 37 8 1967 Villanueva, Danny 23 9 .391 34 14 1968 Clark, Mike 29 17 .586 50 7 1970 Clark, Mike 36 20 .555 47 5 1971 Clark, Mike 27 18 .667 4	19/9	"Springs, Ron	38	780	20.5	70	O	25/12
Year Player Att. Made Pct. Long Rank 1960 Cone, Fred 13 6 .462 45 12 1961 Bielski, Dick 9 6 .667 42 13 1962 Baker, Sam 27 14 .519 53 12 1963 Baker, Sam 20 9 .450 53 12 1964 *VanRaaphorst, Dick 29 14 .483 43 8 1965 Villanueva, Danny 27 16 .593 41 7 1966 Villanueva, Danny 31 17 .548 37 8 1967 Villanueva, Danny 23 9 .391 34 14 1968 Clark, Mike 29 17 .586 50 7 1969 Clark, Mike 36 20 .555 47 5 1970 Clark, Mike 27 18 .667								
1960 Cone, Fred 13 6 .462 45 12 1961 Bielski, Dick 9 6 .667 42 13 1962 Baker, Sam 27 14 .519 53 3 1963 Baker, Sam 20 9 .450 53 12 1964 *VanRaaphorst, Dick 29 14 .483 43 8 1965 Villanueva, Danny 27 16 .593 41 7 1966 Villanueva, Danny 27 16 .593 41 7 1966 Villanueva, Danny 23 9 .391 34 14 1968 Clark, Mike 29 17 .586 50 7 1969 Clark, Mike 36 20 .555 47 5 1970 Clark, Mike 27 18 .667 43 7/4 1971 Clark, Mike 27 18 .667 43<	Voor		FIELD		Mada	Dat	1	
1961 Bielski, Dick 9 6 .667 42 13 1962 Baker, Sam 27 14 .519 53 3 1963 Baker, Sam 20 9 .450 53 12 1964 *VanRaaphorst, Dick 29 14 .483 43 8 1965 Villanueva, Danny 27 16 .593 41 7 1966 Villanueva, Danny 31 17 .548 37 8 1967 Villanueva, Danny 23 9 .391 34 14 1968 Clark, Mike 29 17 .586 50 7 1969 Clark, Mike 36 20 .555 47 5 1970 Clark, Mike 27 18 .667 43 7/4 1971 Clark, Mike 25 13 .520 48 19/9 1972 Fritsch, Toni 36 21 .583 <		•					_	
1962 Baker, Sam 27 14 .519 53 3 1963 Baker, Sam 20 9 .450 53 12 1964 *VanRaaphorst, Dick 29 14 .483 43 8 1965 Villanueva, Danny 27 16 .593 41 7 1966 Villanueva, Danny 31 17 .548 37 8 1967 Villanueva, Danny 23 9 .391 34 14 1968 Clark, Mike 29 17 .586 50 7 1970 Clark, Mike 36 20 .555 47 5 1970 Clark, Mike 27 18 .667 43 7/4 1971 Clark, Mike 25 13 .520 48 19/9 1972 Fritsch, Toni 36 21 .583 54 18/8 1973 Fritsch, Toni 28 18 .643								
1963 Baker, Sam 20 9 .450 53 12 1964 *VanRaaphorst, Dick 29 14 .483 43 8 1965 Villanueva, Danny 27 16 .593 41 7 1966 Villanueva, Danny 31 17 .548 37 8 1967 Villanueva, Danny 23 9 .391 34 14 1968 Clark, Mike 29 17 .586 50 7 1970 Clark, Mike 36 20 .555 47 5 1970 Clark, Mike 27 18 .667 43 7/4 1971 Clark, Mike 25 13 .520 48 19/9 1972 Fritsch, Toni 36 21 .583 54 18/8 1973 Fritsch, Toni 28 18 .643 37 12/4 1974 *Herrera, Efren 13 8 .615 <td></td> <td></td> <td></td> <td></td> <td></td> <td></td> <td></td> <td></td>								
1964 *VanRaaphorst, Dick 29 14 .483 43 8 1965 Villanueva, Danny 27 16 .593 41 7 1966 Villanueva, Danny 31 17 .548 37 8 1967 Villanueva, Danny 23 9 .391 34 14 1968 Clark, Mike 29 17 .586 50 7 1969 Clark, Mike 36 20 .555 47 5 1970 Clark, Mike 27 18 .667 43 7/4 1971 Clark, Mike 25 13 .520 48 19/9 1972 Fritsch, Toni 36 21 .583 54 18/8 1973 Fritsch, Toni 28 18 .643 37 12/4 1974 *Herrera, Efren 13 8 .615 39 11/5 1975 Fritsch, Toni 35 22 .629 43 14/8 1976 Herrera, Efren 23 18 .783 46 1/1 1977 Herrera, Efren 29 18 .621 52 12/1 1978 Septien, Rafael 26 16 .615 48 17/9								
1965 Villanueva, Danny 27 16 .593 41 7 1966 Villanueva, Danny 31 17 .548 37 8 1967 Villanueva, Danny 23 9 .391 34 14 1968 Clark, Mike 29 17 .586 50 7 1969 Clark, Mike 36 20 .555 47 5 1970 Clark, Mike 27 18 .667 43 7/4 1971 Clark, Mike 25 13 .520 48 19/9 1972 Fritsch, Toni 36 21 .583 54 18/8 1973 Fritsch, Toni 28 18 .643 37 12/4 1974 *Herrera, Efren 13 8 .615 39 11/5 1975 Fritsch, Toni 35 22 .629 43 14/8 1976 Herrera, Efren 23 18 .783 46 1/1 1977 Herrera, Efren 29 18 .621 52 12/1 1978 Septien, Rafael 26 16 .615 48 17/9			• • • • •	20				
1966 Villanueva, Danny 31 17 .548 37 8 1967 Villanueva, Danny 23 9 .391 34 14 1968 Clark, Mike 29 17 .586 50 7 1969 Clark, Mike 36 20 .555 47 5 1970 Clark, Mike 27 18 .667 43 7/4 1971 Clark, Mike 25 13 .520 48 19/9 1972 Fritsch, Toni 36 21 .583 54 18/8 1973 Fritsch, Toni 28 18 .643 37 12/4 1974 *Herrera, Efren 13 8 .615 39 11/5 1975 Fritsch, Toni 35 22 .629 43 14/8 1976 Herrera, Efren 23 18 .783 46 1/1 1977 Herrera, Efren 29 18 .621<								7
1967 Villanueva, Danny 23 9 .391 34 14 1968 Clark, Mike 29 17 .586 50 7 1969 Clark, Mike 36 20 .555 47 5 1970 Clark, Mike 27 18 .667 43 7/4 1971 Clark, Mike 25 13 .520 48 19/9 1972 Fritsch, Toni 36 21 .583 54 18/8 1973 Fritsch, Toni 28 18 .643 37 12/4 1974 *Herrera, Efren 13 8 .615 39 11/5 1975 Fritsch, Toni 35 22 .629 43 14/8 1976 Herrera, Efren 23 18 .783 46 1/1 1977 Herrera, Efren 29 18 .621 52 12/1 1978 Septien, Rafael 26 16 .615		Villanueva, Danny		21				
1968 Clark, Mike 29 17 .586 50 7 1969 Clark, Mike 36 20 .555 47 5 1970 Clark, Mike 27 18 .667 43 7/4 1971 Clark, Mike 25 13 .520 48 19/9 1972 Fritsch, Toni 36 21 .583 54 18/8 1973 Fritsch, Toni 28 18 .643 37 12/4 1974 *Herrera, Efren 13 8 .615 39 11/5 1975 Fritsch, Toni 35 22 .629 43 14/8 1976 Herrera, Efren 23 18 .783 46 1/1 1977 Herrera, Efren 29 18 .621 52 12/1 1978 Septien, Rafael 26 16 .615 48 17/9								
1969 Clark, Mike 36 20 .555 47 5 1970 Clark, Mike 27 18 .667 43 7/4 1971 Clark, Mike 25 13 .520 48 19/9 1972 Fritsch, Toni 36 21 .583 54 18/8 1973 Fritsch, Toni 28 18 .643 37 12/4 1974 *Herrera, Efren 13 8 .615 39 11/5 1975 Fritsch, Toni 35 22 .629 43 14/8 1976 Herrera, Efren 23 18 .783 46 1/1 1977 Herrera, Efren 29 18 .621 52 12/1 1978 Septien, Rafael 26 16 .615 48 17/9		Clark Mike		23				
1970 Clark, Mike 27 18 .667 43 7/4 1971 Clark, Mike 25 13 .520 48 19/9 1972 Fritsch, Toni 36 21 .583 54 18/8 1973 Fritsch, Toni 28 18 .643 37 12/4 1974 *Herrera, Efren 13 8 .615 39 11/5 1975 Fritsch, Toni 35 22 .629 43 14/8 1976 Herrera, Efren 23 18 .783 46 1/1 1977 Herrera, Efren 29 18 .621 52 12/1 1978 Septien, Rafael 26 16 .615 48 17/9	1969	Clark, Mike	• • • • •	36				
1971 Clark, Mike 25 13 .520 48 19/9 1972 Fritsch, Toni 36 21 .583 54 18/8 1973 Fritsch, Toni 28 18 .643 37 12/4 1974 *Herrera, Efren 13 8 .615 39 11/5 1975 Fritsch, Toni 35 22 .629 43 14/8 1976 Herrera, Efren 23 18 .783 46 1/1 1977 Herrera, Efren 29 18 .621 52 12/1 1978 Septien, Rafael 26 16 .615 48 17/9	1970	Clark, Mike		. 27				
1972 Fritsch, Toni 36 21 .583 54 18/8 1973 Fritsch, Toni 28 18 .643 37 12/4 1974 *Herrera, Efren 13 8 .615 39 11/5 1975 Fritsch, Toni 35 22 .629 43 14/8 1976 Herrera, Efren 23 18 .783 46 1/1 1977 Herrera, Efren 29 18 .621 52 12/1 1978 Septien, Rafael 26 16 .615 48 17/9	1971	Clark, Mike		25			48	
1973 Fritsch, Toni 28 18 .643 37 12/4 1974 *Herrera, Efren 13 8 .615 39 11/5 1975 Fritsch, Toni 35 22 .629 43 14/8 1976 Herrera, Efren 23 18 .783 46 1/1 1977 Herrera, Efren 29 18 .621 52 12/1 1978 Septien, Rafael 26 16 .615 48 17/9		Fritsch, Toni		36	21	.583	54	18/8
1975 Fritsch, Toni 35 22 .629 43 14/8 1976 Herrera, Efren 23 18 .783 46 1/1 1977 Herrera, Efren 29 18 .621 52 12/1 1978 Septien, Rafael 26 16 .615 48 17/9		Fritsch, Toni		28	18	.643		
1975 Fritsch, Toni 35 22 .629 43 14/8 1976 Herrera, Efren 23 18 .783 46 1/1 1977 Herrera, Efren 29 18 .621 52 12/1 1978 Septien, Rafael 26 16 .615 48 17/9		*Herrera, Efren		13				
1977 Herrera, Efren 29 18 .621 52 12/1 1978 Septien, Rafael 26 16 .615 48 17/9		Fritsch, Toni		35				
1978 Septien, Rafael 26 16 .615 48 17/9		Herrera, Efren	• • · · ·	23				
10 1015 40 17/5		Herrera, Etren		29				
279 Septien, Raidel		Seption Potosi	• • • • •	26				
** · · ·	2010	Septien, Raidei		29	19	.cco.	21	9/4

^{*}Rookie

^{**}Did Not Qualify (Minimum 14 returns required).

Leaders By Years (Cont.)							
		PUNT R	ETURNS				NFL/ NFC
Year	Player	No.	Yds.	Avg.	Long	TD	Rank
1960	Butler, Bill	13	131	10.1	46	0	2
1961	*Marsh, Amos	14	71	5.1	19	0	14
1962 1963	Lockett, J. W.	8	45	5.6	17	0	14
1964	*Stiger, Jim *Renfro, Mel	14	141 418	10.1 13.1	45	0	6
1965	Renfro, Mel		145	6.0	69 35	ò	3 9 7 2 1
1966	Hayes, Bob		106	6.2	18	ŏ	7
1967	Hayes, Bob	24	276	11.5	69	1	2
1968	Hayes, Bob		312	20.8	90	2	
1969	Hayes, Bob		179	9.9	50		3
1970 1971	Hayes, Bob		116	7.7	34	Ŏ	20/7
1972		19	129 78	7.6 4.1	35 21	0	11/4 21/11
1973	*Richards, Golden	21	139	6.6	46	ŏ	23/10
1974	*Morgan, Dennis	19	287	15.1	98	1	3/2
1975	Richards, Golden .	28	288	10.3	43	1	12/5
1976	*Johnson, Butch	<u>45</u>	489	10.9	55	Ō	8/4
1977 1978	Johnson, Butch		423	8.5	38	ŏ	20/7
1979	Johnson, Butch *Wilson, Steve	51	401 236	7.9 6.8	23 13	0	18/9 20/7
23,3	vindon, otovo		250	0.0	10	·	-
NFL/ INTERCEPTIONS NFC							
Year	Player	No.	Yds.	Avg.	Long	TD	Rank
1960	Bishop, Don		13	4.3	13	0	25
	Franckhauser, Tom	3	11	3.7	-9	ŏ	25
1961	Bishop, Don		172	21.5	57	0	2
1962	Bishop, Don		134	22.3	44	0	9
1963	Green, Cornell	7	211	30.1	55	0	6
1964	*Renfro, Mel		110	15.7	39	1	4
1965	Green, Cornell		49	16.3	43	0	27
	Livingston, Warren		5	1.7	5	0	27
	*Logan, Obert		5	1.7	3	0	27
1966		<u>4</u>	88	22.0	41	1	21
1967		<u>7</u>	52	7.4	28	0	7
	Renfro, Mel		38	5.4	30	0	9
1968	Howley, Chuck		115	19.2	58	1	11
1969		10	118	11.8	41	0	1
1970	*Waters, Charlie		45	9.0	20	0	16/9
1971	Adderley, Herb		182	30.3	46	0	9/4
1972	Waters, Charlie		132	22.0	56	1	7/3
1973	Jordan, Lee Roy		78	13.0	31	1	4/2
1974	Harris, Cliff	3	8	2.7	8	0	42/20
1975	Jordan, Lee Roy		80	13.3	38	0	7/4
1976	Washington, Mark	_	49	12.3	22	0	24/11
1977	Harris, Cliff		7	1.4	7	0	16/7
1978	Barnes, Benny		72	14.4	38	_	25/14
1979	Hughes, Randy	_	91	45.5	68	0	93/45
	Harris, Cliff		35	17.5	20	0	
	Barnes, Benny		20	10.0	11	0	
	Lewis, D. D.		8	4.0	5	0	
	Kyle, Aaron	2	0	0.0	0	0	
	*Rookie						

COWBOYS RECORDS

Team Season Records

	
Most Points Scored .	Fewest First Downs Passing
BY COWBOYS 445 in 1966	
BY OPPONENTS 402 in 1962	BY COWBOYS 95 in 1970 BY OPPONENTS 94 in 1977
51 011 011EN13402 III 1302	B1 011 011E1110
Fewest Points Scored	Most First Downs By Penalties
BY COWBOYS 177* in 1960	BY COWBOYS 29 in 1978
BY COWBOYS 236 in 1961	BY OPPONENTS27 in 1967
BY COWBOYS 236 in 1961 BY OPPONENTS 186 in 1968	B1 UPPUNENTS27 III 1907
Most Touchdowns Scored	Fewest First Downs By Penalties
BY COWBOYS 56 in 1966	BY COWBOYS
BY OPPONENTS 52 in 1962	9 in 1961, 1962 & 1971
D1 011 011 1113	BY OPPONENTS 10 in 1969
Format Tanahalauma Caranal	
Fewest Touchdowns Scored	Most Net Yards Offense
BY COWBOYS 23* in 1960	BY COWBOYS 5,968 in 1979
BY COWBOYS 29 in 1961	BY OPPONENTS 5,325 in 1963
BY OPPONENTS	BT OFFONENTS : 5,323 III 1903
23 in 1968 & 1973	
Mark Plant B	Fewest Net Yards Offense
Most First Downs	BY COWBOYS 3,153* in 1960
BY COWBOYS 342 in 1978	BY COWBOYS 3,704 in 1964
BY OPPONENTS 274 in 1962	BY OPPONENTS 3,213 in 1977
_	
Fewest First Downs	Most Net Yards Rushing
BY COWBOYS 180* in 1960	BY COWBOYS 2.783 in 1978
BY COWBOYS 211 in 1965	BY OPPONENTS 2,242* in 1960
BY OPPONENTS 199 in 1974	<i>5</i> , 6, 16, 12, 17, 12, 12, 13, 13, 13, 13, 13, 13, 13, 13, 13, 13
Most First Downs Rushing	Fewest Net Yards Rushing
BY COWBOYS 147 in 1974	BY COWBOYS 1,049* in 1960
BY OPPONENTS122 in 1961	BY COWBOYS 1,608 in 1965
	BY OPPONENTS 1,050 in 1969
Fewest First Downs Rushing	
BY COWBOYS57* in 1960	Most Net Yards Passing
BY COWBOYS87 in 1960	BY COWBOYS 3,593 in 1979
BY OPPONENTS 52 in 1969	BY OPPONENTS 3,674 in 1962
1 1 1 1 1 1 1 1 1 1 1 1 1 1 1 1 1 1 1	
Most First Downs Passing	Fewest Net Yards Passing
BY COWBOYS 195 in 1979	
BY OPPONENTS 166 in 1962	
	BY OPPONENTS 1,562 in 1977
*12 ^	

Most Total Yards Passing BY COWBOYS3,883 in 1979 BY OPPONENTS .3,904 in 1962	Fewest Pass Attempts BY COWBOYS 297 in 1970 BY OPPONENTS 293* in 1960 BY OPPONENTS 326 in 1961
Fewest Total Yards Passing BY COWBOYS 2,388* in 1960 BY COWBOYS 2,445 in 1970 BY OPPONENTS 1,991 in 1977	Most Pass Completions BY COWBOYS 267 in 1979 BY OPPONENTS 260 in 1967
Most Times Tackled Passer BY COWBOYS 60 in 1966 BY OPPONENTS 68 in 1964	Fewest Pass Completions BY COWBOYS 149 in 1970 BY OPPONENTS 146* in 1960 BY OPPONENTS 154 in 1977
Most Yards Lost Attempting To Pass BY COWBOYS 503 in 1964 BY OPPONENTS 442 in 1978	Most Passes Intercepted BY COWBOYS 29 in 1967 BY OPPONENTS 33* in 1960
Fewest Yards Lost Attempting To Pass BY COWBOYS 229 in 1978 BY OPPONENTS 161 in 1963	BY COWBOYS 15* in 1960 BY COWBOYS 13 in 1974 & 1979 BY OPPONENTS 10 in 1977
Most Fumbles BY COWBOYS 46 in 1961 BY OPPONENTS 44 in 1973	Most Penalties BY COWBOYS 106 in 1977 BY OPPONENTS 95 in 1978
Most Fumbles Lost BY COWBOYS 21 in 1961, 1971 & 1979 BY OPPONENTS 25 in 1971	Fewest Penalties BY COWBOYS 47 in 1961 BY OPPONENTS 38 in 1961
Fewest Fumbles BY COWBOYS 21* in 1960 BY COWBOYS 21 in 1968 BY OPPONENTS 21* in 1960	Most Yards Penalized BY COWBOYS 952 in 1964 & 1971 BY OPPONENTS 783 in 1978
BY OPPONENTS 20 in 1979 Fewest Fumbles Lost	Fewest Yards Penalized BY COWBOYS 427 in 1961 BY OPPONENTS 362 in 1961
BY COWBOYS 10 in 1966 BY OPPONENTS 11* in 1960 BY OPPONENTS	Most Punts BY COWBOYS 83 in 1977 BY OPPONENTS 108 in 1978
Most Pass Attempts BY COWBOYS 461 in 1979 BY OPPONENTS 482 in 1967	Fewest Punts BY COWBOYS 51 in 1972 BY OPPONENTS 43 in 1961

Team Single-Game Records

		MOST POINTS
Cowboys	59	vs. Detroit (59-13) September 15, 1968
Opp.	54	Minnesota (54-13) October 18, 1970
Combined	86	Minnesota (54-13) October 18, 1970 vs. Buffalo (49-37) September 19, 1971 MOST FIRST DOWNS
		MOST FIRST DOWNS
Cowboys	32	vs. Philadelphia October 9, 1966
	32	vs. N.Y. Giants September 10, 1978
0	32	vs. Green Bay November 12, 1978 Pittsburgh October 22, 1967
Орр.	29	Pittsburgh
Cowboys	8	FEWEST FIRST DOWNS
COMPOSS	٥	vs. Cleveland October 16, 1960 vs. Pittsburgh November 12, 1961
		vs. St. Louis December 10, 1961
		vs. Green Bay November 29, 1964
		vs. Philadelphia November 1, 1970
Орр.	5	Philadelphia November 6, 1966
TPP.	_	Philadelphia November 6, 1966 Philadelphia October 20, 1974
		Philadelphia October 20, 1974 MOST FIRST DOWNS RUSHING
Cowbovs	17	vs. Green Bay November 12, 1978
Opp.	15	Cleveland December 3, 1961
• •		Pittsburgh September 23, 1962
		Cleveland December 3, 1961 Pittsburgh September 23, 1962 FEWEST FIRST DOWNS RUSHING
Cowboys	0	vs. Philadelphia November 1, 1970
Opp.	0	Philadelphia October 9, 1966
		Pittsburgh October 30, 1966
		Pittsburgh October 30, 1966 MOST FIRST DOWNS PASSING
Cowboys	23	vs. San Francisco November 10, 1963
Орр.	21	Chicago November 11, 1962
		FEWEST FIRST DOWNS PASSING
Cowboys	3	vs. Cleveland October 16, 1960
		vs. St. Louis December 10, 1961
		vs. Washington September 26, 1965
		vs. St. Louis December 4, 1966
		vs. Minnesota October 20, 1968
		vs. Atlanta October 11, 1970
		*vs. Detroit December 26, 1970 vs. Washington December 9, 1972
Opp.	1	vs. Washington December 9, 1972
Opp.	1	New Years late December 21, 1975
		Chicago September 16, 1973 New York Jets December 21, 1975 MOST FIRST DOWNS BY PENALTIES
Cowboys	5	vs. Detroit December 11, 1960
Comboys	3	vs. Detroit December 11, 1960 vs. Philadelphia December 10, 1967
		vs. St. Louis November 3, 1974
Opp.	5	Cleveland November 21 1965
	•	Cleveland December 7 1974
		Cleveland November 21, 1965 Cleveland December 7, 1974 MOST NET YARDS TOTAL OFFENSE
Cowboys	652	vs. Philadelphia October 9, 1966
Opp.	527	St. Louis December 9 1962
		FEWEST NET YARDS TOTAL OFFENSE
Cowboys	126	vs. St. Louis December 10, 1961
Opp.	63	Green Bay October 24, 1965
		MOST NÉT YARDS RUSHING
Cowboys	313	MOST NET YARDS RUSHING vs. Green Bay November 12, 1978 Philodelphia
Орр.	289	Philadelphia October 22, 1961
0		Philadelphia October 22, 1961 FEWEST NET YARDS RUSHING
Cowboys	4 <u>1</u>	vs. San Francisco November 7, 1965
Opp.	7	vs. San Francisco November 7, 1965 Pittsburgh October 30, 1966 MOST NET YARDS PASSING
0		MOST NET YARDS PASSING
Cowboys	440	vs. Philadelphia October 9, 1966
Орр.	437	Chicago November 18, 1962
		*Playoff Game.

		FEWEST NET YARDS PASSING
Cowboys	10	vs. Green Bay October 24, 1965
Opp.	1	Green Bay October 24, 1965 New York Jets December 21, 1975
		New York Jets December 21, 1975
Cowboys	460	MOST GROSS YARDS PASSING
Opp.	466	vs. San Francisco
орр.	700	FEWEST GROSS YARDS PASSING
Cowboys	42	vs. Green Bay October 24, 1965
Орр.	15	FEWEST GROSS YARDS PASSING vs. Green Bay October 24, 1965 New York Jets December 21, 1975
	, Me	OST YARDS LOST ATTEMPTING TO PASS
Cowboys	66 84	vs. San Francisco November 23, 1972 Detroit October 6, 1975
Opp.	04	MOST TIMES TACKLING PASSER
Cowboys	12	vs. Pittsburgh November 22. 1966
Opp.	9	Green Bay October 24, 1965
		San Francisco
Cowboys	7	MOST INTERCEPTIONS
COWDOYS	,	vs. Philadelphia September 30, 1960 vs. Philadelphia September 26, 1971
Opp.	5	St. Louis November 5, 1961
* *		MOST FUMBLES
Cowboys	7	vs. New York Giants October 11, 1971
Орр.	/	Washington November 28, 1965 St. Louis December 3, 1972
		Kansas City November 10, 1975
		MOST FUMBLES LOST
Cowboys	5	vs. New Orleans
		vs. New York Giants October 11, 1971 vs. Kansas City November 10, 1975
Onn	5	New York Giants October 11 1971
Opp.	5	New York Giants October 11, 1971 Chicago September 16, 1973
		MOST PENALTIES
Cowboys	14	vs. New York Giants November 6, 1977
0	11	vs. San Francisco September 9, 1979 Chicago November 1, 1964
Орр.	11	St. Louis October 9, 1977
		vs. San Francisco September 9, 1979 Chicago November 1, 1964 St. Louis October 9, 1977 Washington November 23, 1978
		FEWEST PENALTIES
Cowboys	ŏ	vs. St. Louis December 10, 1961
Орр.	0	Pittsburgh October 21, 1962 Philadelphia December 5, 1965
		*Detroit December 26, 1970
		*Miami January 16, 1972
		*Pittsburgh January 18, 1976 MOST YARDS LOST ON PENALTIES
	101	vs. Washington
Cowboys Opp.	161 166	St. Louis October 9, 1977
Орр.	100	
Cowboys	10	vs. Pittsburgh
		vs. Detroit October 13, 1963
		vs. Cleveland October 17, 1965
Onn	11	WOST PUNTS November 12, 1961 vs. Pittsburgh November 13, 1963 vs. Detroit October 17, 1965 vs. Cleveland November 15, 1976 vs. Buffalo November 30, 1962 Los Angeles September 30, 1962 Atlanta September 15, 1974 Buffalo November 15, 1976
Орр.	11	Atlanta September 15, 1974
		Buffalo November 15, 1976
		FEWEST PUNIS
Cowboys	0	vs. Cleveland December 3, 1961
		vs. Detroit September 15, 1968
Opp.	0	vs. Baltimore September 4, 1978 Philadelphia October 22, 1961
opp.	v	*Playoff Game.
		riayon dame.

Individual Single-Game Records

		MOST YARDS GAINED RUSHING		
Cowboys Opp.	206 232	Tony Dorsett vs. Philadelphia Dec. Jimmy Brown, Cleveland Sept.	4, 22,	1977 1963
		MOST CARRIES		
Cowboys Opp.	32 27	Calvin Hill vs. San Francisco Nov. Dick James, Washington Dec. Lydell Mitchell, Baltimore Sept.	17,	1961
		LONGEST RUN FROM SCRIMMAGE		
Cowboys Opp.	84 7 6	Tony Dorsett vs. Philadelphia Dec. O. J. Anderson, St. Louis Sept.	4, 2,	1977 1979
		MOST PASSES ATTEMPTED		
Cowboys Opp.	49 46	Roger Staubach vs. Philadelphia Oct. Bill Wade, Chicago Nov. Sonny Jurgensen, Washington Nov. Tarkenton, (43) Wood (3), Giants Dec. Jim Hart, St. Louis Nov.	18, 13, 15,	1962 1966 1968
		MOST PASSES COMPLETED		
Cowboys	30	Don Meredith vs. San Francisco Nov.	10,	1963
Opp.	28	Don Meredith vs. N. Y. Giants Sept. Bill Wade, Chicago Nov. Kent Nix, Pittsburgh Oct.	18,	1962
		MOST YARDS GAINED PASSING		
Cowboys Opp.	460 466	Don Meredith vs. San Francisco Nov. Bill Wade, Chicago Nov.	10, 18,	1963 1962
		MOST TOUCHDOWN PASSES		
Cowboys Opp.	5 6	Eddie LeBaron vs. Pittsburgh Oct. Don Meredith vs. N. Y. Giants Sept. Don Meredith vs. Philadelphia Oct. Don Meredith vs. Philadelphia Sept. Craig Morton vs. Philadelphia Oct. Craig Morton vs. Houston Dec. Y. A. Tittle, N. Y. Giants Dec.	18, 9, 29, 19, 20,	1966 1966 1968 1969 1970
		LONGEST COMPLETION		
Cowboys	95	Don Meredith to Bob Hayes vs. Washington Nov.	13.	1966
Opp.	94	Norm Snead to Rich Houston, N. Y. Giants Sept.		
		MOST PASSES HAD INTERCEPTED		
Cowboys	5	Eddie LeBaron vs. Philadelphia Sept. Eddie LeBaron vs. St. Louis Nov.	30, 5	1960
Opp.	6	Pete Liske, PhiladelphiaSept.	26,	1971
		MOST PASS RECEPTIONS		
Cowboys Opp.	13 12	Lance Rentzel vs. Washington Nov. J. R. Wilburn, Pittsburgh Oct.	19, 22,	1967 1967

	MC	OST YARDS LOST ATTEMPTING TO PASS
Cowboys Opp.	63 84	Roger Staubach vs. St. Louis Sept. 21, 1969 Greg Landry, Detroit Oct. 6, 1975
		MOST YARDS ON PASS RECEPTIONS
Cowboys Opp.	246 238	Bob Hayes vs. Washington Nov. 13, 1966 Harold Jackson, Los Angeles Oct. 14, 1973
	MOS	ST TOUCHDOWNS ON PASS RECEPTIONS
Cowboys Opp.	4	Bob Hayes vs. Houston Dec. 20, 1970 Harold Jackson, Los Angeles Oct. 14, 1973
		MOST POINTS SCORED
Cowboys	24	Dan Reeves vs. Atlanta Nov. 5, 1967 Bob Hayes vs. Houston Dec. 20, 1970 Calvin Hill vs. Buffalo Sept. 19, 1971 Duane Thomas vs. St. Louis Dec. 18, 1971
Орр.	24	Dick James, Washington Dec. 17, 1961 Harold Jackson, Los Angeles Oct. 14, 1973
		MOST TOUCHDOWNS
Cowboys	4	Dan Reeves vs. Atlanta Nov. 5, 1967 Bob Hayes vs. Houston Dec. 20, 1970 Calvin Hill vs. Buffalo Sept. 19, 1971 Duane Thomas vs. St. Louis Dec. 18, 1971
Орр.	4	Duane Thomas vs. St. Louis Dec. 18, 1971 Dick James, Washington Dec. 17, 1961 Harold Jackson, Los Angeles Oct. 14, 1973
		MOST EXTRA POINTS CONVERTED
Cowboys	8 7	Mike Clark vs. Detroit
Opp.	,	MOST EXTRA POINTS ATTEMPTED
	_	
Cowboys	8	Mike Clark vs. Detroit
Opp.	7	Sam Baker, Cleveland Oct. 16, 1960 Gerry Perry, St. Louis Dec. 9, 1962
		MOST FIELD GOALS MADE
Cowboys	4	Danny Villanueva vs. Cleveland Nov. 24, 1966 Toni Fritsch vs. St. Louis Nov. 12, 1972 Toni Fritsch vs. Los Angeles Sept. 21, 1975
Opp.	4	Ed Khayat, Washington Oct. 9, 1960 Tommy Davis, San Francisco Nov. 20, 1960 Sam Baker, Philadelphia Dec. 5, 1965 Fred Cox. Minnesota Oct. 18, 1970
		Jim Bakken, St. Louis Dec. 18, 1971
		MOST FIELD GOALS ATTEMPTED
Cowboys Opp.	7 7	Mike Clark vs. Chicago Nov. 24, 1968 Sam Baker, Philadelphia Dec. 4, 1965
		LONGEST FIELD GOAL
Cowboys Opp.	54 59	Toni Fritsch vs. New York Giants Sept. 24, 1972 Tony Franklin, Philadelphia Nov. 12, 1979

COWBOYS DEFENSE

Most unassisted tackles 14 — Lee Roy Jordan vs. Phil. Oct. 28, 197 Most assisted tackles 15 — Jerry Tubbs vs. Chicago Nov. 27, 196	
Most tackles, combined 21 — Lee Roy Jordan vs. Phil. Oct. 28, 197	
Most interceptions 3 — Herb Adderley vs. Phil. Sept. 26, 197	
Lee Roy Jordan vs. Cinn. Nov. 4, 197	73
Most yds. gn. ret. int. 121 — Mike Gaechter vs.	
Washington (two) Nov. 3, 196	ンゴ
Longest ret. of int. pass 100 - Mike Gaechter vs. Phil Oct. 14, 196	52
Most kickoff returns 8 — Mel Renfro vs. Green Bay Nov. 29, 196	54
Most yds. KO rets 168 — Mel Renfro vs.	
Washington (4 returns) . Nov. 22, 196	54
Longest KO ret 101 — Amos Marsh vs. Phil Oct. 14, 196	
lke Thomas vs. N.Y. Jets . Dec. 4, 197	/1
Most punt returns 9 — Butch Johnson vs. Buffalo Nov. 15, 197	
Longest punt return 98 — Dennis Morgan vs. St. LOct. 13, 197	/4
Most yds. punt returns *141 — Bob Hayes vs.	
Cleveland (3 returns) Dec. 24, 196	57
122 — Bob Hayes vs.	
*Playoff Game. Pittsburgh (3 returns) Dec. 8, 196	58

COWBOYS ATTENDANCE RECORDS

	TOTAL ATTENDANCE						
	Home		Percent	Road	Pre-Season I	Post Season	Grand
Year	Games (No.)	Avg.	Change	Games (No.)	Games (No.)	Games	Total
1960	128,500(6)	21.417	_	214,820(6)	120,284(6)		463,604
1961-	172,000(7)	24.571	+33.9%	251,443(7)	97,584(5)	-	521,027
1962—	152,446(7)	21,778	-11.4%		178,683(5)	_	609,936
1963→	188,727(7)		+23.8%	280,062(7)	214,290(5)	_	683,079
1964-	268,661(7)		+42.3%		207.751(5)	_	832,751
1965—	388,912(7)		+44.8%		199,395(5)	65,569	1,020,266
1966—	473,373(7)	67,625		408,889(7)	238,186(5)	75,504	1,195,952
1967	460,476(7)	65,782	- 2.7%	402,843(7)	278,511(5)	121,647	1,263,477
1968	470.110(7)				97,584(5) 178,683(5) 214,290(5) 207,751(5) 199,395(5) 278,511(5) 300,909(6) 384,095(6) 347,327(6) 347,327(6)	104,458	1,277,103
1969	443,352(7)		- 5.7%	434,477(7)	384,095(6)	100,472	1,362,396
1970—	411.531(7)	58,790	– 7.2%	434,477(7) 398,377(7)	347,327(6)	212,847	1,370,082
1971—	466,220(7)		+13.3%		375,250(6)	196,716	1,454,229
1972-	446,990(7)	63,856	4.1%		474,273(7)	114,343	1,427,458
1973-				423,177(7)		128,815	1,341,016
		61,861	- 3.1% - 13.8%		355,994(6) 284,620(6) 273,567(6) 320,564(6)		1.036.288
1974-	373,435(7)	53,348		3/0,233	273,567(6)	211.095	1,291,029
1975	402,294(7)	57,471	+ 7.7%		320,564(6)	62,436	1.210.565
1976-	412,698(7)		+ 2.6%			201,288	1.362,208
1977—	432,885(7)	61,840	+ 5.0%			206,464	1.450.578
1978—	498,865(8)		+ 0.9%			64,792	1.331.178
1979—	508,965(8)	63,621	+ 0.2%		268,989(5)	1 000 446	22,504,222
Total-	7,533,470(141)	53,429	_	7,594,141(141)	5,509,352(111)	1,866,446	2,507,222

*LARGEST CROWDS

Home 80,259 — Dallas 26, Cleveland 14; Nov. 24, 1966. 76,965 — Dallas 31, St. Louis 17; Dec. 4, 1966. 84,850 — Cleveland 42, Dallas 10; Nov. 2, 1969. 84,728 — Dallas 17, New Orleans 3; Nov. 3, 1968.

SMALLEST CROWDS

Home †10,000 — San Francisco 26, Dallas 14; Nov. 20, 1960. 12,692 — Chicago 34, Dallas 33; Nov. 18, 1962.

A.954 — Dallas 38, Minnesota 13; Aug. 5, 1961 in Sious Falls, S.D. 14,102 — St. Louis 52, Dallas 20; Dec. 9, 1962. *Cowboys-Rams played before 87,381 in pre-season, Aug. 8, 1969 in Los Angeles.†Estimated; no turnstiles in Cotton Bowl in 1960 and 1961.

Cowboys Big Days

RUSHING

(includes all 100-yard days)

```
206-Tony Dorsett vs. Philadelphia, Dec. 4, 1977 (23 carries).
        154—Tony Dorsett vs. St. Louis, Sept. 24, 1978 (21 carries). 153—Calvin Hill vs. San Francisco, Nov. 10, 1974 (32 carries). 152—Tony Dorsett vs. New Orleans, Nov. 19, 1978 (25 carries). 150—Calvin Hill vs. Washington, Nov. 16, 1969 (27 carries).
          149-Tony Dorsett vs. Green Bay, Nov. 12, 1978 (23 carries).
         147—Tony Dorsett vs. Baltimore, Sept. 4, 1978 (15 carries). 145—Tony Dorsett vs. Minnesota, Oct. 7, 1979 (21 carries).
  *143—Duane Thomas vs. San Francisco, Jan. 3, 1971 (27 carries). 141—Tony Dorsett vs. St. Louis, Oct. 9, 1977 (14 carries). 140—Calvin Hill vs. Philadelphia, Oct. 20, 1974 (26 carries).
 138—Calvin Hill vs. New Orleans, Sept. 28, 1969 (23 carries). 137—Don Perkins vs. St. Louis, Oct. 28, 1962 (24 carries). 137—Don Perkins vs. N. Y. Giants, Oct. 11, 1964 (17 carries). *135—Duane Thomas vs. Detroit, Dec. 26, 1970 (30 carries). 134—Duane Thomas vs. Kansas City, Oct. 25, 1970 (20 carries). 133—Don Perkins vs. Green Bay, Oct. 24, 1965 (22 carries). 130—Calvin Hill vs. Chicago, Sept. 16, 1973 (31 carries).
 **Page 1. Sept. 19. Sept. 
      119—Tony Dorsett vs. Cincinnati, Sapt. 30, 1979 (20 carries).
117—Amos Marsh vs. Cleveland, Dec. 2, 1962 (17 carries).
117—Calvin Hill vs. Philadelphia, Sept. 20, 1970 (25 carries).
117—Calvin Hill vs. Atlanta, Oct. 11, 1970 (29 carries).
115—Duane Thomas vs. Houston, Dec. 20, 1970 (17 carries).
114—Duane Thomas vs. N. Y. Jets, Dec. 4, 1971 (14 carries).
112—Duane Thomas vs. N. Y. Jets, Dec. 4, 1971 (14 carries).
        111-Don Perkins vs. Cleveland, Nov. 24, 1966 (23 carries).
      111—Don Perkins vs. Gleveland, Nov. 24, 1966 (23 Carries).
111—Don Perkins vs. Atlanta, Nov. 5, 1967 (21 carries).
111—Calvin Hill vs. Washington, Dec. 9, 1972 (24 carries).
111—Tony Dorsett vs. N.Y. Glants, Sept. 10, 1978 (24 carries).
111—Tony Dorsett vs. St. Louis, Oct. 21, 1979 (20 carries).
110—Calvin Hill vs. Washington, Dec. 9, 1973 (27 carries).
     109-Amos Marsh vs. Washington, Nov. 4, 1962 (10 carries).
109-Don Perkins vs. Washington, Sept. 29, 1963 (25 carries).
109-Calvin Hill vs. New Orleans, Nov. 9, 1969 (13 carries).
108-Don Perkins vs. Minnesota, Sept. 24, 1961 (17 carries).
      108-Dan Reeves vs. Washington, Dec. 11, 1966 (10 carries).
108—Dan Reeves vs. Washington, Dec. 11, 1900 (Coarries).
108—Don Perkins vs. Green Bay, Jan. 1, 1967 (17 carries).
108—Calvin Hill vs. Pittsburgh, Oct. 8, 1972 (23 carries).
108—Robert Newhouse vs. N. Y. Jets, Dec. 21, 1975 (19 carries).
108—Robert Newhouse vs. St. Louis, Sept. 2, 1979 (18 carries).
      108-Tony Dorsett vs Chicago, Sept. 16, 1979 (20 carries).
      108-Tony Dorsett vs. New York, December 2, 1979 (29 carries).
   108—Tony Dorsett vs. New York, December 2, 1979 (29 carries).
104—Duane Thomas vs. Washington, Nov. 22, 1970 (16 carries).
104—Scott Laidlaw vs. Philadelphia, Sept. 12, 1976 (19 carries).
103—Don Perkins vs. Washington, Nov. 17, 1968 (13 carries).
103—Calvin Hill vs. Washington, Oct. 8, 1973 (21 carries).
103—Tony Dorsett vs. Los Angeles, Oct. 14, 1979 (24 carries).
102—Walt Garrison vs. N. Y. Giants, Oct. 27, 1969 (16 carries).
101—Duane Thomas vs. St. Louis, Nov. 7, 1971 (26 carries).
101—Preston Pearson vs. Green Bay, Oct. 19, 1975 (15 carries).
    101—Robert Newhouse vs. Green Bay, Nov. 12, 1978 (18 carries). 100—Calvin Hill vs. Philadelphia, Nov. 19, 1972 (15 carries). 100—Calvin Hill vs. Philadelphia, Oct. 28, 1973 (25 carries).
```

Cowboys Big Days (Cont.)

PASSING

460—Don Meredith vs. San Francisco, Nov. 10, 1963 (30 of 48). 406—Don Meredith vs. Washington, Nov. 13, 1966 (21 of 29). 394—Don Meredith vs. Philadelphia, Nov. 6, 1966 (14 of 24). 358—Don Meredith vs. N. Y. Giants, Sept. 18, 1966 (14 of 24). 349—Craig Morton vs. Houston, Dec. 20, 1970 (13 of 17). 345—Eddie LeBaron vs. Pittsburgh, Sept. 24, 1960 (15 of 28). 339—Roger Staubach vs. Baltimore, Sept. 26, 1976 (22 of 28). 336—Roger Staubach vs. Washington, Dec. 16, 1979 (24 of 42). 326—Don Meredith vs. St. Louis, Dec. 11, 1965 (16 of 30). 314—Roger Staubach vs. Philadelphia, Oct. 26, 1975 (27 of 49). 308—Roger Staubach vs. Philadelphia, November 12, 1979 (17 of 28). 307—Roger Staubach vs. Philadelphia, Oct. 13, 1968 (21 of 38). 303—Roger Staubach vs. Cleveland, Sept. 24, 1979 (21 of 39). 302—Don Meredith vs. Philadelphia, Nov. 17, 1963 (25 of 33).

RECEIVING

246 — Bob Hayes vs. Washington, Nov. 13, 1966 (9 catches).
241 — Frank Clarke vs. Washington, Sept. 16, 1962 (10 catches).
223 — Lance Rentzel vs. Washington, Nov. 19, 1967 (13 catches).
213 — Tony Hill vs. Philadelphia, November 12, 1979 (7 catches).
195 — Bob Hayes vs. N. Y. Giants, Sept. 18, 1966 (6 catches).
190 — Frank Clarke vs. San Francisco, Nov. 10, 1963 (8 catches).
188 — Drew Pearson vs. Detroit, Oct. 6, 1975 (6 catches).
187 — Bob Hayes vs. Houston, Dec. 20, 1970 (6 catches).
177 — Bob Hayes vs. Philadelphia, Oct. 10, 1965 (8 catches).
170 — Bob Hayes vs. Pittsburgh, Oct. 22, 1967 (7 catches).
168 — Frank Clarke vs. N. Y. Giants, Oct. 20, 1963 (4 catches).
161 — Drew Pearson vs. Philadelphia, Sept. 23, 1974 (10 catches).

The Last Time . . .

Punt Returned for TD

BY COWBOYS — Charlie Waters (Jay Saldi block), 17 yards, vs. Philadelphia, Oct. 23, 1977. Golden Richards, 43 yards, vs. Philadelphia, Oct. 26, 1975. BY OPPONENT — Bob Hammond, N.Y. Giants, 68 yards, Sept. 25, 1977.

Kickoff Returned for TD

By COWBOYS — Thomas Henderson, 97 yards, vs. St. Louis, Sept. 28, 1975. BY OPPONENT — Roy Green, St. Louis, 106 yards, October 21, 1979. (Playoff Game: Vic Washington, San Francisco, 97 yards, Dec. 23, 1972).

Intercepted Pass Returned for TD

BY COWBOYS — *Thomas Henderson, 68 yards, vs. Los Angeles, Jan. 7, 1979. (Regular season — Thomas Henderson, 77 yards vs. Tampa Bay, Oct. 2, 1977. BY OPPONENT — Thom Darden, Cleveland, 39 yards, Sept. 24, 1979.

Shutout Scored

BY COWBOYS — Dallas 38, Baltimore 0, Sept. 4, 1978. **BY OPPONENT** — St. Louis 38, Dallas 0, Nov. 16, 1970.

Fumble Returned for TD

BY COWBOYS — Benny Barnes 33 yards vs. Minnesota, October 7, 1979. BY OPPONENT — Charlie Davis, St. Louis, 35 yards, Oct. 9, 1977.

PAT Unsuccessful

BY COWBOYS — Rafael Septien vs. Los Angeles, Oct. 14, 1979. BY OPPONENT — Toni Fritsch, Houston, Nov. 22, 1979.

Punt Blocked

BY COWBOYS — Jay Saldi vs. Philadelphia, Oct. 23, 19//.
BY OPPONENT — John Thaxton, St. Louis, Sept. 24, 1978.

*Playoff game.

Cowboys Longest Plays

LONG RUNS FROM SCRIMMAGE

```
LONG RUNS FROM SCRIMM
84—Tony Dorsett vs. Philadelphia, Dzc. 4, 1977 (TD).
77—Tony Dorsett vs. S. Louis, Oct. 9, 1977 (TD).
73—Amos Bullocks vs. Chicago, Nov. 18, 1962 (TD).
71—Amos Marsh vs. New York, Oct. 15, 1961.
70—Amos Marsh vs. Washington, Nov. 4, 1962.
68—Les Shy vs. Philadelphia, Oct. 9, 1966.
67—Dan Reeves vs. Washington, Dec. 11, 1966 (TD).
64—Jim Stiger vs. Washington, Nov. 22, 1964.
63—Tony Dorsett vs. New Orleans, Nov. 19, 1978.
59—Don Perkins vs. Pittsburgh, Sept. 27, 1964.
59—Scott Laidlaw vs. Washington, Nov. 23, 1978.
56—Frank Clarke vs. New Orleans, Nov. 12, 1967.
 56—Frank Clarke vs. New Orleans, Nov. 12, 1967.
56—Duane Thomas vs. New England, Oct. 24, 1971 (TD).
55—Calvin Hill vs. New Orleans, Nov. 9, 1969.
```

LONG FORWARD PASSES

```
95—Don Meredith to Bob Hayes vs. Washington, Nov. 13, 1966 (TD).
91—Roger Staubach to Tony Dorsett vs. Baltimore, Sept. 4, 1978 (TD).
89—Craig Morton to Bob Hayes vs. Kansas City, Oct. 25, 1970 (TD).
86—Don Meredith to Bob Hayes vs. Cleveland, Dec. 24, 1967 (TD).
86—Craig Morton to Lance Rentzel vs. Philadelphia, Nov. 1, 1970 (TD).
85—Eddie LeBaron to Amos Marsh vs. Los Angeles, Sept. 30, 1962 (TD).
85—Roger Staubach to Bob Hayes vs. N. Y. Giants, Dec. 12, 1971 (TD).
84—Don Meredith to Pete Gent vs. Pittsburgh, Oct. 30, 1966 (TD).
```

```
LONG PUNTS
84—Ron Widby vs. New Orleans, Nov. 3, 1968.
75—Billy Lothridge vs. New York, Oct. 11, 1964.
75—Sam Baker vs. Los Angeles, Sept. 30, 1962.
73—Danny White vs. Los Angeles, Oct. 14, 1979.
71—Billy Lothridge vs. St. Louis, Sept. 12, 1964.
71—Sam Baker vs. New York, Dec. 16, 1962.
```

LONG PUNT RETURNS

```
98—Dennis Morgan vs. St. Louis, Oct. 13, 1974 (TD).
90—Bob Hayes vs. Pittsburgh, Dec. 8, 1968 (TD).
69—Bob Hayes vs. St. Louis, Nov. 23, 1967 (TD).
69—Mel Renfro vs. Green Bay, Nov. 29, 1964 (TD).
*68—Bob Hayes vs. Cleveland, Dec. 24, 1967.
63—Bob Hayes vs. New York, Dec. 15, 1968 (TD).
*63—Golden Richards vs. Minnesota, Dec. 30, 1973 (TD).
    55—Butch Johnson vs. Philadelphia, Dec. 5, 1976.
51—Mel Renfro vs. Cleveland, Oct. 4, 1964.
50—Bob Hayes vs. Washington, Nov. 16, 1969.
```

LONG KICKOFF RETURNS

LONG INTERCEPTION RETURNS

```
101—Amos Marsh vs. Philadelphia, Oct. 14, 1962 (TD).
101—Ike Thomas vs. New York Jets, Dec. 4, 1971 (TD).
100—Mark Washington vs. Washington, Nov. 22, 1970 (TD).
100—Mel Renfro vs. San Francisco, Nov. 7, 1965 (TD).
97—Thomas Henderson vs. St. Louis, Sept. 28, 1975 (TD).
89—Ike Thomas vs. Los Angeles, Nov. 25, 1971 (TD).
87—Mel Renfro vs. Pittsburgh, Oct. 30, 1966 (TD).
```

100-Mike Gaechter vs. Philadelphia, Oct. 14, 1962 (TD).

90—Mel Renfro vs. St. Louis, Oct. 4, 1965 (TD). 86—Mike Gaechter vs. Washington, Nov. 3, 1963.

LONG FUMBLE RETURNS

97—Chuck Howley vs. Atlanta, Oct. 2, 1966 (TD), 84—Don Bishop vs. St. Louis, Oct. 28, 1962 (TD), 63—Jim Ridlon vs. Philadelphia, Dec. 6, 1964 (TD).

LONG RETURNS OF FIELD-GOAL ATTEMPTS

94—Jerry Norton vs. St. Louis, Dec. 9, 1962 (TD). 60—Mike Gaechter vs. Washington, Nov. 28, 1965 (TD). 60-Obert Logan vs. New York, Dec. 19, 1965 (TD).

Miscellaneous Records

INDIVI	DUAL
Most Consecutive I 12 — Roger Staubach (last 11 vs. one vs. N.Y. Giants, Sept. 10,	Baltimore, Sept. 4, 1978, and first 1978).
Most Consecutive Passe 166 — Don Meredith (began vs. Phila ended vs. St. Louis, Oct. 16 Most Consecutive G	delphia, Dec. 5, 1965, , 1966).
6 — Tony Dorsett in 1977.	allies Rusii for TD
Most Consecutive Ga 7 — Frank Clarke (final game of 1 Bob Hayes (final three games first four games in 1966).	961 season, first six games in '62). of 1965 season,
Most Consecutive Ga 5 — Don Bishop in 1961.	mes intercept Pass
Most Consec 99 — Mike Clark (last 17 in 1969, a Most Consecutive Games	all 35 in 1970 and all 47 in 1971). at Least One Pass Catch
58 — Drew Pearson (final three ga 1976 and 1977, first 13 game Dec. 3, 1978).	ames of 1974 season, all of 1975, es of 1978; ended vs. New England,
Most Consecutive 10 — Mike Clark (final nine games of first game in 1970).	f 1969 season,
Toni Fritsch, twice (final seve first three games in 1973; Most Consecutive	first 10 games in 1975).
196 — Bob Lilly (from 1961 through	1974).
TEA	M
Most Consecutive Ga 28 — Every game in 1962 and 1963	•
Most Consect 162 — 1969, 1970, 1971, 1972, 1973	cutive PATs 3.
Most Consecutive Games 3 — 1973, 1974, 1975, 1976 and	Without Losing Fumble 1977.
PAT Re	
21 of 23 in 1960 — last 17 straight. 29 of 29 in 1961 — all 29. 50 of 51 in 1962 — first 33, last 17. 38 of 40 in 1963 — first 32. 28 of 30 in 1964 — last 23.	36 of 36 in 1972 — all 36. 45 of 46 in 1973 — first 24, last 21.
38 of 40 in 1963 — first 32.	37 of 38 in 1974 — first 4, last 33.
3/ of 38 in 1965 — last 24.	38 of 40 in 1975 — last 34.
56 of 56 in 1966 — all 56.	34 of 34 in 1976 — all 34.
41 of 44 in 1967 — first 8, last 1.	39 of 41 in 1977 — first 14, last 16.
43 of 44 in 1969 — first 26, last 17.	46 of 48 in 1978 —
41 of 44 in 1967 — first 8, last 1. 54 of 54 in 1968 — all 54. 43 of 44 in 1969 — first 26, last 17. 35 of 35 in 1970 — all 35. 50 of 50 in 1971 — all 50.	first 8, last one. 40 of 45 in 1979 —

first one, last 26.

Largest Margin of Defeat

- 41 points, (48-7) vs. Cleveland, 1960
 41 points, (54-13) vs. Minnesota. 1970
 - . 38 points, (45-7) vs. Baltimore, 1960
- 38 points, (38-0) vs. St. Louis, 1970 5. 36 points, (43-7) vs. Philadelphia, 1961
- 36 points, (43-7) vs. Philadelphia, 1961
 34 points, (41-7) vs. Green Bay, 1960
- 7. 32 points, (52-20) vs. St. Louis, 1962
- 32 points, (35-3) vs. Baltimore, 1965 (PLAYOFF BOWL GAME) 32 points, (42-10) vs. Cleveland, 1969
- 32 points, (42-10) vs. Cleveland, 1969 10. 31 points, (31-0) vs. Los Angeles, 1969 (PLAYOFF BOWL GAME)
- 11. 30 points, (37-7) vs. Pittsburgh, 1961

Largest Margin of Victory

- 1. 49 points, (56-7) vs. Philadelphia, 1966
- 2. 46 points, (59-13) vs. Detroit, 1968
- 3. 45 points, (52-7) vs. NY Giants, 1966
- 42 points, (52-10) vs. Houston, 1970
 42 points, (52-10) vs. NY Jets, 1971
- 6. 38 points, (52-14) vs. Cleveland, 1967 (Eastern Conference Championship Game)
- 38 points, (38-0) vs. Baltimore, 1978
- 8. 37 points, (40-3) vs. New Orleans, 1973
- 37 points, (37-0) vs. Detroit, 1977
- 10. 35 points, (49-14) vs. Philadelphia, 1969 35 points, (42-7) vs. Philadelphia, 1971
 - 35 points, (45-10) vs. St. Louis, 1973
- 13. 34 points, (34-0) vs. Washington, 1970

"TEAM ON A TIGHTROPE"

The Dallas Cowboys 1979 highlight film, "Team on a Tightrope," is available free of charge to groups wishing to show it. The 30-minute, 16mm sound and color movie, which traces the Cowboys '79 season from training camp to the NFL Eastern Division championship, is sponsored by Braniff International and produced by NFL Films. It is narrated by John Facenda. To reserve a copy of the film, call Braniff at 214/574-7595 or the Cowboys Executive Offices at 214/369-8000.

PLAYOFF RECORDS

THURMAN E

NFC TITLE GAME 1/7/79

Cowboys Playoff Records

		MOST POINTS
Cowbovs	52	‡vs. Cleveland (52-14) December 24, 1967
Opp.	38	Cleveland (38-14) December 28, 1969 ‡vs. Cleveland (52-14) December 24, 1967
Combined	66	‡vs. Cleveland (52-14) December 24, 1967
		*vs. Pittsburgh (35-31)
		MOST FIRST DOWNS
Cowboys	26	vs. Atlanta December 30, 1978
Opp.	22	Baltimore January 9, 1966
		Cleveland December 28, 1969
	_	FEWEST FIRST DOWNS
Cowboys	8	vs. Washington December 31, 1972 Detroit December 26, 1970
Opp.	7	
_		MOST FIRST DOWNS RUSHING
Cowboys	16	†vs. San Francisco January 3, 1971
Opp.	14	Baltimore January 9, 1966 Minnesota December 30, 1973
		FEWEST FIRST DOWNS RUSHING
	_	
Cowboys	2	vs. Minnesota January 5, 1969 Los Angeles January 4, 1976
Орр.	1	MOST FIRST DOWNS PASSING
		vs. San Francisco December 23, 1972
Cowboys	15	vs. Los Angeles January 4, 1976
Opp.	17	Cleveland December 28, 1969
Орр.		FEWEST FIRST DOWNS PASSING
Cowboys	3	vs. Detroit
COMPOSS	•	vs. Washington December 31, 1972
Opp.	1	*Denver January 15, 1978
• •		MOST FIRST DOWNS BY PENALTIES
Cowbovs	2	vs. Cleveland December 24, 1967
		vs. Minnesota January 5, 1969
		vs. Cleveland December 28, 1969
		vs. San Francisco December 23, 1972
		vs. Washington December 31, 1972 vs. Minnesota January 1, 1978
		vs. Atlanta December 30, 1978
		vs. Los Angeles January 7, 1979
Opp.	4	Baltimore January 17, 1971
TPP.	-	MOST NET YARDS TOTAL OFFENSE
Cowbovs	441	vs. Los AngelesJanuary 4, 1976
Opp.	367	by Green Bay January 1, 1967
		FEWEST NET YARDS TOTAL OFFENSE
Cowbovs	153	vs. Minnesota December 30, 1973
Opp.	118	Los Angeles January 4, 1976
· F F -		MOST NET YARDS RUSHING
Cowboys	252	vs. Miami January 16, 1972
Opp.	203	Minnesota December 30, 1973
- 66.		

PLAYOFF RECORDS (Cont.)

		FEWEST NET YARDS RUSHING	
Cowbovs	45	vs. BaltimoreJanuary 9, 19	966
Opp.	22	Los Angeles January 4, 19	
OPP.		MOST NET YARDS PASSING	
Cowboys	301	vs. MinnesotaJanuary 5, 19	969
Opp.	291	Pittsburgh January 21, 19	979
орр.		FEWEST NET YARDS PASSING	
Cowboys	38	vs. Detroit	חדמ
Opp.	52	Atlanta December 30, 19	270
Орр.	52	MOST GROSS YARDS PASSING	,,,
Cowboys	330	vs. MinnesotaJanuary 5, 19	060
Opp.	318	Pittsburgh January 21, 19	703
Opp.	310	MOST YARDS LOST ATT. TO PASS	,,,
Cowbovs	52	vs. PittsburghJanuary 21, 19	270
Opp.	76	Green Bay January 1, 19	267
Орр.	76		,0,
Compose	0	MOST TIMES TACKLING PASSER	67
Cowboys	8 7	vs. Green Bay December 31, 19 Los Angeles December 23, 19	70/
Opp.	,	Pittsburgh January 18, 19	276
			,,,
Cowbovs	4	MOST INTERCEPTIONS vs. Cleveland	268
COMPOS	4	vs. Minnesota December 30, 19	373
Opp.	5	Los Angeles January 7, 19	779
орр.	·	MOST FUMBLES	
Cowboys	6	vs. Atlanta	978
00.1.50,0	•	vs. Denver January 15, 19	78
Opp.	5	Baltimore January 17, 19	971
• •		San Francisco	72
		Minnesota January 1, 19	978
		MOST FUMBLES LOST	
Cowboys	3	vs. Atlanta	978
_		vs. San FranciscoDecember 23, 19	972
Opp.	4		971
		Denver January 15, 19	978
		MOST PENALTIES	
Cowboys	12	*vs. Denver January 15, 19	978
Opp.	8	Los Angeles December 19, 19	376
		Denver January 15, 19	3/8
	_	FEWEST PENALTIES	
Cowboys	2	vs. Cleveland December 24, 19	367
		vs. Minnesota January 5, 19	
			970
		vs. Minnesota December 25, 19 vs. San Francisco January 2, 19	971
		vs. Minnesota December 30, 19	972 973
			976
Opp.	0		970
• •	•		972
			976

PLAYOFF RECORDS (Cont.)

		•1
Cowboys 13	33 *vs. Baltimore	LOST ON PENALTIES January 17, 1971
Opp. 9	. Los Angeles MO	December 19, 1976 ST PUNTS
Орр.	0 vs. Baltimore 8 Green Bay Detroit Minnesota FEW	January 9, 1966 December 31, 1967 December 26, 1970 January 1, 1978 EST PUNTS
Cowboys Opp.	2 vs. Cleveland 1 Cleveland	December 24, 1967 December 28, 1969
	Miscellaneous	Individual Records
99 — Roger	Staubach (began Minnesota, Dec. 30	asses Without Interception vs. Minnesota, Dec. 25, 1971, ended , 1973). ve Games Rush for TD
3 — Duane	Thomas (began D	ecember 25, 1971 vs. Minnesota, ended r Super Bowl victory).
3 — Толу	Dorsett (began, D ember 30, 1978 vs	ecember 26, 1977 vs. Chicago, ended
	n Richards (vs. 1 over, January 15, 19	Minnesota, January 1, 1978 and vs. 978).
3 — Mei R	enfro (vs. Detroit,	e Games Intercept Pass December 26, 1970; vs. San Francisco vs. Baltimore, January 17, 1971).
3 — Randy Dec	' Hughes (vs. De ember 30, 1978; a	nd vs. Los Angeles, January 7, 1971). nd vs. Los Angeles, January 7, 1979). nes at Least One Pass Catch
13 Drew	Pearson (began vs tinuing).	Los Angeles, December 23, 1973; still
7 — Toni end	Fritsch (started vs ed after January 18	utive Games Kick FG . San Francisco, December 23, 1972, B, 1976, vs. Pittsburgh). utive Games Played
22 — Jethro Dec	Pugh (started Ja ember 30, 1978 vs	nuary 1, 1967 vs. Green Bay, ended
		ngle Game Records
142 Duana	RUSH	IING YARDS Francisco J January 3, 1971
	MOS	T CARRIES
30 Duane	Thomas vs. Detro	December 26, 1970 FROM SCRIMMAGE
53 — Tony I	Dorsett vs. Los An	geles January 7, 1979 ASS ATTEMPTS
37 — Roger	Staubach vs. Los A	Angeles December 19, 1976 S COMPLETIONS
17 — Roger	Staubach vs. Minn	esota December 28, 1975
Roger	Staubach vs. Deny	ver January 15, 1978 burgh January 21, 1979
MOBGI	Caracani va. i ittat	

PLAYOFF RECORDS (Cont.)

MOST YARDS GAINED PASSING		
246 — Roger Staubach vs. Minnesota December MOST TOUCHDOWN PASSES	28,	1975
4 — Roger Staubach vs. Los Angeles January LONGEST COMPLETION	4,	1976
186 yards — Don Meredith to Bob Haves		
‡86 yards — Don Meredith to Bob Hayes vs. Cleveland (TD) MOST PASSES HAD INTERCEPTED	24,	1967
4 Roger Staubach vs. Minnesota December MOST PASS RECEPTIONS	30,	1973
7 — Billy Parks vs. San Francisco December	23	1972
Preston Pearson vs. Los Angeles January	Δ,	1976
MOST YARDS LOST ATT. TO PASS	٠,	-5,0
E2 Pager Staubach us Ditteburgh January	21	1070
52 — Roger Staubach vs. Pittsburgh January	ZI,	19/3
MOST QUARTERBACK SACKS	22	1072
7 — Roger Staubach vs. Los Angeles December	23,	1076
Roger Staubach vs. Pittsburgh January	10,	19/0
MOST YARDS ON PASS RECEPTIONS	~4	1007
144 — Bob Hayes vs. Cleveland December	24,	1967
MOST TOUCHDOWNS ON PASS RECEPTIONS	_	
† 3 — Preston Pearson vs. Los Angeles January	4,	1976
MOST TOUCHDOWNS SCORED		
3 — Craig Baynham vs. Cleveland December Preston Pearson vs. Los Angeles	24,	1967
† Preston Pearson vs. Los AngelesJanuary	4,	1976
MOST POINTS SCORED 18 — Craig Baynham vs. Cleveland December		
18 — Craig Baynham vs. Cleveland December	24,	1967
Preston Pearson vs. Los Angeles January	4,	1976
13 — Toni Fritsch vs. Los Angeles (kicker) January	4,	1976
Efren Herrera vs. Chicago (kicker) December	26,	1977
MOST EXTRA-POINTS ATTEMPTED		
‡ 7 — Danny Villanueva vs. Cleveland December	24.	1967
MOST EXTRA-POINTS CONVERTED	,	
‡ 7 — Danny Villanueva vs. Cleveland December	24	1967
MOST FIELD GOALS ATTEMPTED	۰.,	150,
* 5 — Efren Herrera vs. DenverJanuary	15	1072
5 Liter Herrera VS. Deriver	13,	1970
MOST FIELD GOALS MADE	00	1070
‡ 3 — Toni Fritsch vs. San Francisco December	23,	1972
Toni Fritsch vs. Los Angeles January ‡ Efren Herrera vs. Chicago December	4,	19/0
Erren Herrera vs. Chicago December	26,	19//
LONGEST FIELD GOAL MADE		
48 yards — Rafael Septien vs. Atlanta December	30,	1978
MOST INTERCEPTIONS		
3 — Charlie Waters vs. Chicago December	26,	1977
LONGEST INTERCEPTION RETURN		
†68 yards — Thomas Henderson vs.		
†68 yards — Thomas Henderson vs. Los Angeles (TD)	7,	1979
LONGEST KICKOFF RETURN		
48 vards — Thomas Henderson vs. Pittsburgh January	18,	1976
LONGEST PUNT RETURN	•	
LONGEST PUNT RETURN 68 yards — Bob Hayes vs. Cleveland December	24.	1967

Cowboys Big Days/Playoffs

100 YARD RUSHING GAMES		
143 yards — Duane Thomas vs. San Francisco	3	1971
135 yards - Duane Thomas vs. Detroit December	26.	1970
125 yards — Calvin Hill vs. San FranciscoDecember	23,	1972
108 yards — Don Perkins vs. Green Bay	1,	1967 1979
101 yards — Iony Dorsett vs. Los AngelesJanuary	7,	1979
PASSING		
246 yards — Roger Staubach vs. Minnesota December 243 yards — Don Meredith vs. Minnesota January 238 yards — Don Meredith vs. Green Bay January 228 yards — Roger Staubach vs. Pittsburgh January 220 yards — Roger Staubach vs. Los Angeles January 212 yards — Don Meredith vs. Cleveland December 204 yards — Roger Staubach vs. Pittsburgh January 205 yards — Roger Staubach vs. Pittsburgh January	28,	1975
238 yards — Don Meredith vs. Green Ray	ာ, 1	1969
228 yards — Roger Staubach vs. Pittsburgh	21'	1970
220 yards - Roger Staubach vs. Los Angeles January	4.	1976
212 yards - Don Meredith vs. ClevelandDecember	24,	1967
204 yards — Roger Staubach vs. Pittsburgh January	18,	1976
RECEIVING		
144 yards — Bob Hayes vs. Cleveland	24,	1967
130 yards — Billy Parks vs. San Francisco	23,	19/2
102 yards — Frank Clarke vs. Green Ray	7	1967
144 yards — Bob Hayes vs. Cleveland December 136 yards — Billy Parks vs. San Francisco December 123 yards — Preston Pearson vs. Los Angeles January 102 yards — Frank Clarke vs. Green Bay January 91 yards — Drew Pearson vs. Minnesota December	28.	1975
_		
Cowboys Longest Plays/Playoffs		
LONG RUNS FROM SCRIMMAGE	_	
53 yards — Tony Dorsett vs. Los Angeles	7,	1979
48 yards — Calvin Hill vs. San Francisco December	23,	1972
29 yards — Roger Staubach vs. Washington December	31,	1972
26 yards — Tony Dorsett vs. Fittsburgh	30,	19/9
24 yards — Don Perkins vs. Cleveland December	24	1967
23 yards - Don Perkins vs. Green Bay (TD) January	-i.	1967
23 yards - Duane Thomas vs. Miami January	16,	1972
22 yards - Tony Dorsett vs. Chicago (TD) December	26,	1977
48 yards — Calvin Hill vs. San Francisco		.
85 yards — Don Meredith to Bob Hayes vs. Cleveland (1D) December 83 yards — Roger Staubach to Drew Pearson	24,	1967
vs. Los Angeles (TD)	23	1072
68 yards - Don Meredith to Frank Clarke vs. Green Bay (TD) . January	1.	1967
vs. Los Angeles (TD)	5,	1969
50 yards — Roger Staubach to Drew Pearson		
50 yards — Roger Staubach to Drew Pearson vs. Minnesota (TD)	28,	1975
LONG PUNT RETURNS	15,	1978
69 yarde — Rob Haves vs. Cleveland December	24	105-
63 yards — Golden Richards vs. Minnesota (TD) December	30,	196/
44 yards — Butch Johnson vs. Los AngelesDecember	19	1975
24 yards — Charlie Waters vs. Minnesota December	25.	1971
68 yards — Bob Hayes vs. Cleveland	,	-5,1
-48 yards — Thomas Henderson vs. Pittsburgh January 34 yards — Cliff Harris vs. Minnesota December 33 yards — Cliff Harris vs. San Francisco December 30 yards — Mel Renfro vs. Green Bay January 30 yards — Richmond Flowers vs. Los Angeles January 30 yards — Ron Springs vs. Los Angeles December	18,	1976
34 yards — Cliff Harris vs. MinnesotaDecember	30,	1973
33 yards — Cliff Harris vs. San FranciscoDecember	23,	1972
30 yards — Mei Reniro Vs. Green Day	1,	1967
30 yards — Ron Springs vs. Los Angeles December	3ñ,	1970
LONG INTERCEPTION RETURNS	-0,	13/3
68 yards - Thomas Henderson vs. Los Angeles (TD) January	7.	1979
60 yards - Cornell Green vs. Cleveland (TD)December	24,	1967
41 yards — Chuck Howley vs. Miami	16,	1972
68 yards — Thomas Henderson vs. Los Angeles (TD) . January 60 yards — Cornell Green vs. Cleveland (TD) . December 41 yards — Chuck Howley vs. Miami . January 30 yards — Cliff Harris vs. Minnesota . December 27 yards — Mark Washington vs. Denver . January 26 yards — Chuck Howley vs. Minnesota . December	25,	1971
26 yards — Chuck Howley vs. Minnesota	15,	19/8
LONG FUMBLE RETURNS	20,	19/1
21 vards — Pandy Hughes ve Denver	15	1070
20 vards - Charlie Waters vs. Detroit	26	1970
21 yards — Randy Hughes vs. Denver January 20 yards — Charlie Waters vs. Detroit December 15 yards — D. D. Lewis vs. Chicago December	2ĕ.	1977
* — Super Bowl Record † — NFC Championship Game R	000-	· ·
‡ — NFC Divisional Playoff Game Record	acu!	u
+ — INFO DIVISIONAL FLAYOR GAING RECORD		






Cowboys All-Time Results

All-Time Regular Season Record: 172-104-6
Playoff Record: 16-13
*—Designates Home Games

	Home dames
1960 (0-11-1)	1963 (4-10)
Tom Landry, Head Coach L *28 Pittsburgh (30,000)35 L *25 Philadelphia (18,500)27 L 14 Washington (21,142)26 L *7 Cleveland (28,500)48 L 10 St. Louis (23,128)12 L *7 Baltimore (25,500)45 L *13 Los Angeles (16,000)38 L 7 Green Bay (32,294)41 L *14 San Francisco (10,000) .26 L 7 Chicago (39,951)17 T 31 New York (55,033)31 L 14 Detroit (43,272)23 177	Tom Landry, Head Coach L *7 St. Louis (36,432) 34 L *24 Cleveland (28,710) 41 L 17 Washington (40,101) 21 L 21 Philadelphia (60,671) 24 W *17 Detroit (27,264) 14 L 21 New York (62,889) 37 L 21 Pittsburgh (19,047) 27 W *35 Washington (18,838) 20 L 24 San Francisco (29,563) 31 W *27 Philadelphia (23,694) 20 L 17 Cleveland (55,096) 27 L *27 New York (29,553) 34 L *19 Pittsburgh (24,136) 24 W 28 St. Louis (12,695) 24 305
1961 (4-9-1)	1964 (5-8-1)
	Tom Landry, Head Coach
Tom Landry, Head Coach W *27 Pittsburgh (23,500) 24 W *21 Minnesota (20,500) 7 L 7 Cleveland (43,638) 25 W 28 Minnesota (33,070) 0 L *10 New York (41,500) 31 L *7 Philadelphia (25,000) 43 W 17 New York (60,254) 16 L *17 St. Louis (20,500) 31 L 7 Pittsburgh (17,519) 37 T *28 Washington (17,500) 28 L 13 Philadelphia (60,127) 35 L *17 Cleveland (23,500) 38 L 13 St. Louis (15,384) 31 L 24 Washington (21,451) 34 236	L * 6 St. Louis (36,605) 16 W *24 Washington (25,158) 18 L 17 Pittsburgh (35,594) 23 L 6 Cleveland (72,062) 27 T *13 New York (33,324) 13 L *16 Cleveland (37,456) 20 W 31 St. Louis (28,253) 13 W 24 Chicago (47,527) 10 W 31 New York (63,031) 21 L *14 Philadelphia (55,972) 17 L 16 Washington (49,219) 28 L *21 Green Bay (44,975) 45 L 14 Philadelphia (50,671) 24 W *17 Pittsburgh (35,271) 14 250
	_ 1965 (7-7)
1962 (5-8-1) Tom Landry, Head Coach 7 *35 Washington (15,730)35 L *28 Pittsburgh (19,478)30 W 27 Los Angeles (26,907)17 L 10 Cleveland (44,040)19 W *41 Philadelphia (18,645)19 W *24 St. Louis (16,027)28 W 38 Washington (49,888)10 L *10 New York (45,668)41 L *33 Chicago (12,692)34 L 14 Philadelphia (58,070)28 W *45 Cleveland (24,226)21 L 20 St. Louis (14,102)52 L 31 New York (62,694)41 398	Tom Landry, Head Coach W *31 New York (59.366) 2 W *27 Washington (61.577) 7 L 13 St. Louis (32,034) 20 L *24 Philadelphia (56,249) 35 L 17 Cleveland (80,451) 23 L 3 Green Bay (48,311) 13 L 13 Pittsburgh (37,804) 22 W *39 San Francisco (39,677) 31 W *24 Pittsburgh (57,293) 17 L *17 Cleveland (76,251) 24 L 31 Washington (50,205) 34 W 21 Philadelphia (54,714) 19 W *27 St. Louis (38,499) 13 W *38 New York (62,871) 20 325 PLAYOFF BOWL GAME (Miaml) L 3 Baltimore (65,569) 35

1966 (10-3-1)	_ 1969 (11-2-1)
Tom Landry, Head Coach W *52 New York (60,010) 7 W *28 Minnesota (64,116) 17 W 47 Atlanta (56,990) 14 W *56 Philadelphia (69,372) 7 T 10 St. Louis (50,673) 10 L 21 Cleveland (84,721) 30 W *52 Pittsburgh (58,453) 21 L 23 Philadelphia (60,658) 24 W 31 Washington (50,927) 30 W 20 Pittsburgh (42,185) 7 W *26 Cleveland (80,259) 14 W *31 St. Louis (76,965) 17 L *31 Washington (64,198) 34 W 17 New York (62,735) 7 445	Tom Landry, Head Coach W *24 St. Louis (62.134) 3
W *28 Minnesota (64,116)17 W 47 Atlanta (56,990)14	W 21 New Orleans (79.567) 17 W 38 Philadelphia (60.658) 7 W 24 Atlanta (54,833) 17 W *49 Philadelphia (71,509) 14 W *25 New York (58,964) 3 L 10 Cleveland (84,850) 42 W *33 New Orleans (68,282) 17 W 41 Washington (50,474) 28 L 23 Los Angeles (79,105) 24 T *24 San Francisco (62,348) 24 W 10 Pittsburgh (24,990) 7 W *27 Baltimore (63,191) 10
W *56 Philadelphia (69,372) 7 T 10 St. Louis (50,673) 10 L 21 Cleveland (84,721) 30 W *52 Pittsburgh (58,453) 21 L 23 Philadelphia (60,658) 24 W 31 Washington (50,927) 30 W 20 Pittsburgh (42,185) 7 W *26 Cleveland (80,259) 14 W *31 St. Louis (76,965) 17	W 24 Atlanta (54,833) 17 W *49 Philadelphia (71,509)
L 21 Cleveland (84,721)30	W *25 New York (58,964) 3 L 10 Cleveland (84,850) 42
L 23 Philadelphia (60,658) 24	W *33 New Orleans (68,282)17
W 20 Pittsburgh (42,185) 7	L 23 Los Angeles (79,135) 24
W *26 Cleveland (80,259) 14 W *31 St. Louis (76,965) 17	W 10 Pittsburgh (24,990) 7
L *31 Washington (64,198)34 W 17 New York (62,735) 7	W *20 Washington (56,924)10
445 239	1969 EASTERN CHAMPIONSHIP GAME (Dallas)
1966 CHAMPIONSHIP GAME (Dis.) L 27 Green Bay (75,504) 34	GAME (Dallas) L 14 Cleveland (69,321) 38
1967 (9-5)	L 14 Cleveland (69,321) 38 PLAYOFF BOWL GAME (Miami) L 0 Los Angeles (31,151) 31
	1970 (10-4)
W 21 Cleveland (81,039) 14 W *38 New York (66,209) 24	W 17 Philadelphia (59,728) 7
L *13 Los Angeles (75,229)35 W 17 Washington (50,566) 14	W *28 N.Y. Giants (57,239)10 L 7 St. Louis (50,780)20
W *14 New Orleans (64,128)10	W *13 Atlanta (53,611) 0 L 13 Minnesota (47,900) 54
L 14 Philadelphia (60,740)	W 27 Kansas City (51,158) 16
L *13 Los Angeles (75,229)35 W 17 Washington (50,566)14 W *14 New Orleans (64,128)10 W 24 Pittsburgh (39,641)21 L 14 Philadelphia (60,740)21 W *37 Atlanta (54,751)7 W 27 New Orleans (83,437)10 L *20 Washington (75,538)27 W *46 St. Louis (68,787)21	L 20 N.Y. Giants (62,928) 23
W *46 St. Louis (68,787) 21	W 45 Washington (50,415) 21
L 17 Baltimore (60,238) 23 W *38 Philadelphia (55,834) 17	W *34 Washington (57,936) 0
Tom Landry, Head Coach W 21 Cleveland (81,039) 14 W *38 New York (66,209) 24 L *13 Los Angeles (75,229) 35 W 17 Washington (50,566) 14 W *14 New Orleans (64,128) . 10 W 24 Pittsburgh (39,641) 21 L 14 Philadelphia (60,740) 21 W *37 Atlanta (54,751) 7 W 27 New Orleans (83,437) . 10 L *20 Washington (75,538) 27 W *45 St. Louis (68,787)	L 0 Los Angeles (31,151)31 1970 (10-4) Tom Landry, Head Coach W 17 Philadelphia (59,728) . 7 W *28 N.Y. Giants (57,239)10 L 7 St. Louis (50,780)20 W *13 Atlanta (53,611)
1967 EASTERN CHAMPIONSHIP GAME (Dallas)	299 221 1970 DIVISIONAL PLAYOFF (Dallas) W 5 Detroit (73,167) 0
W 52 Cleveland (70,786)14	1970 NFC CHAMPIONSHIP GAME
1967 CHAMPIONSHIP GAME (Green Bay)	(San Francisco) W 17 San Francisco (59,625) .10 SUPER BOWL V (Miami)
L 17 Green Bay (50,861)21	SUPER BOWL V (Miami) L 13 Baltimore (80,055)16
1968 (12-2)	1071 (11 0)
	Tom Landry, Head Coach W 49 Buffalo (46,206)
W *59 Detroit (61,382) 13 W *28 Cleveland (68,733) 7	W 42 Philadelphia (65,358) 7 L *16 Washington (72,000) 20
W *28 Cleveland (68,733) 7 W 45 Philadelphia (60,858) 13 W 27 St. Louis (48,296) 10 W *34 Philadelphia (72,083) 14 W 20 Minnesota (47,644) 7 L *17 Green Bay (74,604) 28 W 17 New Orleans (84,728) 3 L *21 New York (72,163) 27 W 44 Washington (50,816) 24 W 34 Chicago (46,667) 3 W *29 Washington (66,076) 20	W *20 N. Y. Giants (68,378)13 L 14 New Orleans (83,088)24
W *34 Philadelphia (72,083) . 14 W 20 Minnesota (47,644) . 7	L 14 New Orleans (83,088)
L *17 Green Bay (74,604) 28 W 17 New Orleans (84,728) 3	W *44 New England (65,708) . 21 L 19 Chicago (55,049) . 23 W 16 St. Louis (50,486) 13 W *20 Philadelphia (60,178) . 7 W 13 Washington (53,041) 0 W *28 Los Angeles (66,595) . 21 W *52 N. Y. Jets (66,689) . 10 W 42 N. Y. Giants (62,815) . 14 W *31 St. Louis (66,672) 12 406
L *21 New York (72,163) 27	W 13 Washington (53,041) 0
W 34 Chicago (46,667) 3	W *52 N. Y. Jets (66,689)10 W 42 N. Y. Giants (62,815)14
W *28 Pittsburgh (55,069) . 7	W *31 St. Louis (66,672)12
Tom Landry. Head Coach W *59 Detroit (61,382) 13 W *28 Cleveland (68,733) 7 W 45 Philadelphia (60,858) .13 W 27 St. Louis (48,296) 10 W *34 Philadelphia (72,083) 14 W 20 Minnesota (47,644) 7 L *17 Green Bay (74,604) .28 W 17 New Orleans (84,728) .3 L *21 New York (72,163) 27 W 44 Washington (50,816) 24 W 34 Chicago (46,667) 3 W *29 Washington (66,076) 20 W *28 Pittsburgh (55,069) 7 W 28 New York (62,617) 10 431	1971 DIVISIONAL PLAYOFF
1968 EASTERN CHAMPIONSHIP GAME (Cleveland)	(Minnesota) W 20 Minnesota (49,100) 12 1971 NFC CHAMPIONSHIP GAME
L 20 Cleveland (81,497) 31	l (Pellec)
PLAYOFF BOWL GAME (Miami)	W 14 San Francisco (66 311) 3
W 17 Minnesota (22,961)13	SUPER BOWL VI (New Orleans) W 24 Miami (81,035) 3



Roger Staubach hands off to Duane Thomas in Super Bowl VI.

1972 (10-4)	1974 (8-6)
Tom Landry, Head Coach *28 Philadelphia (55,850) . 6 W 23 N. Y. Giants (62,725) . 14 L 13 Green Bay (47,103) . 16 *17 Pittsburgh (65,682) . 13 W 21 Baltimore (58,992) . 0 L 20 Washington (53,039) . 24 W *28 Detroit (65,378) 24 W *34 San Diego (54,476) 28 W *33 St. Louis (65,218) 24 W 28 Philadelphia (65,720) . 7 L *10 San Francisco (65,124) . 31 W 27 St. Louis (49,797) 6 W *34 Washington (65,136) 24 L *3 N. Y. Giants (64,602) 23 319 1972 DIVISIONAL PLAYOFF	Tom Landry, Head Coach W 24 Atlanta (52,322) . 0 L 10 Philadelphia (64,088) . 13 L • 6 N. Y. Giants (45,841) . 14 L • 21 Minnesota (57,847) . 23 L 28 St. Louis (49,885) . 31 W • 31 Philadelphia (43,586) . 24 W 21 N. Y. Giants (61,918) . 7 W • 17 St. Louis (64,146) . 14 W • 20 San Francisco (50,018) . 14 L 21 Washington (54,395) . 28 W 10 Houston (49,775) . 0 W • 24 Washington (63,243) . 23 W • 41 Cleveland (48,754) . 17 L 23 Oakland (45,850) . 27 297
(San Francisco) W 30 San Francisco (61,214) .28 1972 NFC CHAMPIONSHIP GAME	1975 (10-4)
(Washington)	Tom Landry, Head Coach
L 3 Washington (53,129)26	W *18 Los Angeles (49,091) 7 W *37 St. Louis (52,417) (OT) .31 W 36 Detroit (79,784) 10
Tom Landry, Head Coach W 20 Chicago (55,701) 17 W *40 New Orleans (53,972) 3 W *45 St. Louis (64,815) 10 L 7 Washington (54,314) 14 L 31 Los Angeles (81,428) 37 W *45 N. Y. Giants (64,898) 28 L 16 Philadelphia (65,954) 30 W *38 Cincinnati (58,802) 10 W 23 N. Y. Giants (70,128) 10 W *31 Philadelphia (61,985) 10 L *7 Miami (64,100) 14	W 13 N. Y. Giants (56,511)
W 22 Denver (51,706) 10 W *27 Washington (64,458-f) 7 W 30 St. Louis (43,946) 3 382 203	1975 DIVISIONAL PLAYOFF (Minnesota) W 17 Minnesota (48,341)14
1973 DIVISIONAL PLAYOFF (Dallas)	1975 NFC CHAMPIONSHIP GAME (Los Angeles)
W 27 Los Angeles (64,291)16	W 37 Los Angeles (84,483) 7
1973 NFC CHAMPIONSHIP GAME (Dallas)	SUPER BOWL X (Miami)
1 10 Minnesota (64 524) 27	1 17 Pittsburgh (80 187) 21

1976 (11-3)	1978 (12-4)
1976 (11-3) Tom Landry, Head Coach W *27 Philadelphia (54,052) . 7 W 24 New Orleans (61,413) . 6 W *30 Baltimore (64,237) 27 W 28 Seattle (62,027) 13 W 24 N. Y. Giants (76,042) . 14 L 17 St. Louis (50,317) 21 W *31 Chicago (61,346) 21 W *31 Chicago (61,346) 7 W * 9 N. Y. Giants (58,870) 3 W *17 Buffalo (51,779) 10 L 10 Atlanta (54,992) 17 W *19 St. Louis (62,498) 14 W 26 Philadelphia (55,072) . 7 L *14 Washington (59,916) 27 296	Tom Landry, Head Coach
W *27 Philadelphia (54,052) 7	W °38 Baltimore (64,224) 0 W 34 N.Y. Giants (73,265) 24
W 24 New Orleans (61,413) . 6 W *30 Baltimore (64,237) . 27 W 28 Seattle (62,027) . 13 W 24 N. Y. Giants (76,042) .14 L 17 St. Louis (50,317) . 21 W *31 Chicago (61,346) . 21 W 20 Washington (55,004) . 7 W * 9 N. Y. Giants (58,870) . 3 W *17 Buffalo (51,779) . 10 L 10 Atlanta (54,992) . 17 W *19 St. Louis (62,498) . 14 W 26 Philadelphia (55,072) . 7	
W 28 Seattle (62,027)13	L 14 Los Angeles (65,749)27 W *21 St. Louis (62,760) 12
W 24 N. Y. Giants (76,042) 14	W *21 St. Louis (62,760) 12 L 5 Washington (55,031) 9 W *24 N.Y. Giants (63,420) 3 W 24 St. Louis (48,991) (OT) 21 W *14 Philadelphia (60,525) 7 L *10 Minnesota (61,848) 21 L 16 Miami (69,414) 23 W 42 Green Bay (55,256) 14 W *27 New Orleans (57,920) 7
L 1/ St. Louis (50,31/)21 W *31 Chicago (61,346) 21	W 24 N.Y. Glants (63,420) 3
W 20 Washington (55,004) 7	W 24 St. Louis (48,991) (OT) 21 W *14 Philadelphia (60,525) 7
W * 9 N. Y. Giants (58,870) 3	L *10 Minnesota (61.848) 21 L 16 Miami (69,414) 23 W 42 Green Bay (55,256) 14 W *27 New Orleans (57,920) 7 W *37 Washington (64,905) 10 W *17 New England (63,263) 10
W *17 Buffalo (51,779)10	L 16 Miami (69,414)23
L 10 Atlanta (54,992)17	W *27 New Orleans (57,920)
W 26 Philadelphia (55.072) 7	
L *14 Washington (59,916)27	W *37 Washington (64,905) . 10 W *17 New England (63,263) . 10
296 194	W 31 Philadelphia (64,667)13 W 30 N.Y. Jets (52,532) 7
1976 DIVISIONAL PLAYOFF	384 208
(Dallas)	1978 DIVISIONAL PLAYOFF
L 12 Los Angeles (62,436) 14	(Dallas) W 27 Atlanta (60,338) 20
	1978 NFC CHAMPIONSHIP GAME
1977 (12-2)	(Los Angeles)
1977 (12-2) Tom Landry, Head Coach	W 28 Los Angeles (67,470) 0
W 16 Minnesota (47,678) OT) 10	SUPER BOWL XIII (Miaml) L 31 Pittsburgh (78,656) 35
W *41 N.Y. Giants (64,215)21 W *23 Tampa Bay (55,316) 7	
W *23 Tampa Bay (55,316) 7 W 30 St. Louis (50,129) 24 W *34 Washington (62,115) 16 W 16 Philadelphia (65,507) 10 W *37 Detroit (63,160)	1979 (11-5) Tom Landry, Head Coach
W *34 Washington (62,115)16	W 22 St. Louis (50,855) 21
W 16 Philadelphia (65,507)10	W 21 San Francisco (56,728) .13
W 16 Philadelphia (65,507) .10 W *37 Detroit (63,160) 0 W 24 N.Y. Giants (74,532) .10 L *17 St. Louis (64,038) 24 L 13 Pittsburgh (49,761) 28 W 14 Washington (55,031) 7 W *24 Philadelphia (60,289) .14	1 W 924 Chicago (64 056) 20
W 24 N.T. Glants (74,532)10	L 7 Cleveland (80,123) 26 W *38 Cincinnati (63,179) 13 W 36 Minnesota (47,572) 20
L 13 Pittsburgh (49.761)28	W *38 Cincinnati (63,179) 13 W 36 Minnesota (47,572) 20
W 14 Washington (55,031) 7 W *24 Philadelphia (60,289) 14	W 30 Los Angeles (64,462) 6
W *24 Philadelphia (60,289)14 W 42 San Francisco (55,848) .35	W °22 St. Louis (64,300) 13
W 42 San Francisco (55,848) .35 W *14 Denver (63,752) 6	L 3 Pittsburgh (50,199) 14
345 212	W 16 New York (76,490) 14
1977 DIVISIONAL PLAYOFF	L 20 Washington (55,031) 34
(Dallas)	W 38 Cincinnat (63,179) 13 W 36 Minnesota (47,572) 20 W 30 Los Angeles (64,462) 6 W 22 St. Louis (64,300) 13 L 3 Pittsburgh (50,199) 14 W 16 New York (76,490) 14 L 21 Philadelphia (62,417) 31 L 20 Washington (55,031) 34 L 24 Houston (63,897) 30
W 37 Chicago (62,920) 7	W *28 New York (63,787) 7 W 24 Philadelphia (71,434) 17
1977 NFC CHAMPIONSHIP GAME	W *35 Washington (62,867) . 34
(Dallas) W 23 Minnesota (61,968) 6	371 313
SUPER BOWL XII (New Orleans)	1979 DIVISIONAL PLAYOFF (Dallas)
W 27 Denver (76,400) 10	L *19 Los Angeles (64,792) 21
_	_
Cow	boys
	DOYS
All-Time Dre-	Season Results
An Time Fie-	Jedson Results
1960 (1-5)	1962 (0-5)
Dal. Opp.	Dal. Opp. 7 Green Bay (54,500) @ Dallas 31 24 Detroit (77,683) @ Cleveland 35 10 Baltimore (14,000) @ Roanoke 24 7 S. F. (20,000) @ Sacramento 26
10 San Francisco (22,000) @ Seattle 16 13 St. Louis (14,000) @ San Antonio 20 10 Baltimore (40,000) @ Dallas 14 14 New York (10,663) @ Louisville 3	7 Green Bay (54,500) @ Dallas 31 24 Detroit (77,683) @ Cleveland 35
10 Baltimore (40,000) @ Dallas 14	10 Baltimore (14,000) @ Roanoke 24
14 New York (10,663) @ Louisville 3	7 S. F. (20,000) @ Sacramento 26
14 New York (10,663) @ Louisville 3 14 Los Angeles (13,500) @ Pendleton 49 23 Green Bay (20,121) @ Minn. 28	26 Minnesota (12,500) @ Atlanta 45
1961 (2.3)	1963 (3-2)
38 Minnesota (4.954) @ Slouy Falls 13	17 Los Angeles (70 675) @ 1 A 14
7 Green Bay (30,000) @ Dallas 30 10 N. Y. (21,500) @ Albuquerque 28	10 Green Bay (53,121) @ Dallas 31 17 Los Angeles (29,349) @ Portland 20
10 N. Y. (21,500) @ Albuquerque 28	17 Los Angeles (29,349) @ Portland 20 37 S. F. (9,927) @ Bakersfield 24
35 Baltimore (19,000) @ Norman 24 10 S. F. (22,130) @ Sacramento 24	10 Green Bay (53,121) @ Dallas 31 17 Los Angeles (29,349) @ Portland 20 37 S. F. (9,927) @ Bakersfield 24 27 Detroit (51,218) @ New Orleans 17
-	

ALL-TIME PRE-SEASON RESULTS (Cont.)

1964 (1-4)	1972 (6-1)
Dal. Opp. 6 Los Angeles (57,450) @ L. A. 17 34 S. F. (24,679) @ Portland 23 16 Los Angeles (30,565) @ Portland 25 3 Green Bay (60,057) @ Dallas 35 6 Chicago (35,000) @ New Orleans 21 1965 (2-3)	Dal. Opp. 20 College All-Stars (54,162) @ Chi. 7 26 Houston (65,405) @ L. A. 13 30 New Orleans (81,070) @ N. O. 7 34 N. Y. Jets (65,386) @ Dallas 27 10 Kansas City (79,592) @ K. C. 20 16 Oakland (62,607) @ Dallas 10
• •	1973 (4-2)
7 S. F. (24,837) @ Portland 27 21 Green Bay (67,954) @ Dallas 12 17 Minn. (41,500) @ Birmingham 57 34 Chicago (33,525) @ Tulsa 21	24 Los Angeles (75,461) @ L. A. 7 26 Oakland (53,723) @ Oakland 27 24 New Orleans (61,022) @ Dallas 14 24 Houston (46,942) @ Houston 27 27 Kansas City (57,468) @ Dallas 16
1966 (5-0)	26 Miami (61,378) @ Dallas 23
24 San Francisco (28.899) @ S. F. 13 20 Los Angeles (44.217) @ L. A. 10 21 Green Bay (75.504) @ Dallas 3 20 Detroit (31,250) @ Tulsa 10 28 Minnesota (58,316) @ Dallas 24	1974 (3-3) 7 Oakland (41,049) @ Oakland 27 13 Los Angeles (46,468) @ L. A. 6 19 Houston (53,148) @ Dallas (0T) 13 7 N. Orleans (56,563) @ N. Orleans 16
1967 (2-3)	25 Kansas City (43,492) @ Dallas 16 15 Pittsburgh (43,900) @ Dallas 41
6 Los Angeles (57,595) @ L. A. 20 30 San Francisco (31,212) @ S. F. 24 3 Green Bay (78,087) @ Dallas 20 30 Houston (53,125) @ Houston 17	1975 (2-4) 7 Los Angeles (62,843) @ L. A. 35
7 Baltimore (58,492) @ Dallas 33	20 Kansas City (35,630) @ K. C. 26 13 Minnesota (45,395) @ Dallas 16 17 Houston (46,951) @ Houston 14 20 Oakland (39,562) @ Dallas 31
24 Chicago (14.578) @ Canton 30 16 San Francisco (27,530) @ S. F. 14 24 Los Angeles (64,978) @ L. A. 10 27 Green Bay (72,014) @ Dallas 31 33 Houston (52,289) @ Dallas 16	17 Pittsburgh (43,186) @ Dallas 16 1976 (3-3) 14 Oakland (52,391) @ Oakland 17 14 Los Angeles (60,158) @ L. A. 26 9 Denver (54,567) @ Dallas 13 36 Detroit (30,340) @ Memphis 16
1969 (4-2)	20 Pittsburgh (64,264) @ Dallas 10
17 Los Angeles (87,381) @ L. A. 24 20 San Francisco (33,894) @ S. F. 17 31 Green Bay (73,764) @ Dallas 13 44 Houston (55,310) @ Houston 11 25 N. Y. Jets (74,771) @ Dallas 9 7 Baltimore (58,975) @ Dallas 23	1977 (3-3) 1977 (3-3) 34 San Diego (59,504) @ Dallas 14 17 Seattle (58,789) @ Seattle (OT) 23 14 Mian (56,820) @ Dallas 20 23 Baltimore (54,835) @ Dallas 21
1970 (1-5)	14 Houston (49,///) @ Houston 23
20 San Diego (39,392) @ San Diego 10 10 Los Angeles (64,646) @ L. A. 17 34 Green Bay (72,389) @ Dallas 35	30 Pittsburgh (49,824) @ Dallas 0 1978 (3-1) 41 San Francisco (63,736) @ Dallas 24
0 Kansas City (69,055) @ Dallas 13 21 New York Jets (55,297) @ Dallas 29	21 Denver (74,619) @ Denver 14 13 Houston (62,242) @ Dallas 27 16 Pittsburgh (59,747) @ Dallas 13
1971 (6-0)	1979 (3-2)
45 Los Angeles (87,187) @ L. A. 21 36 New Orleans (73,560) @ Dallas 21 16 Cleveland (69,099) @ Dallas 15 28 Houston (49,078) @ Houston 20 27 Baltimore (22,291) @ Baltimore 14 24 Kansas City (74,035) @ Dallas 17	13 Oakland (20,648) @ Canton, O. 20 7 Denver (61,192) @ Dallas 6 17 Seattle (59,803) @ Seattle 27 16 Houston (62,803) @ Dallas 13 16 Pittsburgh (64,543) @ Dallas 14

Historical Highlights

1960

NFL FRANCHISE — Clint Murchison, Jr., and Bedford Wynne were awarded an expansion franchise in the NFL at the annual league meeting in Miami Beach, Fla. The Cowboys were to play as a "swing" team, playing every other team one time during the first season, although listed in the Western Conference standings (January 28).

COWBOYS STOCKED — A player pool was set up in a league meeting at L.A., with each of 12 NFL teams freezing 25 names on its roster and the Cowboys allowed to pick three from each team for a total of 36 veterans. Dallas, once given the list, had to select its 36 players within 24 hours

(March 13).

TRAINING STARTS — Rookies report to first Cowboys camp at Pacific U.,

in Forest Grove, Oregon (July 9).

FIRST PRE-SEASON GAME — The Cowboys, less than six months in existence, get their first test and drop a 10-16 pre-season game to San

Francisco in Seattle (August 6).

FIRST HOME GAME — In their Dallas debut, in the Salesmanship Club pre-season game, the Cowboys led the World Champion Baltimore Colts into the final minute before a 62-yard pass from Johnny Unitas to Lenny Moore gave the Colts a 14-10 victory (August 19).

FIRST VICTORY — In a pre-season game at Louisville, Ky., the Cowboys beat New York's Giants, 14-3, with Frank Clarke catching touchdown passes of 73 yards (Eddie LeBaron) and 74 yards (Don Meredith) (August 27).

FIRST LEAGUE GAME — In their first league game, Dallas fell to Pittsburgh, 35-28, with Bobby Layne leading a fourth period Steeler rally (Sept. 24, Saturday night).

STREAK SNAPPED — Dallas snaps a 10-game loss streak by tying New York, 31-31, at Yankee Stadium (Dec. 4).

1961

TRAINING STARTS — Rookies launch training at new campsite — St.

Olaf College in Northfield, Minn. (July 9).

FIRST LEAGUE WIN — Scoring ten points in the final 56 seconds, the Cowboys score their first NFL victory, 27-24, over Pittsburgh in the '61 league opener in the Cotton Bowl. Allen Green's 27-yard field goal on the game's final play won it before 23,500 (Sept. 17).

1962

TRAINING STARTS — Team begins training at new campsite — Northern Michigan College in Marquette, Mich. (July 13).

PENALTY HISTORY — For the first time in anyone's memory in an NFL game, points were awarded for a penalty. The Cowboys were detected holding in the end zone on a 99-TD pass from LeBaron to Clarke, and Pittsburgh was awarded a safety. The Steelers eventually won, 30-28 (Sept. 23).

100-YARD FIRSTS — Cowboys Amos Marsh returned a kickoff 101 yards and Mike Gaechter returned a pass interception 100 yards, both plays for fourth quarter TD's in a 41-19 win over Philadelphia in Dallas. It was the first time in NFL history that two 100-yard runs had been made in the same game, much less by the same team in the same quarter (Oct. 14).

1963

SHIFT TO KANSAS CITY — The rival Dallas Texans of the AFL announce they are moving the franchise to Kansas City (Feb. 8).

CALIFORNIA TRAINING SITE — The Cowboys open training at California Lutheran College in Thousand Oaks, Calif. (July 12).

HOWTON SETS RECORD — Bill Howton broke Don Hutson's all-time receiving mark with a 14-yard catch against Washington (there). Hutson's record was 7,991 yards and the catch gave Howton an even 8,000 yards (Sept. 29).

1964

LANDRY CONTRACT — With one year to go on his original contract, Tom Landry is signed to a ten-year extension, in effect giving him an 11-year pact, possibly the longest in major pro sports history (Feb. 5).

1965

FIRST SELLOUT — An overflow crowd of 76,251 jams the Cotton Bowl for the Cleveland game, notching the team's first home sellout. Cleveland won, 24-17 (Nov. 21).

1966

PLAYOFF BOWL — After defeating New York, 38-20, in the season finale (and winning five of their last seven games) to get into the Playoff Bowl at Miami, the Cowboys fall to Baltimore, 35-3 (Jan. 15).

MERGER — Peace comes to pro football with Cowboys GM Tex Schramm completing two months of negotiations with AFL's Lamar Hunt, merging the two leagues under the NFL banner (June 8).

SCHRAMM ELEVATED — Texas E. Schramm, Vice-President and General Manager of the Cowboys from the beginning, was named President of the club by owner Clint Murchison, Jr., who retained the title of Chairman of the Board.

NEELY CASE SOLVED — Dallas and Houston reached agreement in the Ralph Neely case. Neely remained with Dallas with Houston receiving the Cowboys Nos. 1, 2 and two fifth place picks in the 1967 draft (Nov. 17).

THE CHAMPIONSHIP — The Cowboys won their first championship, capturing the Eastern Conference title with a 10-3-1 record, but lost the NFL Championship Game to Green Bay, 34-27.

1967

TEXAS STADIUM — On Dec. 23, owner Clint Murchison, Jr., formally announced plans to build Texas Stadium in suburban Irving. The stadium, to be financed through a bond-option plan, would be ready for the 1970 season. The stadium would seat a minimum of 58,000.

SECOND CHAMPIONSHIP — Under the NFL's new format, the Cowboys easily won the Capitol Division and defeated Cleveland, Century Division winner, 52-14, in the Cotton Bowl for the Eastern conference championship. However, on Dec. 31 in Green Bay, the Cowboys lost their second bid for an NFL title, falling to the Packers, 21-17, in the 13 degree below weather.

1968

WIN CAPITOL — For the second straight year the Cowboys won the Capitol Division, but for the first time in three years the Cowboys did not win the Eastern Championship, being upset at Cleveland, 31-20, on December 21st. Dallas won the Runner-Up Bowl over Minnesota, 17-13.

1969

TEXAS STADIUM — Ground was broken for Texas Stadium in suburban Irving on January 25, and on June 29 Bert Rose was named general manager of the stadium.

ORIGINALS RETIRE — An era ended for the Cowboys in July. On July 5th at a press conference in Dallas, quarterback Don Meredith, the last of the original Cowboys, announced his retirement. Then, on July 18th, the day the veterans were to report to training camp, all-time rushing great Don Perkins officially retired.

REPEAT CAPITOL WINS — Once again the Cowboys rolled to the Capitol Division Championship with an 11-2-1 season. However, the Cowboys failed to win the Eastern Championship when on Dec. 28, the Cowboys lost to Cleveland, 38-14, in the Cotton Bowl.

1970

FIVE STRAIGHT PLAYOFFS — The Cowboys won their last five games to finish 10-4, claim the Eastern Division championship and make the playoffs for the fifth year in a row. They defeated Detroit, 5-0, in the opening round to get a shot at the National Conference championship.

FIRST NFC TITLE — The Cowboys captured the biggest prize of their 11-year history on Jan. 3 when they downed San Francisco, 17-10, for the NFC crown. A 16-13 loss to Baltimore in the Super Bowl Jan. 17 left Dallas with one major goal still unrealized.

1971

TEXAS STADIUM — The Cowboys opened a new era in their sparkling Irving, Tex., home with a 44-21 victory over the New England Patriots on October 24. Duane Thomas scored the first touchdown in the new stadium, a 56-yard run just two minutes and 16 seconds after the opening kickoff. Attendance was 65,708.

SIX STRAIGHT PLAYOFFS — The Cowboys won their last seven games to finish 11-3, claim the Eastern Division championship and make the playoffs for the sixth year in a row. They defeated Minnesota, 20-12, in the opening round.

SECOND NFC TITLE — For the second consecutive year, the Cowboys met the San Francisco 49ers in the National Conference showdown. This time Dallas won, 14-3, to qualify for its second straight Super Bowl. FIRST WORLD CHAMPIONSHIP — The Cowboys downed the Miami Dolphins, 24-3, to win Super Bowl VI in New Orleans on Jan. 16. It was the 10th victory in a row for Dallas as Roger Staubach passed for two touchdowns and was named the game's Most Valuable Player.

1972

FIRST 1,000-YARD BACK — Calvin Hill became the first Dallas player to rush for 1,000 yards when he gained 111 on Dec. 9 against the Washington Redskins in Texas Stadium. Hill wound up with 1,036 yards for the season on a record 245 carries.

SEVEN STRAIGHT PLAYOFFS — The Cowboys qualified for the NFL playoffs a record seventh consecutive year, their 10-4 record earning them the National Conference Wild Card berth. Roger Staubach passed for two touchdowns in the last 1½ minutes to give the Cowboys a 30-28 victory at San Francisco in the first round. Then, at Washington on New Year's Eve, Dallas was foiled in its bid for a third straight NFL title when the Redskins won, 26-3.

1973

100 VICTORIES — The Cowboys and Coach Tom Landry recorded their 100th victory with a 40-3 Texas Stadium win over the New Orleans Saints on Sept. 24. Landry, the only head coach the Cowboys have had, ended the season with a career mark of 108-80-6 to rank ninth on the list of the NFL's all-time winningest coaches.

EIGHT STRAIGHT PLAYOFFS — The Cowboys regained the NFC Eastern Division title with a 10-4 record and broke their own NFL record by reaching the playoffs for the eighth year in a row. Dallas defeated Western Division champion Los Angeles in the first round, 27-16, but fell to Central Division winner Minnesota in the NFC Championship Game, 27-10.

1974

FIRST TOP DRAFT CHOICE — For the first time in their history, the Cowboys had the very first choice in the NFL college draft. The No. 1 pick came to Dallas from Houston in exchange for Tody Smith and Billy Parks. The Cowboys selected Ed "Too Tall" Jones, a 6-9, 260-pound defensive end from Tennessee State.

PLAYOFFS MISSED — The Cowboys' record-breaking string of eight straight years in the NFL playoffs was broken when the club's 8-6 record failed to qualify.

1975

LILLY HONORED — "Mr. Cowboy" was honored on Bob Lilly Day at Texas Stadium at halftime of the Philadelphia game on Nov. 23. It was the first such recognition ever given to a Dallas player. Lilly never missed a game in 14 years with the Cowboys, earning All-Pro honors seven times at defensive tackle before retiring prior to the '75 season. TEN STRAIGHT WINNING SEASONS — The Cowboys' 10-4 record earned them the NFC Wild Card berth in the playoffs. The composite record

over 10 straight winning seasons was 101-37-2.

THIRD NFC TITLE — After shocking Minnesota in the first round, 17-14 on Roger Staubach's 50-yard "Hail Mary" pass to Drew Pearson, the Cowboys traveled to Los Angeles for the NFC showdown. Staubach threw four touchdown passes, three to Preston Pearson, and Dallas won, 37-7. Pittsburgh won Super Bowl X on Jan. 18 in Miami, 21-17.

1976

MEREDITH, PERKINS HONORED — Former Cowboys greats Don Meredith and Don Perkins joined Bob Lilly in the "Ring of Honor" at Texas Stadium during halftime ceremonies at the New York Giants game on Nov. 7.

ELEVEN STRAIGHT WINNING SEASONS — The Cowboys won the NFC Eastern Division title with their 11-3 record, giving them their 11th straight winning season and 10th playoff berth in that period. A 14-12 first round loss to Los Angeles — the first time Dallas had lost in the first round under the current playoff setup — ended the season.

1977

HOWLEY HONORED — Former All-Pro linebacker Chuck Howley, a Cowboy from 1961 through 1973, became the fourth member of the Ring of Honor. Howley was honored during ceremonies at halftime of the Detroit Lions game on Oct. 30.

TWELVE STRAIGHT WINNING SEASONS — Getting off to an 8-0 start, their best ever, the Cowboys rolled to a 12-2 record, the championship of the NFC East, and their 12th consecutive winning season. They opened their 11th visit to the playoffs in those 12 years with a 37-7 first-round victory over the Chicago Bears at Texas Stadium.

FOURTH NFC TITLE — Dallas crushed the Minnesota Vikings at Texas Stadium, 23-6, for National Conference crown No. 4 and the right to meet the Denver Broncos in Super Bowl XII.

SECOND WORLD CHAMPIONSHIP — The Cowboys stopped the Denver Broncos, 27-10, to win Super Bowl XII in New Orleans on January 15, 1978. In the process, Dallas tied Minnesota for most Super Bowl appearances (four) and Green Bay, Miami and Pittsburgh for most Super Bowl victories (two). Defensive linemen Harvey Martin and Randy White were named co-Most Valuable Players in the game.

1978

THIRTEEN STRAIGHT WINNING SEASONS — After a mediocre 6-4 start, the Cowboys won six straight games to finish the expanded regular season with a 12-4 record and their 10th division crown. It marked the Cowboys' 13th consecutive winning season and 12th trip to the playoffs in that span. Dallas rallied to beat Atlanta 27-20 in a divisional playoff at Texas Stadium, sending the Cowboys to their seventh NFC championship game in the past nine years.

FIFTH NFC TITLE — Dallas shut out the Rams in Los Angeles 28-0 in the National Conference title game to advance to the Super Bowl a record fifth time, including three of the last four. In the first Super Bowl rematch, Pittsburgh edged the Cowboys 35-31 for the NFL championship on Jan. 21 in Miami's Orange Bowl.

1979

TWENTIETH ANNIVERSARY — The Cowboys celebrated their 20th anniversary season at halftime of the St. Louis Cardinals game at Texas Stadium on Oct. 21. Stars from each of those 20 seasons plus Coach Tom Landry were introduced during the halftime ceremonies.

FOURTEEN STRAIGHT WINNING SEASONS — Rallying from a midseason slump, the Cowboys won their final three games to finish with an 11-5 record, their 11th division championship, including the past four NFC East titles, and 14th consecutive winning season. The Cowboys made their 13th trip to the playoffs in those 14 years, but were eliminated by Los Angeles 21-19 in a divisional playoff at Texas Stadium.

1980

STAUBACH RETIRES — At a press conference at Texas Stadium on March 31, quarterback Roger Staubach announced his retirement after 11 record-breaking years with the Cowboys. Staubach held all major Cowboys passing records and was the all-time leading NFL passer.

LILLY ENTERS HALL OF FAME — Bob Lilly, a seven-time All-Pro defensive tackle in his 14-year career with the Cowboys from 1961-74, became the first Cowboys-only player to be inducted into the Pro Football Hall of Fame. Enshrined along with Lilly on Aug. 2 at Canton, Ohio, were Herb Adderley, who played for the Cowboys from 1970-72, Jim Otto and Deacon Jones.

All-Time NFL Post-Season

SUPER BOWLS

SUPER BOWLS
1966—PACKERS 35, Chiefs 10
1967—PACKERS 33, Raiders 14
1968—JETS 16, Colts 7
1969—CHIEFS 23, Vikings 7
1970—COLTS 16, Cowboys 13
1971—COWBOYS 24, Dolphins 3
1972—DOLPHINS 14, Redskins 7
1973—DOLPHINS 24, Vikings 7
1974—STEELERS 16, Vikings 6
1975—STEELERS 16, Vikings 14
1977—COWBOYS 27, Broncos 10
1978—STEELERS 32, Vikings 14
1977—COWBOYS 27, Broncos 10
1978—STEELERS 35, Cowboys 31
1979—STEELERS 31, Rams 19

CHAMPIONSHIP PLAYOFFS

CHAMPIONSHIP PLAYOFFS
1933—BEARS 23, Giants 21
1934—GIANTS 30, Bears 13
1935—LIONS 26, Giants 7
1936—PACKERS 21, Boston Redskins 6
1937—WASH. REDSKINS 28, Bears 21
1938—GIANTS 23, Packers 17
1939—PACKERS 27, Giants 0
1940—BEARS 73, Redskins 0
1941—BEARS 37, Giants 9
1942—REDSKINS 14, Bears 6
1943—BEARS 41, Redskins 21
1944—PACKERS 14, Giants 7
1945—CLEVE. RAMS 15, Redskins 14
1947—CARDS 28, Eagles 21
1948—EAGLES 7, Cards 0
1949—EAGLES 14, L. A. Rams 0
1950—BROWNS 30, Rams 28 1950-BROWNS 30, Rams 28 1951-RAMS 24, Browns 17 1952-LIONS 17, Browns 7 1953-LIONS 17, Browns 16 1954-BROWNS 56, Lions 10 1955-BROWNS 38, Rams 14 1956-GIANTS 47, Bears 7 1957-LIONS 59, Browns 14 1958-COLTS 23, Giants 17 1959-COLTS 31. Giants 16 1960-EAGLES 17, Packers 13 1961-PACKERS 37, Giants 0 1962-PACKERS 16, Giants 7 1963-BEARS 14, Giants 10 1964-BROWNS 27, Colts 0 1965—PACKERS 23, Browns 12 1966—PACKERS 34, Cowboys 27 1967—PACKERS 21, Cowboys 17 1968-COLTS 34, Browns 0 1969-VIKINGS 27, Browns 7 1905—VIRINGS 27, Browns 7 1970—COWBOYS 17, 49ers 10 (NFC) COLTS 27, Raiders 17 (AFC) 1971—COWBOYS 14, 49ers 3 (NFC) DOLPHINS 21, Colts 0 (AFC) 1972—REDSKINS 26, Cowboys 3 (NFC) DOLPHINS 21, Steelers 17 (AFC) 1973-VIKINGS 27, Cowboys 10 (NFC) DOLPHINS 27, Raiders 10 (AFC) 1974-VIKINGS 14, Rams 10 (NFC) STEELERS 24, Raiders 13 (AFC) 1975—COWBOYS 37, Rams 7 (NFC) STEELERS 16, Raiders 10 (AFC) 1976-VIKINGS 24, Rams 13 (NFC) RAIDERS 24, Steelers 7 (AFC) 1977-COWBOYS 23, Vikings 6 (NFC) BRONCOS 20, Raiders 17 (AFC) 1978-COWBOYS 28, Rams 0 (NFC) STEELERS 34, Oliers 5 (AFC)

1979-RAMS 9, Buccaneers 0 (NFC) STEELERS 27, Oilers 13 (AFC)

DIVISIONAL PLAYOFFS

WILD CARD PLAYOFF

1978—FALCONS 14. Eagles 13 (NFC) OILERS 17, Dolphins 9 (AFC) 1979—EAGLES 27, Bears 17 (NFC) OILERS 13, Broncos 7 (AFC)

PRO BOWLS

PRO BOWLS

1951—AMERICAN 28, National 27

1952—NATIONAL 39, American 13

1953—NATIONAL 27, American 7

1954—EASTERN 20, Western 9

1955—WESTERN 26, Eastern 19

1956—EASTERN 31, Western 30

1957—WESTERN 19, Eastern 10

1958—WESTERN 28, Western 7

1959—EASTERN 28, Western 7

1960—WESTERN 38, Eastern 21

1961—WESTERN 31, Eastern 30

1963—EASTERN 30, Western 31

1963—EASTERN 30, Western 30

1963—EASTERN 31, Eastern 17

1965—WESTERN 31, Eastern 17

1965—WESTERN 34, Eastern 17

1966—EASTERN 30, Western 7

1967—EASTERN 20, Western 7

1967—EASTERN 20, Western 7

1968—WESTERN 11, Eastern 17

1969—WESTERN 10, Eastern 7

1970—WESTERN 10, Eastern 13

1971—NFC 27, AFC 6 1970—WESTERN 16, E: 1971—NFC 27, AFC 6 1972—AFC 26, NFC 13 1973—AFC 33, NFC 28 1974—AFC 15, NFC 13 1975—NFC 17, AFC 10 1976—NFC 23, AFC 20 1977—AFC 24, NFC 14 1978—NFC 14, AFC 13 1979—NFC 13, AFC 7 1980—NFC 37, AFC 2



Dallas Couboys Cheerleaders

Although the Cowboys have had sideline cheerleaders since their first season, the current phenomenon of the Cowboys Cheerleaders did

not begin its rise until five years ago.

The Cowboys saw the opportunity to develop a new form of entertainment for football fans and a decision was made to increase the size of the cheerleading squad by holding open auditions in the spring of 1976. About 250 young women came to Texas Stadium that year. The number of applicants annually now reaches nearly 2,000.

In capturing the imagination of people everywhere, the Cowboys Cheerleaders have made numerous national television appearances, including two highly rated made-for-TV movies about the squad and a two-hour "Love Boat" special. The Cheerleaders also have appeared at

many charity events and state fairs around the country.

The Cowboys Cheerleaders also are popular overseas. The squad made a well-received 10-day tour of Japan in December 1978 and last year the U.S. Department of Defense and the United Services Organization (USO) invited the Cheerleaders to entertain U.S. servicemen in Korea and West Germany. More USO tours have been planned for 1980-81 due to the success of the first two tours.

The 1980/81 Squad

Variety Clerk *Vonciel Baker Skin Company President Cheryl Balderas CRT Operator/Student Terri Bangerter Secretary/Student Annette Bilbrev Receptionist/Secretary *Doris Boettigheimer Student Deborah Lee Causey Student Anita Corder Student Carrie Currie Secretary Vicki English Flight Attendant Janet Fulkerson

Salesperson/Student

*Anita Jefferson

Student *returnees

Debbie Avcock

Jayne Ann Maxwell Student *Jeanne Monfort Flight Attendant Linda Nelson Student *Angelia Pannell Gymnastic Coach Sonia Patterson Student *Renee Pipkin Apt. Asst. Manager Gracie Reed Secretary *Teri Richardson Receptionist/Student

Kendali Keller

Pam McTague Sales Representative

Karen Marshall

Secretary

*Kim Kilway

Student

Student

*Tammy Roberts Student Angela Scarborough Accountant *Stephanie Scholz Nursing Student *Suzette Derrick Nursing Student Nancy Louise Townes Nurse Asst. Judy Trammell Receptionist Toni Lee Washington Keypunch Operator Wendi White Secretary *Donna Wichita Savings Counselor Carole L. Wilkinson Student Leslie Willard Student *Debbie White

Secretary

1980 Halftime Activities

AUGUST 9... Green Bay Packers

Exhibition by the Flippers Gymnastic Team of Garland.

AUGUST 23 . . . Houston Oilers

Tyler Junior College Apache Belles and Band from Tyler, Texas.

AUGUST 30... Pittsburgh Steelers

Homewood Patriots Band from Homewood, Ala.

SEPTEMBER 21... Tampa Bay Buccaneers

Monterey High School Band from Lubbock, Texas.

OCTOBER 5 . . . New York Giants

Choctawhatchee Senior High School Band from Fort Walton Beach, Fla.

OCTOBER 12 . . . San Francisco 49ers

Cowboys Reunion VI.

OCTOBER 26 . . . San Diego Chargers

Duncanville High School Marching Band and Girls Drill Team from Duncanville, Texas.

NOVEMBER 16...St. Louis Cardinals

Tiger Band from Grambling University, Grambling, La.

NOVEMBER 23 . . . Washington Redskins

Monahans High School Big Green Band from Monahans, Texas.

NOVEMBER 27... Seattle Seahawks

The Cowboys traditional Thanksgiving Day Show, featuring the Temple, Texas, High School Band, Pepperettes and Chorus.

DECEMBER 21... Philadelphia Eagles

Lake Highlands High School Band and Highlandettes from Richardson, Texas.

The Cowboys Band

The 32-member Dallas Cowboys Band, a brass arrangement featuring a variety of musical sounds from country and western to rock 'n roll, again will be a central entertainment ingredient during Cowboys games at Texas Stadium in 1980. Under the direction of Bill Lively, Associate Dean of the Meadows School of the Arts at Southern Methodist University, the Cowboys Band includes 31 men and one woman and is a vital part of all Texas Stadium pregame, halftime and post-game activities.

Cowboys on Radio

The Cowboys again in 1980 will have the largest radio network in the National Football League as Mutual Broadcasting System begins its second season of broadcasting Cowboys games around the U.S. With KRLD Radio of Dallas serving as the flagship station, Mutual's Dallas Cowboys Network will be carried over nearly 200 stations in 17 states. Play-by-play broadcaster Verne Lundquist will be joined by color man Brad Sham for the broadcasts. In addition, Mutual will carry all Cowboys games in Spanish on 24 stations in five states via the Dallas Cowboys Spanish Radio Network with broadcasters Armando Quintero and Mario Montez.

The Mutual Dallas Cowboys Network

ALABAMA: Athens, WZYP; Mobile, WKRG.

ARIZONA: Clifton, KCUZ; Douglas, KDAP; Globe, KPPR; Nogales, KFBR; Page, KPGE; °Phoenix, KIFN-AM; Prescott, KNOT-AM; Tucson, KNDE; Williams, KBWA.

ARKANSAS: Ashdown, KMLA; Bentonville, KJEM; Camden, KAMD; El Dorado, KAYZ; Fort Smith, KFPW; Helena, KFFA; Hot Springs, KBHS; Jonesboro, KBTM; Little Rock, KXLR; Pine Bluff, KOTN; Rogers, KAMO.

CALIFORNIA: Alamosa, KLER: °Ensenada, XEDX-AM; Madera, KHOT; Mexicali, XEWV-AM; Thousand Oaks, KGOE; °Tijuana, XEBG-AM.

COLORADO: Alamosa, KALQ; Durango, KIUP; La Junta, KBLJ.

FLORIDA: "Tampa, WSOL-AM.

HAWAII: Honolulu, KIOE.

IOWA: Des Moines, KWKY.

KANSAS: El Dorado, KOYY-AM/FM; Garden City, KBUF-AM/FM; Independence, KIND-AM/FM; Liberal, KSCB; Parsons, KLKC; Topeka, WIBU; Wichita, KFH.

LOUISIANA: Alexandria, KSYL; Donaldsonville, KSMI; Denham Springs, WLBI; Hammond, WTGI; Jena, KCKW; Jena, KJNA; Lake Charles, KAOK; Many, KWLV; Minden, KASO; Monroe, KNAN; New Orleans, WWI; Oak Grove, KWCL-AM/FM; Shreveport, KEPT; Slidell, WSDL. MISSISSIPPI: Amory, WAFM: Clinton, WHJT: Columbia, WCJW; Columbus, WACR; Gulfport, WGUF; Laurel, WLAU; McComb, WCCA; Vicksburg, WKYV; West Point, WROB.

NEW MEXICO: Alamogordo KPSA: Albuquerque, KOB-FM; Artesia, KTZA; Artesia, KSVP-AM; Aztec (Farmington), KWYK-FM; Belen, KARS; Clayton, KLMX; Espanola-Santa Fe, KDCE-AM, KBSQ-FM; Gallup, KGAK; Hobbs, KWEW; Las Cruces, KOBE; Portales, KENM; Roswell, KRSY; Santa Fe (Espanola), KBSQ; Santa Rosa, KSYX; Tucumcari, KTNM.

OKLAHOMA: Ada, KASX; Altus, KWHW; Anadarko, KRPT; Ardmore, KRRO; Chickasha, KWCO/ KXXK; Claremore, KWPR; Clinton, KCLI; Duncan, KRHD; Elk City, KADS; Guymon, KGYN; Lawton, KCCO; McAlester, KNED-AM/FM; Oklahoma City, KLTE; Pauls Valley, KGOK Tulsa,

PENNSYLVANIA: Ambridge, WMBA.

TENNESSEE: Covington, WKBL; Erwin, WXIS-FM; Humbolt, WIRJ; Jackson, WJHR; Millington. WTNN; Nashville, WSIX.

IENNESSEE: Lovington, WKBL; Erwin, WAIS-FM; Flumboli, WIRS, Jackson, WJTRK; Millington, WTNN; Nashville, WSIX.

TEXAS: Abilene, KEAN-FM; Alice, KOPY-FM; Alpine, KVLF; Amarillo, KGNC; Andrews, KACT-MYFM; Atlanta, KPYN; Austin, KVET; Ballinger, KRUN; Bay City, KIOX; Beeville, KIBL/ACM/FM; Atlanta, KPYN; Austin, KVET; Bonham, KFYN; Borger, KDRQ-FM; Borger, KBBB; Breckenridge, KSTB; Brownsville, BOR; Brownwood, KOXE; Bryan-College Station; KORA; Burnet, KHLB; Cameron, KMIL; Carthage, KGAS; Center, KLCR; Childress, KCTX; KORA; Burnet, KHLB; Cameron, KMIL; Carthage, KGAS; Center, KLCR; Childress, KCTX; Cleveland, KJCH; Coleman, KSTA-AM/FM; Corpus Christi, KSIX; Corpus Christi, KUNDAM; Cleveland, KJCH; Coleman, KSTA-AM/FM; Corpus Christi, KSIX; Corpus Christi, KUNDAM; Corsicana, KXCL; Crockett, KIVY-AM; Couldad, KESS-FM; KFST; Corpus Christi, KUNDAM; Corsicana, KXCL; Crockett, KIVY-AM; Couldad, KESS-FM; KFST; Fredericksburg, KFAN-FM; Dallas/Ft; Worth, KTXQ; Dallas-Ft; Worth, KFST; Fredericksburg, KFAN-FM; Galveston, KILE; Graham, KSWA/KWKQ; Greenville, KGVL; Halletsville, KRJH; "Harlingen Rio Grande Valley, Kilwy-FM; Hamilton, KCLW; Hendersom, KGRI; Houston, KNUZ; Jacksonville, KEBE; Jacksonville, KOOI-FM; Jasper, KTXJ-AM/FM; "Juarez-El Paso, KZZOL-AM, XEF-AM, XHMM-FM; Kermit, KERB; Kilgore, KOCA; La Grange, KVLG; Lamesa, KCOT; Lampasas, KLTD-FM; Lampasas, KCYL-AM; Longview, KFRQ; Lubbock, KLLL-FM; "Lubbock, KWGO-FM; Lufkin, KRBA; McAllen/Brownsville, KURY; McKinney, KMMK; M. Pleasant, KPXI; Marshall, KMHT-FM; Midland, KCRS; Mineola, KMOO; Monahans, KVKM; "Muleshoe, KMUL-AM, KMUL-FM; Nacogdoches, KSFA, Nacogdoches, KTBC; "Nuevo Laredo-Laredo, XEK-AM; "Odessa-Midland, KJJT-AM; Orange, KOGT; Palestine, KLIS; Pampa, KPDN; Paris, KACW; Paris, KPLT; Pecco, KIUN; Perryton, KOGT; Palestine, KLIS; Pampa, KPDN; Paris, KACW; Paris, KPLT; Pecco, KIUN; Perryton, KOGT; Palestine, KLIS; Pampa, KPDN; Paris, KACW; Paris, KPAC, Paris, KPN; Port Arthur, KOLE; San Angelo, KBIL; San Antonno, KOAI; "San Antonio, KUKA-AM; San Antonio, KUKA

UTAH: Salt Lake City, KWMS.

VIRGINIA: Warrenton, WEER-FM.

^{*}Spanish Network

Cowboys on the Road

Team and Publicist's Itinerary (Subject to Changes)

- LOS ANGELES (Saturday, Aug. 16, 7 p.m. PDT). Stay at California Lutheran College training camp, Thousand Oaks, Calif. (805/492-2411).
- WASHINGTON (Monday, Sept. 8, 9 p.m. EDT). Arrive via Braniff charter Sunday. Stay at Crystal City Marriott (703/521-5500).

 Publicist Arrives Tuesday at Crystal City Marriott.
- DENVER (Sunday, Sept. 14, 2 p.m. MST). Arrive via Braniff charter Saturday. Stay at Stouffer's Denver Inn (303/321-3333).
 Publicist Arrives Tuesday at Stouffer's Denver Inn.
- GREEN BAY (Sunday, Sept. 28, 1 p.m. CDT, at Milwaukee). Arrive via Braniff charter Saturday. Stay at Marriott Inn Brookfield (414/786-1100).
 Publicist Arrives Tuesday at Marriott Inn Brookfield.
- PHILADELPHIA (Sunday, Oct. 19, 1 p.m. EDT). Arrive via Braniff charter Saturday. Stay at Sheraton Airport Inn (215/365-4150).
 Publicist Arrives Tuesday at Sheraton Airport Inn.
- ST. LOUIS (Sunday, Nov. 2, 1 p.m. CST). Arrive via Braniff charter Saturday. Stay at Marriott Pavilion Hotel (314/421-1776). Publicist — Arrives Tuesday at Marriott Pavilion Hotel.
- NEW YORK (Sunday, Nov. 9, 1 p.m. EST). Arrive via Braniff charter Saturday. Stay at Meadowlands Hilton (201/348-6900).

 Publicist Arrives Tuesday at Meadowlands Hilton.
- OAKLAND (Sunday, Dec. 7, 1 p.m. PST). Arrive via Braniff charter Saturday. Stay at Oakland Hyatt House (415/562-6100).

 Publicist Arrives Tuesday at Oakland Hyatt House.
- LOS ANGELES (Monday, Dec. 15, 6 p.m. PST). Arrive via Braniff charter Sunday. Stay at Anaheim Hyatt House (714/772-5900).

 Publicist Arrives Tuesday at Anaheim Hyatt House.

1979 NFL Leaders

	DIISHING					
1. 2. 3. 4. 5. 6. 7. 8. 9. 10.	Player, Team— Att Earl Campbell, Houston 36 Walter Payton, Chicago 36 Ottis Anderson, St. Louis 33 Wilbert Montgomery, Philadelphia 33 Mike Pruitt, Cleveland 26 Ricky Bell, Tampa Bay 28 Chuck Muncie, New Orleans 23 Franco Harris, Pittsburgh 26 John Riggins, Washington 26 Wendell Tyler, Los Angeles 21 Tony Dorsett, Dallas 25	8 16 9 16 1 16 8 15 4 12 3 12 8 11 7 11 0 11 8 11	97 610 605 612 94 98 98 86 53 09	vg. 4.6 4.4 4.8 4.5 4.9 4.5 5.0 4.4 4.4	Long t61 t43 t76 t62 t77 49 t69 t71 t66 t63 41	TD 19 14 8 9 7 11 11 9 6
	Player Team— Att Com	n. Pct.	Yards	TD I	Int. R	ating
1. 2. 3. 4. 5. 6. 7. 8. 9.	Player, Team— Att. Com Roger Staubach, Dallas 461 267 Joe Theismann, Wash. 395 233 Dan Fouts, San Diego 530 332 Ken Stabler, Oakland 498 304 Ken Anderson, Cincinnati Jim Zorn, Seattle 505 285 Steve Grogan, N. England 423 206 Terry Bradshaw, Pitts. 472 253 Ron Jaworski, Phila. 374 190 Archie Manning, N. Orleans 420 252	61.0 55.8 56.4 48.7 54.9 50.8	3586 2797 4082 3615 2340 3661 3286 3724 2669 3169	27 20 24 26 16 20 28	11 13 24 22 10 18 20 25 12 20	92.4 84.0 82.6 82.2 80.9 77.6 77.5 76.8 75.6
10.	RECEIVING					
1. 2. 3. 4. 5. 6. 7. 8. 9. 10. 12. 23.	Player, Team— No. Joe Washington, Baltimore 8. Ahmad Rashad, Minnesota 8. Wallace Francis, Atlanta 7. Charlie Joiner, San Diego 7. Rickey Young, Minnesota 7. John Stallworth, Pittsburgh 7. Steve Largent, Seattle 6. Wes Chandler, New Orleans 6. Rick Upchurch, Denver 6. Freddie Scott, Detroit 6. Tony Hill, Dallas 6. SCORING SCORING	2 75 0 115 4 101 2 100 2 51 0 118 6 123 5 106 4 93 2 92 0 106	0 9 14 3 13 8 14 9 7 18 9 16 7 14 9 15 17 17 17 17 17 17 17 17 17 17 17 17 17 1	/g. 0.1 1.5 3.7 1.0 7.2 5.9 3.7 5.4 1.6 5.0	Long t43 t52 42 39 18 t65 t55 85 47 50 t75 t56	TD 3984489675108
		TD	PAT	FG	-	Total
1. 2. 2. 4. 5. 6. 7. 8. 9. 10.	Player, Team— John Smith, New England Earl Campbell, Houston Mark Moseley, Washington Tony Franklin, Philadelphia Matt Bahr, Pittsburgh Toni Fritsch, Houston Efren Herrera, Seattle Uwe von Schamann, Miami Rafael Septien, Dallas Walter Payton, Chicago	0 19 0 0 0 0 0 0 0 0 0 0 0 0 0 0 0 0 0 0	46 0 39 36 50 41 43 36 40	23 0 25 23 18 21 19 21 19		115 114 114 105 104 104 100 99 97 96

	PU	NTING	ì				
	Player, Team—			No.	Avg.	Long	Blk.
1.	Bob Grupp, Kansas City		٠	89	43.6	74	1
2. 3.	Dave Jennings, New York Gia Ray Guy, Oakland	ants .		104 69	42.7 42.6	72 71	0 1
4.	Danny White, Dallas			76	41.7	73	Ó
5.	Pat McInally, Cincinnati			89	41.3	61	2
6.	Johnny Evans, Cleveland Rick Partridge, New Orleans			65	41.2	59	2
7. 8.	Chuck Ramsey, New York Jet	· · · · ·		57 73	40.9 40.8	61 64	0
9.	Cliff Parsley, Houston			93	40.6	59	ŏ
10.	David Beverly, Green Bay			69	40.4	65	0
	INTER	CEPTIC	SNC				
	Player, Team—		No.	Yards	Avg.	Long	TD
1.	Mike Reinfeldt, Houston		12	205	17.1	39	0
2.	Lamar Parrish, Washington Gary Barbaro, Kansas City	· • • · ·	. 9	65	7.2	23	Ō
3. 3.	Tom Myers, New Orleans	· · · · ·	7	142 127	20.3 18.1	t70 t52	1
3.	Lester Hayes, Oakland		. 7	100	14.3	t52	2
4.	J. C. Wilson, Houston			135	22.5	66	ī
4. 4.	Rolland Lawrence, Atlanta Jeff Nixon, Buffalo			120 81	20.0	38	0
4. 4.	Joe Lavender, Washington			77	13.5 12.8	43 27	0
93.	Randy Hughes, Dallas		2	91	45.5	68	ŏ
	KICKOFF	RET	URN	s			
	Player, Team—		No.	Yards	Avg.	Long	TD
1.	Larry Brunson, Oakland		. 17	441	25.9	89	0
2.	Jimmy Edwards, Minnesota .		.44	1103	25.1	83	0
3. 4.	Ira Matthews, Oakland Roy Green, St. Louis	• • • • •	35 41	873 1005	24.9 24.5	t104	1
5.	James Owens, San Francisco	· · · · ·	41	1003	24.5	t106 t85	1 1
6.	Wally Henry, Philadelphia		28	668	23.9	53	õ
7.	John Arnold, Detroit		. 23	539	23.4	69	0
8. 9.	Artie Owens, San Diego Willard Harrell, St. Louis		22	791 497	22.6 22.6	40 53	0
10.	Tony Nathan, Miami		45	1016	22.6	43	Ö
25.	Ron Springs, Dallas		. 38	780	20.5	70	ŏ
	PUNT	RETU	RNS				
	Player, Team—	No.	FC	Yards	Avg.	Long	TD
1.	John Sciarra, Philadelphia		0	182	11.4	38	0
2.	Tony Nathan, Miami		14	306	10.9	t86	1
3. 4.	J. T. Smith, Kansas City Dino Hall, Cleveland	20 20	10 5	612 295	10.6	t88	2
5 .	Rick Upchurch, Denver		4	304	10.2 10.1	47 44	0
6.	Stanley Morgan, N. England	29	21	289	10.0	t80	ĭ
7.	Mike Fuller, San Diego	46	7	448	9.7	.27	0
8. 9.	Steve Schubert, Chicago Wally Henry, Philadelphia	25 35	10 7	238 320	9.5 9.1	t77 34	1 0
10.	Jim Smith, Pittsburgh	16	í	146	9.1		ŏ
20.	Steve Wilson, Dallas	35	12	236	6.7	13	ŏ



1979 NFL Final Standings

AFC FASTERN DIVISION

NFC FASTERN DIVISION

ENGIERRE DIVISION							
Team	W	L	T	Pct.	Pts.	0P	1
*Miami	10	6	0	.625	341	257	
New Eng.	9	7	0	.563	411	326	
N.Y. Jets	8	8	0	.500	337	383	
Buffalo	7	9	0	.438	268	279	
Baltimore	5	11	0	.313	271	351	
(CEN.	TRAL	D!	NOISIVI	i		
*Pittsbgh.	12	4	0	.750	416	262	1
†Houston	11	5	0	.688	362	331	İ
Clevelnd.	9	7	0	.563	359	352	
Cincinnati	4	12	0	.250	337	421	1
V	VES'	TERN	D	IVISION	1		
*San Diego	12	4	0	.750	411	246	
†Denver	10	6	0	.625	289	262	
Seattle	9	7	0	.563	378	372	
Oakland	9	7	0	.563	365	337	
Kans. City	7	9	0	.438	238	262	1

ENGIEUM DIAISION						
Team	W	L	T	Pct.	Pts.	0P
*Dallas	11	5	0	.688	371	313
†Phila.	11	5	0	.688	339	282
Wash.	10	6	0	.625	348	295
N.Y. Giants	6	10	0	.375	237	323
St. Louis	5	11	0	.313	307	358
0	EN	TRAL	. DI	VISION	l	
*Tampa B.	10	6	0	.625	273	237
+Chicago	10	6	0	.625	306	249
Minnesota	7	9	0	.438	259	337
Green Bay	5	11	0	.313	246	316
Detroit	2	14	0	.125	219	365
V	VES.	TERN	l D	IVISIO	N I	
*L. Angeles	9	7	0	.563	323	309
N. Orleans	8	8	0	.500	370	360
Atlanta	6	10	0	.375	300	388
San Fran.	2	14	0	.125	308	416

WILD CARD GAME
Oilers 13, Broncos 7
DIVISIONAL PLAYOFFS
Oilers 17, Chargers 14
Steelers 34, Dolphins 14
CONFERENCE CHAMPIONSHIP
Steelers 27, Oilers 13

*Division Champion +Wild Card for Playoffs

WILD CARD GAME
Eagles 27, Bears 17
DIVISIONAL PLAYOFFS
Buccaneers 24, Eagles 17
Rams 21, Cowboys 19
CONFERENCE CHAMPIONSHIP
Rams 9, Buccaneers 0

SUPER BOWL XIV Steelers 31, Rams 19 AFC-NFC PRO BOWL NFC 37, AFC 27

1980 NFL Post Season Games

SUNDAY, DECEMBER 28
AFC WILD CARD GAME
NFC WILD CARD GAME
SATURDAY, JANUARY 3
AFC DIVISIONAL PLAYOFF
SUNDAY, JANUARY 4
AFC DIVISIONAL PLAYOFF
NFC DIVISIONAL PLAYOFF
NFC DIVISIONAL PLAYOFF
NFC DIVISIONAL PLAYOFF

SUNDAY, JANUARY 11
AFC CHAMPIONSHIP GAME
NFC CHAMPIONSHIP GAME
SUNDAY, JANUARY 25
SUPER BOWL XV
AT NEW ORLEANS, LA.
SUNDAY, FEBRUARY 6
AFC-NFC PRO BOWL
AT HONOLULU, HAWAII

SUNDAY, NOV. 2 (9th Weekend)	SUNDAY, NOV. 30
Atlanta at Ruffalo 1:00	Buffalo at Baltimore 2:00
Atlanta at Buffalo	Buffalo at Baltimore
Dellas et St. Louis 1:00	Claveland at Houston 3:00
Dallas at St. Louis 1:00 Green Bay at Pittsburgh 1:00 Houston at Denver 2:00 Miami at Oakland 1:00	Miami at Pittsburgh1:00
Green bay at Pittsburgh	Minnesota at New Orleans1:00
Houston at Denver	Now England at San Francisco 1:00
Miami at Oakland	New England at San Francisco1:00 New York Jets at Los Angeles1:00
Minnesota at Washington 4:00	Philadelphia at Can Diago 1:00
New Orleans at Los Angeles 1:00	Philadelphia at San Diego 1:00 St. Louis at New York Giants 1:00
New York Giants at Tampa Bay .1:00	Tampa P vs Groop R at Milw 1:00
New York Jets at New England .4:00	Tampa B. vs. Green B. at Milw1:00 Washington at Atlanta1:00
Philadelphia at Seattle	Washington at Atlanta
San Diego at Cincinnati	MONDAY, DEC. 1
New Orleans at Los Angeles . 1:00 New York Giants at Tampa Bay 1:00 New York Jets at New England .4:00 Philadelphia at Seattle . 1:00 San Diego at Cincinnati . 1:00 San Francisco at Detroit . 1:00	Denver at Oakland6:00
MONDAY, NOV. 3	
Chicago at Cleveland9:00	THURSDAY, DEC. 4 (14th Weekend)
CUNDAY NOV O (10th Weekend)	Pittsburgh at Houston7:30
SUNDAY, NOV. 9 (10th Weekend)	
Atlanta at St. Louis1:00	SUNDAY, DEC. 7
Buffalo at New York Jets 4:00 Cincinnati at Oakland	Atlanta at Philadelphia1:00
Cincinnati at Oakland1:00	Baltimore at Cincinnati1:00
Cleveland at Baltimore2:00	Dallas at Oakland1:00
Dallas at New York Giants 1:00	Denver at Kansas City3:00
Denver at San Diego1:00	Detroit at St. Louis1:00
Denver at San Diego . 1:00 Detroit at Minnesota . 1:00	Green Bay at Chicago1:00
Kansas City at Seattle 1:00 Miami at Los Angeles 1:00	Los Angeles at Buffalo 1:00
Miami at Los Angeles1:00	Minnesota at Tampa Bay1:00
Philadelphia at New Orleans3:00	Atlanta at Philadelphia 1:00
Pittsburgh at Tampa Bay 1:00	New York Giants at Seattle 1:00
S. Francisco vs. G. Bay at Milw. 1:00	New York Jets at Cleveland1:00
Philadelphia at New Orleans 3:00 Pittsburgh at Tampa Bay 1:00 S. Francisco vs. G. Bay at Milw. 1:00 Washington at Chicago 12:00	San Diego at Washington 1:00
MONDAY, NOV. 10	8
New England at Houston 8:00	MONDAY, DEC. 8
	New England at Miami9:00
SUNDAY, NOV. 16 (11th Weekend) Baltimore at Detroit 1:00 Buffalo at Cincinnati 1:00 Cleveland at Pittsburgh 1:00 Green Bay at New York Giants 1:00 Houston at Chicago 3:00 Kansas City at San Diego 1:00 Los Angeles at New England 1:00 New Orleans at Atlanta 1:00 New York Jets at Denver 2:00 Philadelphia at Washington 1:00 St. Louis at Dallas 1:00 San Francisco at Miami 4:00 Tampa Bay at Minnesota 1:00	SATURDAY, DEC. 13 (15th Weekend)
Baltimore at Detroit	New York Giants at Washington 12:30
Buffalo at Cincinnati	New York Giants at Washington 12:30
Cleveland at Pittsburgh1:00	Seattle at San Diego1:00
Green Bay at New York Glants .1:00	SUNDAY, DEC. 14
Houston at Chicago	Buffalo at New England 1:00
Kansas City at San Diego1:00	Cincinnati at Chicago 1:00
New Orleans at Atlanta 1:00	Cleveland at Minnesota 1:00
New York late at Danyer 2:00	Buffalo at New England 1:00 Cincinnati at Chicago 1:00 Cleveland at Minnesota 1:00 Houston at Green Bay 12:00 Kansas City at Pittsburgh 1:00 Miami at Baltimore 4:00 New Orleans at New York Jets 1:00 Oakland at Denver 2:00 St. Louis at Philadelphia 1:00
Philadelphia at Washington 1:00	Kansas City at Pittsburgh1:00
St Louis at Dallas 1:00	Miami at Baltimore4:00
San Francisco at Miami 4:00	New Orleans at New York Jets .1:00
Tampa Pay at Minnesota 1:00	Oakland at Denver2:00
Tampa Bay at Milliesota	St. Louis at Philadelphia1:00
montant, not, 17	San Francisco at Atlanta1:00
Oakland at Seattle6:00	St. Louis at Philadelphia 1:00 San Francisco at Atlanta 1:00 Tampa Bay at Detroit 4:00
THURSDAY, NOV. 20 (12th Weekend)	
San Diego at Miami8:30	MONDAY, DEC. 15
SUNDAY, NOV. 23	Dallas at Los Angeles6:00
SUNDAY, NOV. 23	SATURDAY, DEC. 20 (16th Weekend)
Baltimore at New England 1:00	
Chicago at Atlanta1:00	Chicago at Tampa Bay
Cincinnati at Cleveland 1:00 Detroit at Tampa Bay 1:00 Green Bay at Minnesota 1:00	
Detroit at Tampa Bay1:00	SUNDAY, DEC. 21
Green Bay at Winnesota1:00	Atlanta at Los Angeles1:00
Mouston at New York Jets 1:00	Buffalo at San Francisco 1:00
NV Ciente et Can Francisco 1:00	Cleveland at Cincinnati1:00
Oakland at Philadelphia	Denver at Seattle1:00
Pittsburgh at Ruffalo: 1:00	Green Bay at Detroit1:00
Green Bay at Minnesota 1:00 Houston at New York Jets 1:00 Kansas City at St. Louis 1:00 N.Y. Giants at San Francisco 1:00 Oakland at Philadelphia 1:00 Pittsburgh at Buffalo 1:00 Seattle at Denver 2:00 Washington at Dallas 3:00	Kansas City at Baltimore 2:00
Washington at Dallas 2:00	Minnesota at Houston12:00
MONDAY NOV 04	New England at New Orleans12:00
MUNDAY, NOV. 24	Oakland at New York Giants 1:00
Los Angeles at New Orleans8:00	Philadelphia at Dallas3:00
THURSDAY, NOV. 27 (13th Weekend)	Buffalo at San Francisco 1:00
Chicago at Detroit12:30	MONDAY, DEC. 22
Seattle at Dallas3:00	Pittsburgh at San Diego6:00



1980 NATIONAL FOOTBALL LEAGUE SCHEDULE

(All times local)

SUNDAY, SEPT. 7 (1st Weekend)	SUNDAY, OCT. 5 (5th Weekend)
Atlanta at Minnosota 12:00	Baltimore at Miami 1:00 Buffalo at San Diego 1:00 Cincinnati at Green Bay 1:00 Denver at Cleveland 1:00 Detroit at Atlanta 1:00 Kansas City at Oakland 1:00 New England at New York Jets 1:00 New York Giants at Dallas 3:00 Pittsburgh at Minnesota 12:00 San Francisco at Los Angeles 1:00
Baltimore at New York Jets 4:00 Chicago at Green Bay 12:00 Cleveland at New England 1:00 Person at Bhiladelphia 4:00	Buffalo at San Diego
Chicago at Green Bay12:00	Cincinnati at Green Bay
Cleveland at New England1:00	Denver at Cleveland
	Kansas City at Oakland 1:00
Detroit at Los Angeles 1:00 Houston at Pittsburgh 1:00	New England at New York lets 1:00
Miami at Ruffalo 1:00	New York Giants at Dallas 3:00
Miami at Buffalo 1:00 New York Giants at St. Louis 12:00	Pittsburgh at Minnesota 12:00
	St. Louis at New Orleans12:00
San Diego at Seattle 1:00	San Francisco at Los Angeles 1:00
San Francisco at New Orleans .12:00 Tampa Bay at Cincinnati1:00	Seattle at Houston
	San Francisco at Los Angeles 1:00 Seattle at Houston 12:00 Washington at Philadelphia 1:00
MONDAY, SEPT. 8	MONDAY, OCT. 6
Dallas at Washington9:00	Tampa Bay at Chicago8:00
THURSDAY, SEPT. 11 (2nd Weekend)	CHAIRAN COT 10 ION IN I
Los Angeles at Tampa Bay 9:00	Baltimore at Buffalo 1.00 Chicago at Minnesota 1.00 Cincinnati at Pittsburgh 1.00 Cleveland at Seattle 1.00 Green Bay at Tampa Bay 1.00 Houston at Kansas City 1.00 Los Angeles at St. Louis 1.00 Miami at New England 1.00 New Orleans at Detroit 4.00 New York Jets at Atlanta 4.00 Philadelphia at New York Giants 1.00 San Diego at Oakland 1.00
SUNDAY, SEPT. 14	Chicago at Minnesota 1:00
Atlanta at New England 1:00	Cincinnati at Pittsburgh1:00
Cincinnati at Miami4:00	Cleveland at Seattle1:00
Dallas at Denver	Green Bay at Tampa Bay1:00
Dallas at Denver	Houston at Kansas City 3:00
New Orleans at Chicago1:00	Miami at New England
New York Jets at Buffalo	New Orleans at Detroit 4:00
Oakland at San Diego 1:00	New York Jets at Atlanta 4:00
Philadelphia at Minnesota12:00	Philadelphia at New York Giants 1:00
Pittsburgh at Baltimore 2:00 St. Louis at San Francisco 1:00	San Diego at Oakland1:00
Seattle at Kansas City	San Diego at Oakland
Seattle at Kansas City 1:00 Washington at New York Giants . 4:00	MONDAY, OCT. 13
MONDAY, SEPT. 15	Washington at Denver7:00
Houston at Cleveland9:00	
SUNDAY, SEPT. 21 (3rd Weekend)	SUNDAY, OCT. 19 (7th Weekend)
Baltimore at Houston1:00	Atlanta at New Orleans
Buffalo at New Orleans 1:00	Dallas at Philadelphia1:00
Green Bay at Los Angeles1:00	Detroit at Chicago 1:00
	Green Bay at Cleveland1:00
Miami at Atlanta1:00	Detroit at Chicago 1:00 Green Bay at Cleveland 1:00 Kansas City at Denver 12:00
Minnesota at Chicago12:00	Los Angeles at San Francisco . 1:00 Minnesota at Cincinnati 1:00
New England at Seattle 1:00	Minnesota at Cincinnati1:00
Miami at Atlanta 1:00 Minnesota at Chicago 12:00 New England at Seattle 1:00 Pittsburgh at Cincinnati 1:00	New England at Baltimore2:00
St. Louis at Detroit 1:00 San Diego at Denver 2:00 San Francisco at New York Jets 1:00 Tampa Bay at Dallas 3:00	New York Giants at San Diego1:00
San Diego at Deliver	St. Louis at Washington 1:00 Seattle at New York Jets 1:00
Tampa Ray at Dallas3:00	Tampa Bay at Houston3:00
Tampa Bay at Dallas 3:00 Washington at Oakland 1:00	
MONDAY, SEPT. 22	MONDAY, OCT. 20
New York Giants at Philadelphia 9:00	Oakland at Pittsburgh9:00
SUNDAY, SEPT. 28 (4th Weekend)	SUNDAY, OCT. 26 (8th Weekend)
Atlanta at San Francisco1:00	Chicago at Philadelphia4:00
Chicago at Pitteburgh 1:00	Cincinnati at Houston
Cleveland at Tampa Bay1:00	Denver at New York Giants1:00
Dallas vs. Green Bay at Milw 1:00	Detroit at Kansas City1:00
Houston at Cincinnati1:00	Los Angeles at Atlanta1:00
Cleveland at Tampa Bay	Minnesota at Green Bay
Minnesota at Detroit	New Orleans at Washington 1:00
New Orleans at Miami	Pittsburgh at Cleveland1:00
New York Jets at Baltimore 4:00	St. Louis at Baltimore2:00
Philadelphia at St. Louis 1:00	San Diego at Dallas 8:00
San Diego at Kansas City3:00	Seattle at Oakland
Oakland at Buffalo 1:00 Philadelphia at St. Louis 1:00 San Diego at Kansas City 3:00 Seattle at Washington 4:00	Tampa Bay at San Francisco1:00
MONDAY, SEPT. 29	MONDAY, OCT. 27
Denver at New England9:00	Miami at New York Jets9:00

(Continued on inside Back Cover)